

Cucumber Report

25 Jun 2024, 22:12:58

Start : Jun 25, 10:10:15.760 pm

End : Jun 25, 10:12:56.875 pm

Duration : 2 m 41.115 s

Features

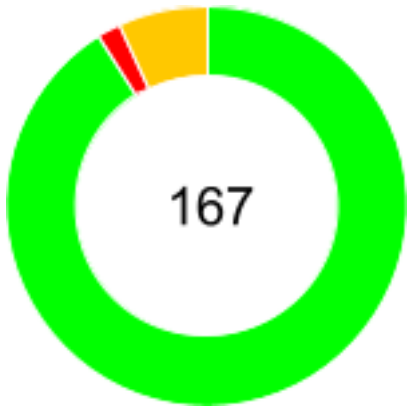
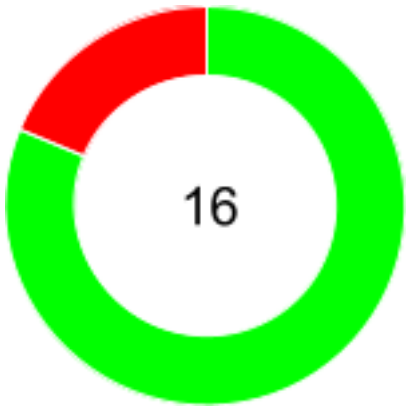
Scenarios

Steps

PASSED - 2
FAILED - 2
SKIPPED - 0

PASSED - 13
FAILED - 3
SKIPPED - 0

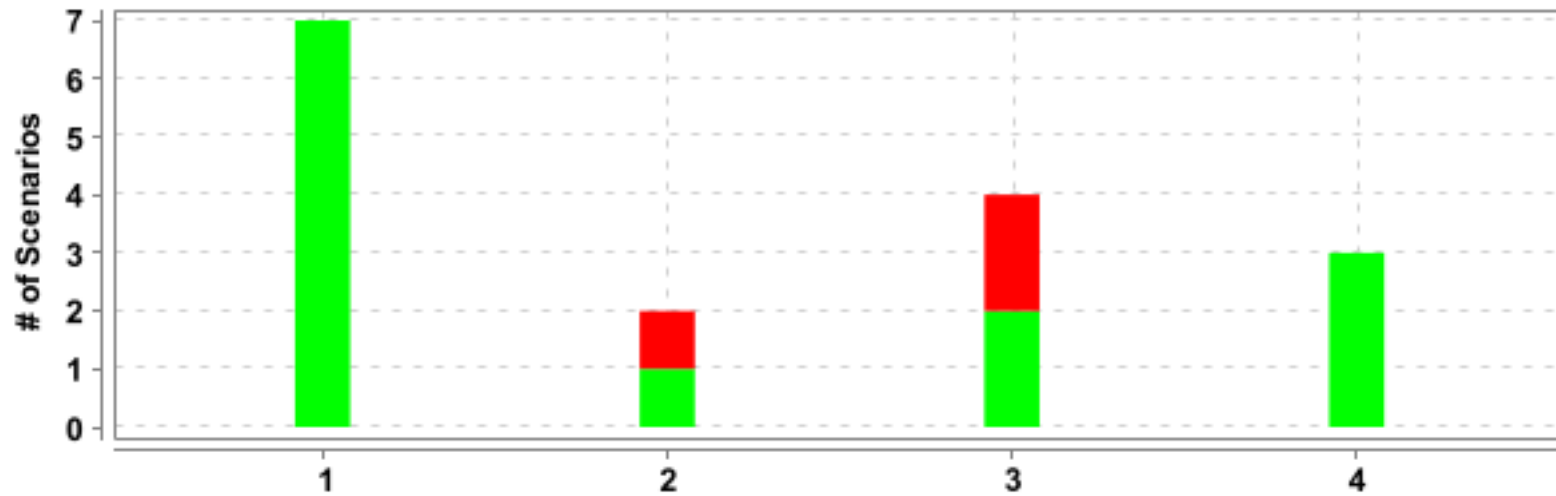
PASSED - 152
FAILED - 3
SKIPPED - 12



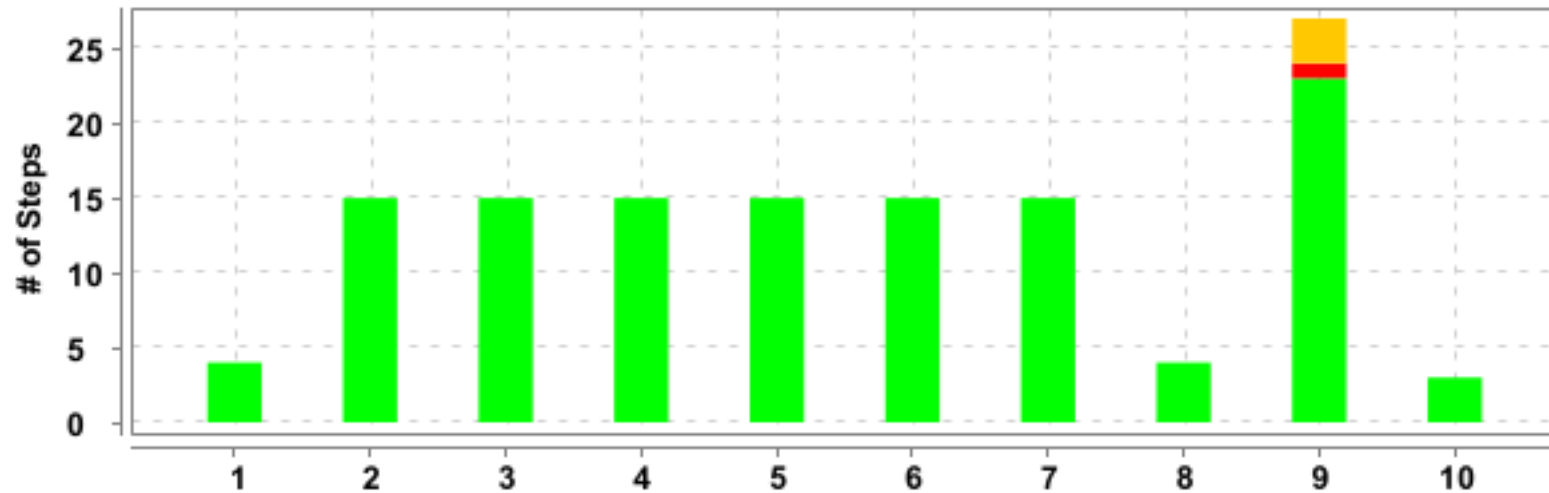
Feature		Scenario				Step			
Name	Duration	T	P	F	S	T	P	F	S
<u>Desktop page</u>	1 m 15.348 s	7	7	0	0	94	94	0	0
<u>Laptops and Notebooks</u>	26.101 s	2	1	1	0	31	27	1	3
<u>My Account Test</u>	41.124 s	4	2	2	0	33	22	2	9
<u>topmenu</u>	18.491 s	3	3	0	0	9	9	0	0

#	Feature Name	Scenario Name
1	<u>Laptops and Notebooks</u>	<u>User should place order successfully</u>
2	<u>My Account Test</u>	<u>User should register account successfully</u>
3		<u>User should login and logout successfully</u>

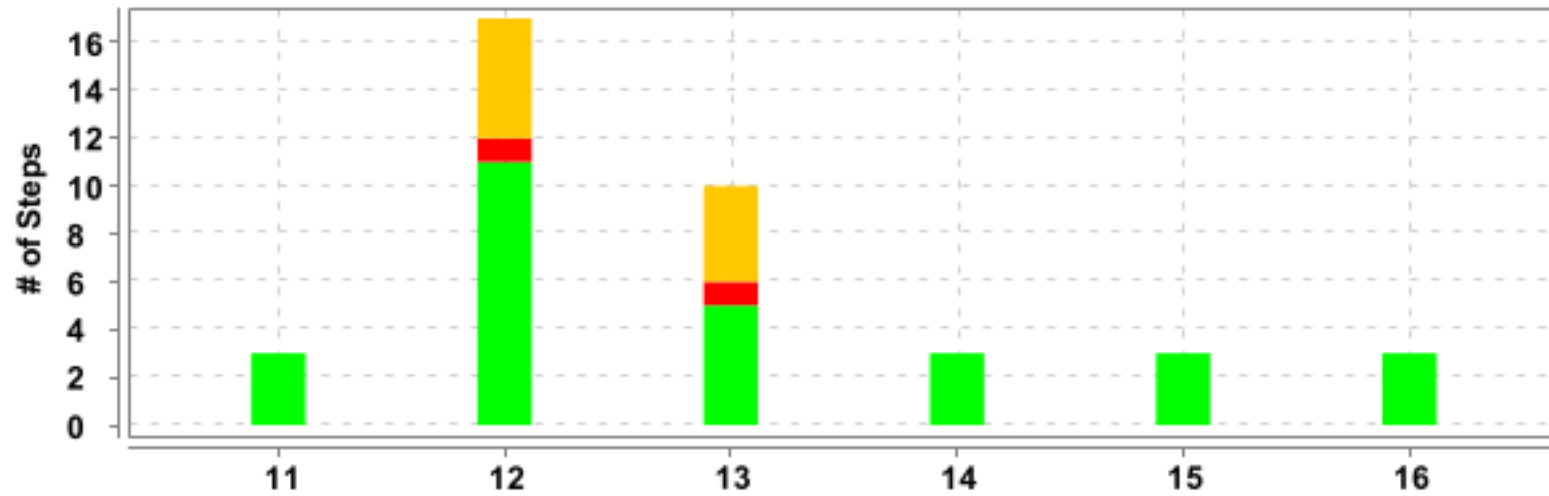
TAG	Scenario				Feature			
Name	T	P	F	S	T	P	F	S
@smoke	13	12	1	0	4	2	2	0
@regression	16	13	3	0	4	2	2	0
@sanity	4	4	0	0	4	2	2	0



#	Feature Name	T	P	F	S	Duration
1	<u>Desktop page</u>	7	7	0	0	1 m 15.348 s
2	<u>Laptops and Notebooks</u>	2	1	1	0	26.101 s
3	<u>My Account Test</u>	4	2	2	0	41.124 s
4	<u>topmenu</u>	3	3	0	0	18.491 s


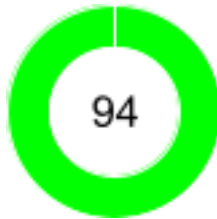


#	Feature Name	Scenario Name	T	P	F	S	Duration
1	<u>Desktop page</u>	<u>User should arrange product in alphabetical order successfully</u>	4	4	0	0	8.174 s
2		<u>User should be able to add product to cart successfully</u>	15	15	0	0	11.109 s
3		<u>User should be able to add product to cart successfully</u>	15	15	0	0	11.000 s
4		<u>User should be able to add product to cart successfully</u>	15	15	0	0	10.541 s
5		<u>User should be able to add product to cart successfully</u>	15	15	0	0	11.473 s
6		<u>User should be able to add product to cart successfully</u>	15	15	0	0	10.436 s
7		<u>User should be able to add product to cart successfully</u>	15	15	0	0	12.560 s
8	<u>Laptops and Notebooks</u>	<u>User should arrange product in price high to low order successfully</u>	4	4	0	0	7.242 s
9		<u>User should place order successfully</u>	27	23	1	3	18.854 s
10	<u>My Account Test</u>	<u>User should navigate to register page successfully</u>	3	3	0	0	4.714 s

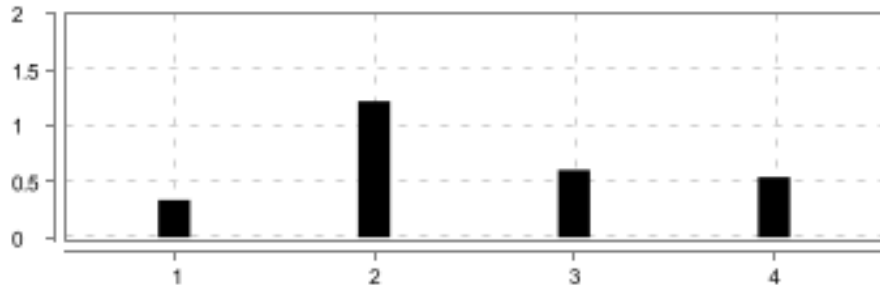



#	Feature Name	Scenario Name	T	P	F	S	Duration
11	<u>My Account Test</u>	<u>User should navigate to login page successfully</u>	3	3	0	0	5.249 s
12		<u>User should register account successfully</u>	17	11	1	5	14.471 s
13		<u>User should login and logout successfully</u>	10	5	1	4	16.677 s
14	<u>topmenu</u>	<u>User should navigate to desktop page successfully</u>	3	3	0	0	6.390 s
15		<u>User should navigate to laptop and notebook page successfully</u>	3	3	0	0	5.835 s
16		<u>User should navigate to component page successfully</u>	3	3	0	0	6.261 s

Desktop page

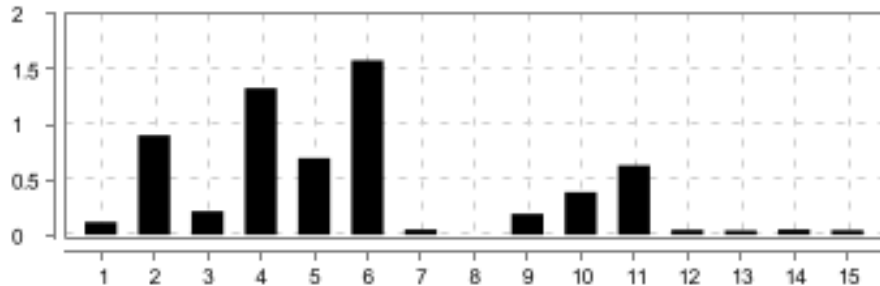
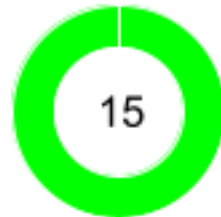
PASSED	<i>DURATION - 1 m 15.348 s</i>	Scenarios Total - 7 Pass - 7 Fail - 0 Skip - 0		Steps Total - 94 Pass - 94 Fail - 0 Skip - 0	
/ 10:10:15.760 pm // 10:11:31.108 pm /					

User should arrange product in alphabetical order successfully

<div>PASSED</div> <div>DURATION - 8.174 s</div>		Steps	
/ 10:10:15.765 pm // 10:10:23.939 pm /		Total - 4	
Desktop page		Pass - 4	
@smoke @regression @sanity		Fail - 0	
		Skip - 0	

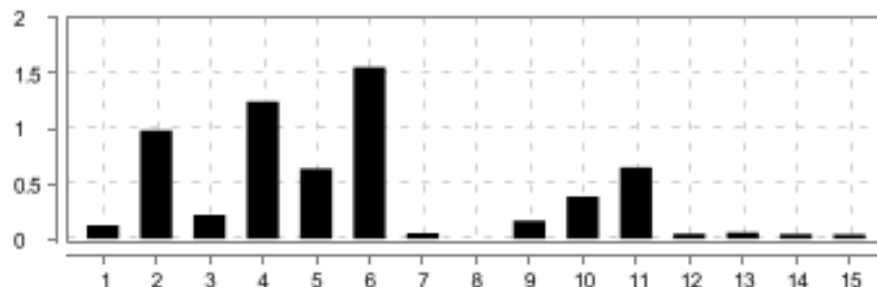
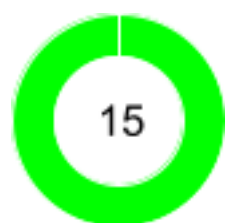
#	Step / Hook Details	Status	Duration
1	When I mouse hover and click on desktop tab	PASSED	0.333 s
2	And I select menu "Show AllDesktops"	PASSED	1.220 s
3	And I select product sort by "Name (Z - A)"	PASSED	0.605 s
4	Then I should see product arrange in alphabetical order successfully	PASSED	0.540 s

User should be able to add product to cart successfully

<div>PASSED</div>	<div>DURATION - 11.109 s</div>	<div></div>	<div>Steps</div> <div>Total - 15</div> <div>Pass - 15</div> <div>Fail - 0</div> <div>Skip - 0</div>	<div></div>
<div>/ 10:10:23.957 pm // 10:10:35.066 pm /</div>				
<div>Desktop page</div>				
<div>@smoke @regression</div>				

#	Step / Hook Details	Status	Duration
1	When I mouse hover and click on currency dropdown	PASSED	0.117 s
2	And I mouse hover and click on £ Pound Sterling	PASSED	0.903 s
3	And I mouse hover and click on desktop tab	PASSED	0.214 s
4	And I select menu "Show AllDesktops"	PASSED	1.330 s
5	And I select product sort by "Name (Z - A)"	PASSED	0.695 s
6	And I select product "HTC Touch HD"	PASSED	1.581 s
7	And I should see product text "HTC Touch HD"	PASSED	0.049 s
8	And I select qty 1	PASSED	0.000 s
9	And I click on add to cart button	PASSED	0.190 s
10	And I should see the message Success: You have added "HTC Touch HD" to your shopping cart!	PASSED	0.386 s
11	And I click on shopping cart link into success message	PASSED	0.630 s
12	And I should see the shopping text	PASSED	0.045 s
13	And I should see the product name "HTC Touch HD"	PASSED	0.039 s
14	And I should see the model "Product 1"	PASSED	0.048 s
15	Then I should see the total "£74.73"	PASSED	0.041 s

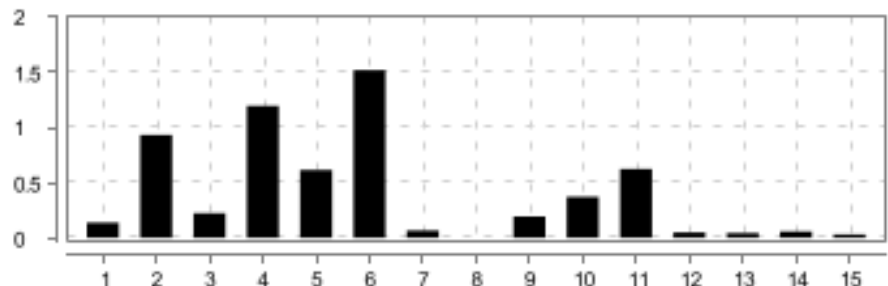
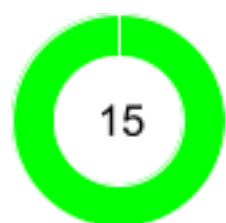
User should be able to add product to cart successfully

PASSED		DURATION - 11.000 s	
/ 10:10:35.075 pm // 10:10:46.075 pm /			
Desktop page			
@smoke @regression			
		<div>Steps</div> <div>Total - 15</div> <div>Pass - 15</div> <div>Fail - 0</div> <div>Skip - 0</div>	
			

#	Step / Hook Details	Status	Duration
1	When I mouse hover and click on currency dropdown	PASSED	0.123 s
2	And I mouse hover and click on £ Pound Sterling	PASSED	0.983 s
3	And I mouse hover and click on desktop tab	PASSED	0.216 s
4	And I select menu "Show AllDesktops"	PASSED	1.244 s
5	And I select product sort by "Name (Z - A)"	PASSED	0.636 s
6	And I select product "iPhone"	PASSED	1.556 s
7	And I should see product text "iPhone"	PASSED	0.051 s

#	Step / Hook Details	Status	Duration
8	And I select qty 1	PASSED	0.000 s
9	And I click on add to cart button	PASSED	0.164 s
10	And I should see the message Success: You have added "iPhone" to your shopping cart!	PASSED	0.384 s
11	And I click on shopping cart link into success message	PASSED	0.646 s
12	And I should see the shopping text	PASSED	0.044 s
13	And I should see the product name "iPhone"	PASSED	0.057 s
14	And I should see the model "product 11"	PASSED	0.043 s
15	Then I should see the total "£75.46"	PASSED	0.040 s

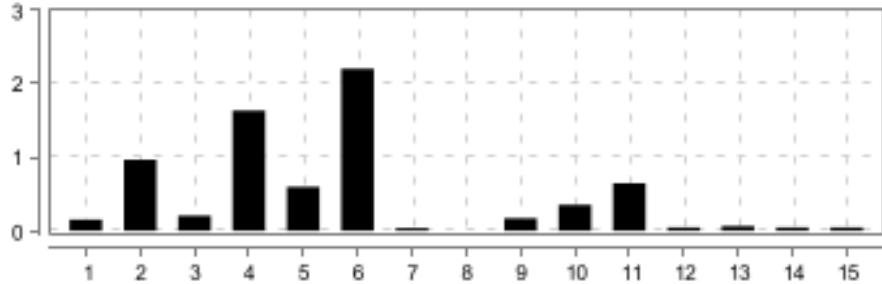
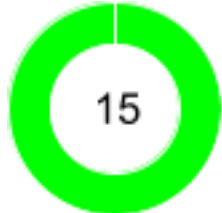
User should be able to add product to cart successfully

PASSED	DURATION - 10.541 s		Steps Total - 15 Pass - 15 Fail - 0 Skip - 0	
/ 10:10:46.085 pm // 10:10:56.626 pm /				
Desktop page				
@smoke @regression				

#	Step / Hook Details	Status	Duration
1	When I mouse hover and click on currency dropdown	PASSED	0.136 s
2	And I mouse hover and click on £ Pound Sterling	PASSED	0.933 s
3	And I mouse hover and click on desktop tab	PASSED	0.222 s
4	And I select menu "Show AllDesktops"	PASSED	1.195 s
5	And I select product sort by "Name (Z - A)"	PASSED	0.614 s
6	And I select product "iPod Classic"	PASSED	1.519 s
7	And I should see product text "iPod Classic"	PASSED	0.067 s
8	And I select qty 1	PASSED	0.000 s
9	And I click on add to cart button	PASSED	0.192 s
10	And I should see the message Success: You have added "iPod Classic" to your shopping cart!	PASSED	0.370 s
11	And I click on shopping cart link into success message	PASSED	0.623 s
12	And I should see the shopping text	PASSED	0.047 s
13	And I should see the product name "iPod Classic"	PASSED	0.041 s
14	And I should see the model "product 20"	PASSED	0.056 s

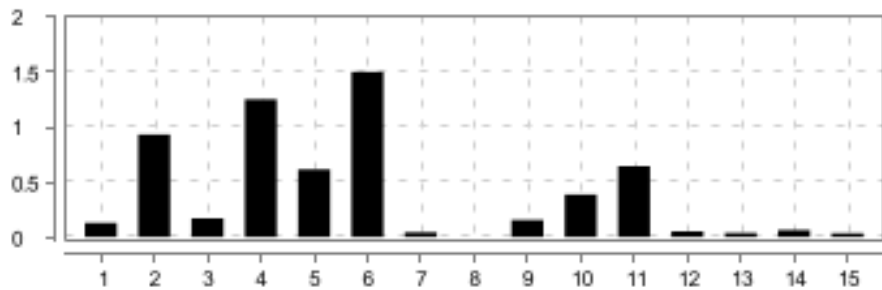
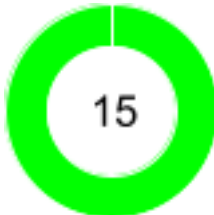
#	Step / Hook Details	Status	Duration
15	Then I should see the total "£74.73"	PASSED	0.030 s

User should be able to add product to cart successfully

PASSED	DURATION - 11.473 s		Steps Total - 15 Pass - 15 Fail - 0 Skip - 0	
/ 10:10:56.626 pm // 10:11:08.099 pm /				
Desktop page				
@smoke @regression				

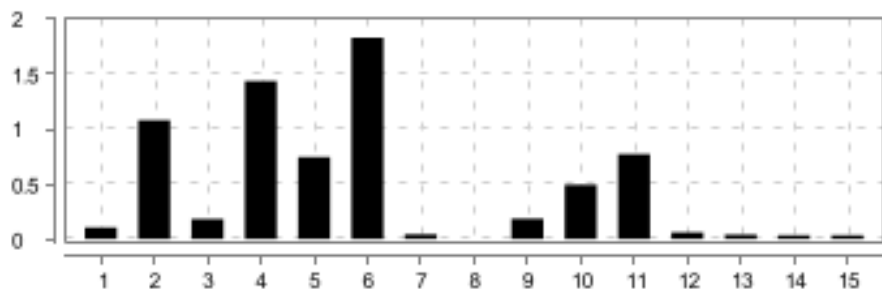
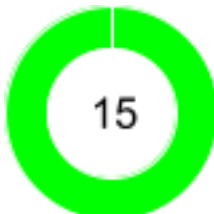
#	Step / Hook Details	Status	Duration
1	When I mouse hover and click on currency dropdown	PASSED	0.152 s
2	And I mouse hover and click on £ Pound Sterling	PASSED	0.965 s
3	And I mouse hover and click on desktop tab	PASSED	0.204 s
4	And I select menu "Show AllDesktops"	PASSED	1.635 s
5	And I select product sort by "Name (Z - A)"	PASSED	0.596 s
6	And I select product "MacBook"	PASSED	2.201 s
7	And I should see product text "MacBook"	PASSED	0.038 s
8	And I select qty 1	PASSED	0.002 s
9	And I click on add to cart button	PASSED	0.168 s
10	And I should see the message Success: You have added "MacBook" to your shopping cart!	PASSED	0.350 s
11	And I click on shopping cart link into success message	PASSED	0.645 s
12	And I should see the shopping text	PASSED	0.046 s
13	And I should see the product name "MacBook"	PASSED	0.065 s
14	And I should see the model "Product 16"	PASSED	0.044 s
15	Then I should see the total "£368.73"	PASSED	0.046 s

User should be able to add product to cart successfully

<div>PASSED</div>	<div>DURATION - 10.436 s</div>	<div></div>	<div>Steps</div> <div>Total - 15</div> <div>Pass - 15</div> <div>Fail - 0</div> <div>Skip - 0</div>	<div></div>
<div>/ 10:11:08.105 pm // 10:11:18.541 pm /</div>				
<div>Desktop page</div>				
<div>@smoke @regression</div>				


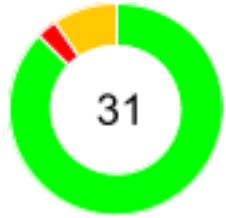
#	Step / Hook Details	Status	Duration
1	When I mouse hover and click on currency dropdown	PASSED	0.128 s
2	And I mouse hover and click on £ Pound Sterling	PASSED	0.931 s
3	And I mouse hover and click on desktop tab	PASSED	0.170 s
4	And I select menu "Show AllDesktops"	PASSED	1.253 s
5	And I select product sort by "Name (Z - A)"	PASSED	0.613 s
6	And I select product "MacBook Air"	PASSED	1.500 s
7	And I should see product text "MacBook Air"	PASSED	0.042 s
8	And I select qty 1	PASSED	0.000 s
9	And I click on add to cart button	PASSED	0.154 s
10	And I should see the message Success: You have added "MacBook Air" to your shopping cart!	PASSED	0.387 s
11	And I click on shopping cart link into success message	PASSED	0.645 s
12	And I should see the shopping text	PASSED	0.051 s
13	And I should see the product name "MacBook Air"	PASSED	0.037 s
14	And I should see the model "Product 17"	PASSED	0.063 s
15	Then I should see the total "£736.23"	PASSED	0.034 s

User should be able to add product to cart successfully

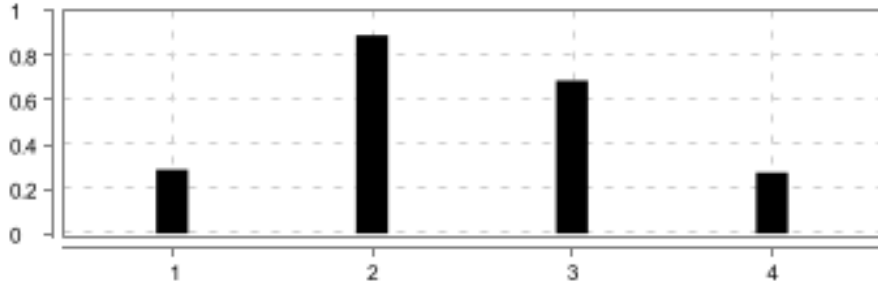

<div>PASSED</div>	<div>DURATION - 12.560 s</div>		<div>Steps</div> <div>Total - 15</div> <div>Pass - 15</div> <div>Fail - 0</div> <div>Skip - 0</div>	
/ 10:11:18.548 pm // 10:11:31.108 pm /				
Desktop page				
@smoke @regression				

#	Step / Hook Details	Status	Duration
1	When I mouse hover and click on currency dropdown	PASSED	0.105 s
2	And I mouse hover and click on £ Pound Sterling	PASSED	1.080 s
3	And I mouse hover and click on desktop tab	PASSED	0.181 s
4	And I select menu "Show AllDesktops"	PASSED	1.435 s
5	And I select product sort by "Name (Z - A)"	PASSED	0.744 s
6	And I select product "Sony VAIO"	PASSED	1.831 s
7	And I should see product text "Sony VAIO"	PASSED	0.043 s
8	And I select qty 1	PASSED	0.000 s
9	And I click on add to cart button	PASSED	0.184 s
10	And I should see the message Success: You have added "Sony VAIO" to your shopping cart!	PASSED	0.493 s
11	And I click on shopping cart link into success message	PASSED	0.772 s
12	And I should see the shopping text	PASSED	0.061 s
13	And I should see the product name "Sony VAIO"	PASSED	0.040 s
14	And I should see the model "Product 19"	PASSED	0.032 s
15	Then I should see the total "£736.23"	PASSED	0.033 s

Laptops and Notebooks

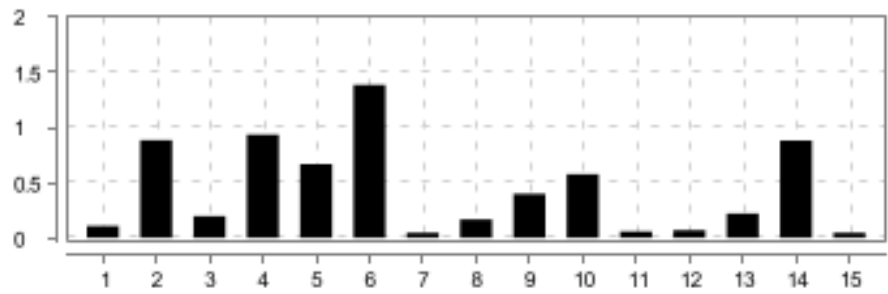
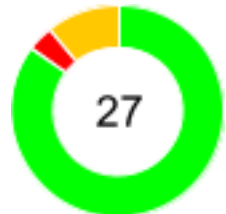
FAILED	DURATION - 26.101 s	Scenarios		Steps	
/ 10:11:31.108 pm // 10:11:57.209 pm /		Total - 2		Total - 31	
		Pass - 1		Pass - 27	
		Fail - 1		Fail - 1	
		Skip - 0		Skip - 3	

User should arrange product in price high to low order successfully

PASSED	DURATION - 7.242 s		Steps	
/ 10:11:31.108 pm // 10:11:38.350 pm /			Total - 4	
Laptops and Notebooks			Pass - 4	
@smoke @regression @sanity			Fail - 0	
			Skip - 0	

#	Step / Hook Details	Status	Duration
1	When I mouse hover and click on laptop and notebook tab	PASSED	0.288 s
2	And I select menu "Show AllLaptops & Notebooks"	PASSED	0.892 s
3	And I select product sort by "Price (High > Low)"	PASSED	0.688 s
4	Then I should see product arrange in price high to low order successfully	PASSED	0.274 s

User should place order successfully


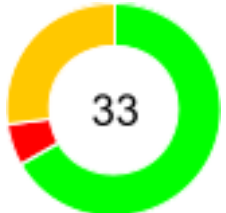
FAILED		DURATION - 18.854 s			<div>Steps</div> <div>Total - 27</div> <div>Pass - 23</div> <div>Fail - 1</div> <div>Skip - 3</div>	
/ 10:11:38.355 pm // 10:11:57.209 pm /						
Laptops and Notebooks						
@smoke @regression						

#	Step / Hook Details	Status	Duration
1	When I mouse hover and click on currency dropdown	PASSED	0.106 s
2	And I mouse hover and click on £ Pound Sterling	PASSED	0.885 s
3	When I mouse hover and click on laptop and notebook tab	PASSED	0.196 s
4	And I select menu "Show AllLaptops & Notebooks"	PASSED	0.934 s
5	And I select product sort by "Price (High > Low)"	PASSED	0.669 s
6	And I select product "HP LP3065" from laptop and notebook page	PASSED	1.386 s
7	And I should navigate to "HP LP3065" product	PASSED	0.045 s
8	And I click on add to cart button	PASSED	0.165 s
9	And I should see the message Success: You have added "HP LP3065" to your shopping cart!	PASSED	0.398 s
10	And I click on shopping cart link into message	PASSED	0.576 s
11	And I should see the shopping text message	PASSED	0.058 s
12	And I should see the product name "HP LP3065"	PASSED	0.070 s
13	And I change quantity "2" for product	PASSED	0.220 s
14	And I click on update quantity	PASSED	0.881 s
15	And I should see cart modified message	PASSED	0.045 s
16	And I should see the total "£149.45"	PASSED	0.030 s
17	And I click on checkout button	PASSED	0.523 s
18	And I should navigate to checkout page	PASSED	0.056 s

#	Step / Hook Details	Status	Duration
19	And I should see new customer text	PASSED	0.304 s
20	And I click on guest checkout button	PASSED	0.106 s
21	And I click on continue button of guest checkout page	PASSED	0.099 s
22	And I filled all mandatory field of checkout page	PASSED	1.885 s
23	And I click on continue after fill all detail on checkout page	PASSED	0.078 s
24	And I add comments to text area about product order	FAILED	4.705 s
	<p>org.openqa.selenium.NoSuchElementException: Unable to find element with locator By.xpath: //textarea[@name='comment'] For documentation on this error, please visit: https://www.selenium.dev/documentation/webdriver/troubleshooting/errors#no-such-element-exception Build info: version: '4.21.0', revision: '79ed462ef4' System info: os.name: 'Windows 11', os.arch: 'amd64', os.version: '10.0', java.version: '17.0.8' Driver info: driver.version: RemoteWebDriver</p> <p>at org.openqa.selenium.remote.ElementLocation\$ElementFinder\$2.findElement(ElementLocation.java:168)</p> <p>at org.openqa.selenium.remote.ElementLocation.findElement(ElementLocation.java:59)</p> <p>at org.openqa.selenium.remote.RemoteWebDriver.findElement(RemoteWebDriver.java:355)</p> <p>at org.openqa.selenium.remote.RemoteWebDriver.findElement(RemoteWebDriver.java:349)</p> <p>at org.openqa.selenium.support.pagefactory.DefaultElementLocator.findElement(DefaultElementLocator.java:68)</p> <p>at org.openqa.selenium.support.pagefactory.internal.LocatingElementHandler.invoke(LocatingElementHandler.java:38)</p> <p>at jdk.proxy2/jdk.proxy2.\$Proxy29.sendKeys(Unknown Source)</p> <p>at demo.com.tutorialsninja.utility.Utility.sendTextToElement(Utility.java:72)</p> <p>at demo.com.tutorialsninja.pages.CheckOutPage.addCommentsToTextArea(CheckOutPage.java:152)</p> <p>at demo.com.tutorialsninja.steps.LaptopAndNoteBookSteps.iAddCommentsToTextAreaAboutProductOrder(LaptopAndNoteBookSteps.java:108)</p> <p>at ?.I add comments to text area about product order(file:///C:/Users/vrund/Vrunda%20Prime/Cucumber%20Project/Cucumber%20Homework/tutorialsninja-demo/src/test/resources/features/laptopsandnotebookstest.feature:39)</p> <p>* Not displayable characters are replaced by '?'. </p>		
25	And I click on continue of checkout	SKIPPED	0.000 s
26	And I click checkbox of terms and condition	SKIPPED	0.006 s
27	Then I should see warning message regarding Payment method	SKIPPED	0.000 s
	<p>AFTER - demo.com.tutorialsninja.steps.Hooks.tearDown(io.cucumber.java.Scenario)</p> <p>org.openqa.selenium.NoSuchWindowException: no such window: target window already closed from unknown error: web view not found (Session info: chrome=126.0.6478.115) Build info: version: '4.21.0', revision: '79ed462ef4' System info: os.name: 'Windows 11', os.arch: 'amd64', os.version: '10.0', java.version: '17.0.8' Driver info: org.openqa.selenium.chrome.ChromeDriver Command: [59953709cad4a1f1b949e9f3d7613b0e, screenshot {}] Capabilities {acceptInsecureCerts: false, browserName: chrome, browserVersion: 126.0.6478.115, chrome: {chromedriverVersion: 126.0.6478.126 (d36ace6122e..., userDataDir: C:\Users\vrund\AppData\Loca...}, fedcm:accounts: true, goog:chromeOptions: {debuggerAddress: localhost:58044}, networkConnectionEnabled: false, pageLoadStrategy: normal, platformName: windows, proxy: Proxy(), se:cdp: ws://localhost:58044/devtoo..., se:cdpVersion: 126.0.6478.115, setWindowRect: true, strictFileInteractability: false, timeouts: {implicit: 0, pageLoad: 300000, script: 30000}, unhandledPromptBehavior: dismiss and notify, webauthn:extension:credBlob: true, webauthn:extension:largeBlob: true, webauthn:extension:minPinLength: true, webauthn:extension:prf: true, webauthn:virtualAuthenticators: true} Session ID: 59953709cad4a1f1b949e9f3d7613b0e</p> <p>at java.base/jdk.internal.reflect.NativeConstructorAccessorImpl.newInstance0(Native Method)</p>	FAILED	0.044 s

#	Step / Hook Details	Status	Duration
	at java.base/jdk.internal.reflect.NativeConstructorAccessorImpl.newInstance(NativeConstructorAccessorImpl.java:77) at java.base/jdk.internal.reflect.DelegatingConstructorAccessorImpl.newInstance(DelegatingConstructorAccessorImpl.java:45) at java.base/java.lang.reflect.Constructor.newInstanceWithCaller(Constructor.java:499) at java.base/java.lang.reflect.Constructor.newInstance(Constructor.java:480) at org.openqa.selenium.remote.ErrorCodec.decode(ErrorCodec.java:167) at org.openqa.selenium.remote.codec.w3c.W3CHttpResponseCodec.decode(W3CHttpResponseCodec.java:138) at org.openqa.selenium.remote.codec.w3c.W3CHttpResponseCodec.decode(W3CHttpResponseCodec.java:50) at org.openqa.selenium.remote.HttpCommandExecutor.execute(HttpCommandExecutor.java:190) at org.openqa.selenium.remote.service.DriverCommandExecutor.invokeExecute(DriverCommandExecutor.java:216) at org.openqa.selenium.remote.service.DriverCommandExecutor.execute(DriverCommandExecutor.java:174) at org.openqa.selenium.remote.RemoteWebDriver.execute(RemoteWebDriver.java:518) at org.openqa.selenium.remote.RemoteWebDriver.execute(RemoteWebDriver.java:591) at org.openqa.selenium.remote.RemoteWebDriver.execute(RemoteWebDriver.java:595) at org.openqa.selenium.remote.RemoteWebDriver.getScreenshotAs(RemoteWebDriver.java:321) at demo.com.tutorialsninja.utility.Utility.getScreenShot(Utility.java:351) at demo.com.tutorialsninja.steps.Hooks.tearDown(Hooks.java:23)		

My Account Test

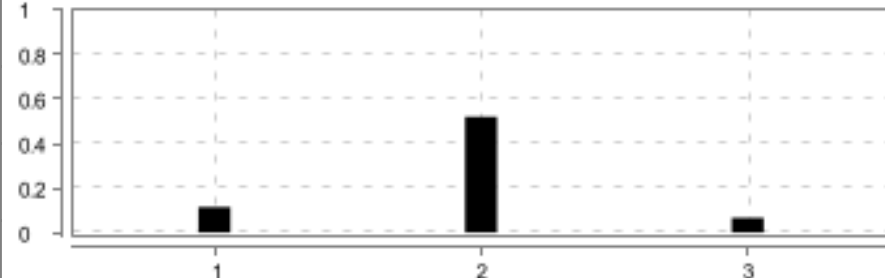

FAILED	DURATION - 41.124 s	Scenarios		Steps	
/ 10:11:57.250 pm // 10:12:38.374 pm /		Total - 4	4	Total - 33	33
		Pass - 2		Pass - 22	
		Fail - 2		Fail - 2	
		Skip - 0		Skip - 9	

User should navigate to register page successfully

<div><div>PASSED</div><div>DURATION - 4.714 s</div></div>	<div><div><div></div><div>1</div></div><div><div></div><div>2</div></div><div><div></div><div>3</div></div></div>	<div><div>Steps</div><div>Total - 3</div><div>Pass - 3</div><div>Fail - 0</div><div>Skip - 0</div></div>	<div><div><div></div><div>3</div></div></div>
<div>/ 10:11:57.250 pm // 10:12:01.964 pm /</div>			
<div>My Account Test</div>			
<div>@smoke @regression @sanity</div>			

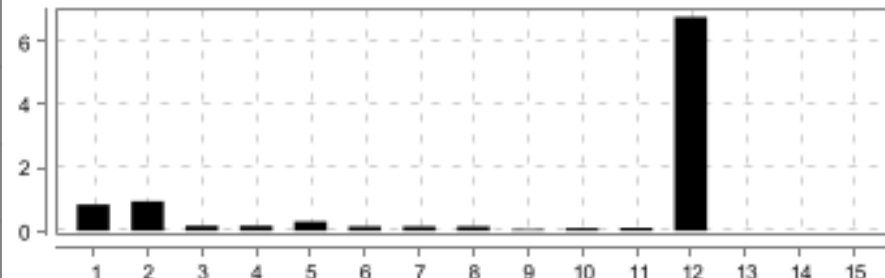
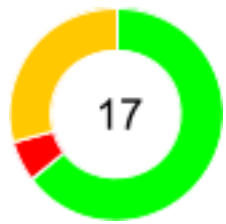
#	Step / Hook Details	Status	Duration
1	When I click on my account link	PASSED	0.092 s
2	And I call the method selectMyAccountOptions method and pass the parameter "Register"	PASSED	0.687 s
3	Then I should see text register account	PASSED	0.032 s

User should navigate to login page successfully

PASSED	DURATION - 5.249 s		Steps Total - 3 Pass - 3 Fail - 0 Skip - 0	
/ 10:12:01.964 pm // 10:12:07.213 pm /				
My Account Test				
@smoke @regression				

#	Step / Hook Details	Status	Duration
1	When I click on my account link	PASSED	0.115 s
2	And I call the method selectMyAccountOptions method and pass the parameter "Login"	PASSED	0.520 s
3	Then I should see text returning customer	PASSED	0.066 s

User should register account successfully

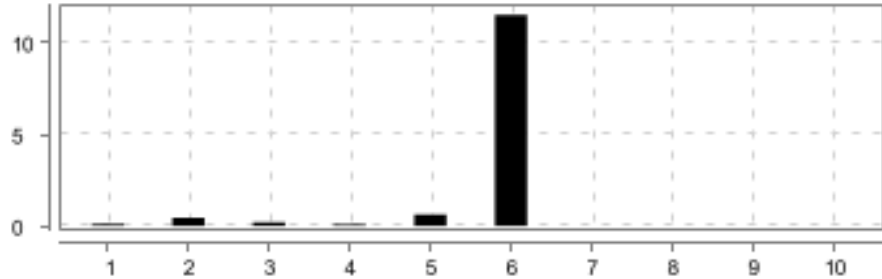

FAILED	DURATION - 14.471 s		Steps Total - 17 Pass - 11 Fail - 1 Skip - 5	
/ 10:12:07.216 pm // 10:12:21.687 pm /				
My Account Test				
@regression				

#	Step / Hook Details	Status	Duration
1	When I click on my account link	PASSED	0.836 s
2	And I call the method selectMyAccountOptions method and pass the parameter "Register"	PASSED	0.940 s
3	And I enter First Name "Test FN"	PASSED	0.158 s
4	And I enter Last Name "Test LN"	PASSED	0.161 s

#	Step / Hook Details	Status	Duration
5	And I enter Email "tesfnln075@gmail.com"	PASSED	0.288 s
6	And I enter Telephone "07324234675"	PASSED	0.135 s
7	And I enter Password "test@123"	PASSED	0.135 s
8	And I enter Confirm Password "test@123"	PASSED	0.141 s
9	And I select Subscribe Yes radio button	PASSED	0.042 s
10	And I click on Privacy Policy check box	PASSED	0.081 s
11	And I click on Continue button for registration	PASSED	0.098 s
12	And I should see the message Your Account Has Been Created!	FAILED	6.777 s
	<p>org.openqa.selenium.NoSuchWindowException: no such window: target window already closed from unknown error: web view not found (Session info: chrome=126.0.6478.115) Build info: version: '4.21.0', revision: '79ed462ef4' System info: os.name: 'Windows 11', os.arch: 'amd64', os.version: '10.0', java.version: '17.0.8' Driver info: org.openqa.selenium.chrome.ChromeDriver Command: [f1a917c7133eea9a8c24f9bd12242acc, findElement {value=//h1[text()='Your Account Has Been Created!'], using=xpath}] Capabilities {acceptInsecureCerts: false, browserName: chrome, browserVersion: 126.0.6478.115, chrome: {chromedriverVersion: 126.0.6478.126 (d36ace6122e..., userDataDir: C:\Users\lvrund\AppData\Loca..., fedcm:accounts: true, goog:chromeOptions: {debuggerAddress: localhost:58111}, networkConnectionEnabled: false, pageLoadStrategy: normal, platformName: windows, proxy: Proxy(), se:cdp: ws://localhost:58111/devtoo..., se:cdpVersion: 126.0.6478.115, setWindowRect: true, strictFileInteractability: false, timeouts: {implicit: 0, pageLoad: 300000, script: 30000}, unhandledPromptBehavior: dismiss and notify, webauthn:extension:credBlob: true, webauthn:extension:largeBlob: true, webauthn:extension:minPinLength: true, webauthn:extension:prf: true, webauthn:virtualAuthenticators: true} Session ID: f1a917c7133eea9a8c24f9bd12242acc</p> <p>at java.base/jdk.internal.reflect.NativeConstructorAccessorImpl.newInstance0(Native Method) at java.base/jdk.internal.reflect.NativeConstructorAccessorImpl.newInstance(NativeConstructorAccessorImpl.java:77) at java.base/jdk.internal.reflect.DelegatingConstructorAccessorImpl.newInstance(DelegatingConstructorAccessorImpl.java:45) at java.base/java.lang.reflect.Constructor.newInstanceWithCaller(Constructor.java:499) at java.base/java.lang.reflect.Constructor.newInstance(Constructor.java:480) at org.openqa.selenium.remote.ErrorCodec.decode(ErrorCodec.java:167) at org.openqa.selenium.remote.codec.w3c.W3CHttpResponseCodec.decode(W3CHttpResponseCodec.java:138) at org.openqa.selenium.remote.codec.w3c.W3CHttpResponseCodec.decode(W3CHttpResponseCodec.java:50) at org.openqa.selenium.remote.HttpCommandExecutor.execute(HttpCommandExecutor.java:190) at org.openqa.selenium.remote.service.DriverCommandExecutor.invokeExecute(DriverCommandExecutor.java:216) at org.openqa.selenium.remote.service.DriverCommandExecutor.execute(DriverCommandExecutor.java:174) at org.openqa.selenium.remote.RemoteWebDriver.execute(RemoteWebDriver.java:518) at org.openqa.selenium.remote.ElementLocation\$ElementFinder\$2.findElement(ElementLocation.java:165) at org.openqa.selenium.remote.ElementLocation.findElement(ElementLocation.java:59) at org.openqa.selenium.remote.RemoteWebDriver.findElement(RemoteWebDriver.java:355) at org.openqa.selenium.remote.RemoteWebDriver.findElement(RemoteWebDriver.java:349) at org.openqa.selenium.support.pagefactory.DefaultElementLocator.findElement(DefaultElementLocator.java:68) at org.openqa.selenium.support.pagefactory.internal.LocatingElementHandler.invoke(LocatingElementHandler.java:38) at jdk.proxy2/jdk.proxy2.\$Proxy29.getText(Unknown Source) at demo.com.tutorialsninja.utility.Utility.getTextFromElement(Utility.java:61) at demo.com.tutorialsninja.pages.RegisterPage.getAccountCreatedMessage(RegisterPage.java:113)</p>		

#	Step / Hook Details	Status	Duration
	at demo.com.tutorialsninja.steps.MyAccountSteps.iShouldSeeTheMessageYourAccountHasBeenCreated(MyAccountSteps.java:82) at ?.I should see the message Your Account Has Been Created!(file:///C:/Users/vrund/Vrunda%20Prime/Cucumber%20Project/Cucumber%20Homework/tutorialsninja-demo/src/test/resources/features/myaccounttest.feature:33) * Not displayable characters are replaced by '?'.		
13	And I click on Continue button	SKIPPED	0.000 s
14	And I click on my account link	SKIPPED	0.000 s
15	And I call the method selectMyAccountOptions method and pass the parameter "Logout"	SKIPPED	0.000 s
16	And I should see the text Account Logout	SKIPPED	0.000 s
17	Then I click on Continue button	SKIPPED	0.000 s
	AFTER - demo.com.tutorialsninja.steps.Hooks.tearDown(io.cucumber.java.Scenario) org.openqa.selenium.NoSuchWindowException: no such window: target window already closed from unknown error: web view not found (Session info: chrome=126.0.6478.115) Build info: version: '4.21.0', revision: '79ed462ef4' System info: os.name: 'Windows 11', os.arch: 'amd64', os.version: '10.0', java.version: '17.0.8' Driver info: org.openqa.selenium.chrome.ChromeDriver Command: [f1a917c7133eea9a8c24f9bd12242acc, screenshot {}] Capabilities {acceptInsecureCerts: false, browserName: chrome, browserVersion: 126.0.6478.115, chrome: {chromedriverVersion: 126.0.6478.126 (d36ace6122e..., userDataDir: C:\Users\vrund\AppData\Loca...}, fedcm:accounts: true, goog:chromeOptions: {debuggerAddress: localhost:58111}, networkConnectionEnabled: false, pageLoadStrategy: normal, platformName: windows, proxy: Proxy(), se:cdp: ws://localhost:58111/devtoo..., se:cdpVersion: 126.0.6478.115, setWindowRect: true, strictFileInteractability: false, timeouts: {implicit: 0, pageLoad: 300000, script: 30000}, unhandledPromptBehavior: dismiss and notify, webauthn:extension:credBlob: true, webauthn:extension:largeBlob: true, webauthn:extension:minPinLength: true, webauthn:extension:prf: true, webauthn:virtualAuthenticators: true} Session ID: f1a917c7133eea9a8c24f9bd12242acc at java.base/jdk.internal.reflect.NativeConstructorAccessorImpl.newInstance0(Native Method) at java.base/jdk.internal.reflect.NativeConstructorAccessorImpl.newInstance(NativeConstructorAccessorImpl.java:77) at java.base/jdk.internal.reflect.DelegatingConstructorAccessorImpl.newInstance(DelegatingConstructorAccessorImpl.java:45) at java.base/java.lang.reflect.Constructor.newInstanceWithCaller(Constructor.java:499) at java.base/java.lang.reflect.Constructor.newInstance(Constructor.java:480) at org.openqa.selenium.remote.ErrorCodec.decode(ErrorCodec.java:167) at org.openqa.selenium.remote.codec.w3c.W3CHttpResponseCodec.decode(W3CHttpResponseCodec.java:138) at org.openqa.selenium.remote.codec.w3c.W3CHttpResponseCodec.decode(W3CHttpResponseCodec.java:50) at org.openqa.selenium.remote.HttpCommandExecutor.execute(HttpCommandExecutor.java:190) at org.openqa.selenium.remote.service.DriverCommandExecutor.invokeExecute(DriverCommandExecutor.java:216) at org.openqa.selenium.remote.service.DriverCommandExecutor.execute(DriverCommandExecutor.java:174) at org.openqa.selenium.remote.RemoteWebDriver.execute(RemoteWebDriver.java:518) at org.openqa.selenium.remote.RemoteWebDriver.execute(RemoteWebDriver.java:591) at org.openqa.selenium.remote.RemoteWebDriver.execute(RemoteWebDriver.java:595) at org.openqa.selenium.remote.RemoteWebDriver.getScreenshotAs(RemoteWebDriver.java:321) at demo.com.tutorialsninja.utility.Utility.getScreenShot(Utility.java:351) at demo.com.tutorialsninja.steps.Hooks.tearDown(Hooks.java:23)	FAILED	0.005 s

User should login and logout successfully



<div>FAILED</div> <div>DURATION - 16.677 s</div>		<div></div>	<div>Steps</div> <div>Total - 10</div> <div>Pass - 5</div> <div>Fail - 1</div> <div>Skip - 4</div>	<div></div>
/ 10:12:21.697 pm // 10:12:38.374 pm /				
My Account Test				
@regression				

#	Step / Hook Details	Status	Duration
1	When I click on my account link	PASSED	0.112 s
2	And I call the method selectMyAccountOptions method and pass the parameter "Login"	PASSED	0.444 s
3	And I enter Email "tesfIn075@gmail.com" on login page	PASSED	0.192 s
4	And I enter password "test@123" on login page	PASSED	0.099 s
5	And I click on login button	PASSED	0.633 s
6	And I should see My Account text org.openqa.selenium.NoSuchWindowException: no such window: target window already closed from unknown error: web view not found (Session info: chrome=126.0.6478.115) Build info: version: '4.21.0', revision: '79ed462ef4' System info: os.name: 'Windows 11', os.arch: 'amd64', os.version: '10.0', java.version: '17.0.8' Driver info: org.openqa.selenium.chrome.ChromeDriver Command: [86ac045ca7e1a0988927d20e2aa6beec, findElement {value=//h2[text()='My Account'], using=xpath}] Capabilities {acceptInsecureCerts: false, browserName: chrome, browserVersion: 126.0.6478.115, chrome: {chromedriverVersion: 126.0.6478.126 (d36ace6122e..., userDataDir: C:\Users\vrund\AppData\Loca...}, fedcm:accounts: true, goog:chromeOptions: {debuggerAddress: localhost:58137}, networkConnectionEnabled: false, pageLoadStrategy: normal, platformName: windows, proxy: Proxy(), se:cdp: ws://localhost:58137/devtoo..., se:cdpVersion: 126.0.6478.115, setWindowRect: true, strictFileInteractability: false, timeouts: {implicit: 0, pageLoad: 300000, script: 30000}, unhandledPromptBehavior: dismiss and notify, webauthn:extension:credBlob: true, webauthn:extension:largeBlob: true, webauthn:extension:minPinLength: true, webauthn:extension:prf: true, webauthn:virtualAuthenticators: true} Session ID: 86ac045ca7e1a0988927d20e2aa6beec at java.base/jdk.internal.reflect.NativeConstructorAccessorImpl.newInstance0(Native Method) at java.base/jdk.internal.reflect.NativeConstructorAccessorImpl.newInstance(NativeConstructorAccessorImpl.java:77) at java.base/jdk.internal.reflect.DelegatingConstructorAccessorImpl.newInstance(DelegatingConstructorAccessorImpl.java:45) at java.base/java.lang.reflect.Constructor.newInstanceWithCaller(Constructor.java:499) at java.base/java.lang.reflect.Constructor.newInstance(Constructor.java:480) at org.openqa.selenium.remote.ErrorCodec.decode(ErrorCodec.java:167) at org.openqa.selenium.remote.codec.w3c.W3CHttpResponseCodec.decode(W3CHttpResponseCodec.java:138) at org.openqa.selenium.remote.codec.w3c.W3CHttpResponseCodec.decode(W3CHttpResponseCodec.java:50) at org.openqa.selenium.remote.HttpCommandExecutor.execute(HttpCommandExecutor.java:190) at org.openqa.selenium.remote.service.DriverCommandExecutor.invokeExecute(DriverCommandExecutor.java:216) at org.openqa.selenium.remote.service.DriverCommandExecutor.execute(DriverCommandExecutor.java:174) at org.openqa.selenium.remote.RemoteWebDriver.execute(RemoteWebDriver.java:518) at org.openqa.selenium.remote.ElementLocation\$ElementFinder\$2.findElement(ElementLocation.java:165)	FAILED	11.513 s

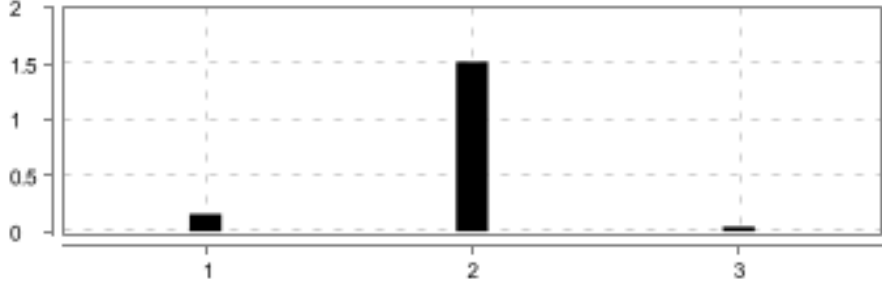

#	Step / Hook Details	Status	Duration
	at org.openqa.selenium.remote.ElementLocation.findElement(ElementLocation.java:59) at org.openqa.selenium.remote.RemoteWebDriver.findElement(RemoteWebDriver.java:355) at org.openqa.selenium.remote.RemoteWebDriver.findElement(RemoteWebDriver.java:349) at org.openqa.selenium.support.pagefactory.DefaultElementLocator.findElement(DefaultElementLocator.java:68) at org.openqa.selenium.support.pagefactory.internal.LocatingElementHandler.invoke(LocatingElementHandler.java:38) at jdk.proxy2/jdk.proxy2.\$Proxy29.getText(Unknown Source) at demo.com.tutorialsninja.utility.Utility.getTextFromElement(Utility.java:61) at demo.com.tutorialsninja.pages.LoginPage.getMyAccountText(LoginPage.java:56) at demo.com.tutorialsninja.steps.MyAccountSteps.iShouldSeeMyAccountText(MyAccountSteps.java:113) at ?.I should see My Account text(file:///C:/Users/vrund/Vrunda%20Prime/Cucumber%20Project/Cucumber%20Homework/tutorialsninja-demo/src/test/resources/features/myaccountstest.feature:47) * Not displayable characters are replaced by '?'.		
7	And I click on my account link	SKIPPED	0.001 s
8	And I call the method selectMyAccountOptions method and pass the parameter "Logout"	SKIPPED	0.000 s
9	And I should see the text Account Logout	SKIPPED	0.000 s
10	Then I click on Continue button	SKIPPED	0.000 s
	AFTER - demo.com.tutorialsninja.steps.Hooks.tearDown(io.cucumber.java.Scenario) org.openqa.selenium.NoSuchWindowException: no such window: target window already closed from unknown error: web view not found (Session info: chrome=126.0.6478.115) Build info: version: '4.21.0', revision: '79ed462ef4' System info: os.name: 'Windows 11', os.arch: 'amd64', os.version: '10.0', java.version: '17.0.8' Driver info: org.openqa.selenium.chrome.ChromeDriver Command: [86ac045ca7e1a0988927d20e2aa6beec, screenshot {}] Capabilities {acceptInsecureCerts: false, browserName: chrome, browserVersion: 126.0.6478.115, chrome: {chromedriverVersion: 126.0.6478.126 (d36ace6122e..., userDataDir: C:\Users\vrund\AppData\Loca...}, fedcm:accounts: true, goog:chromeOptions: {debuggerAddress: localhost:58137}, networkConnectionEnabled: false, pageLoadStrategy: normal, platformName: windows, proxy: Proxy(), se:cdp: ws://localhost:58137/devtoo..., se:cdpVersion: 126.0.6478.115, setWindowRect: true, strictFileInteractability: false, timeouts: {implicit: 0, pageLoad: 300000, script: 30000}, unhandledPromptBehavior: dismiss and notify, webauthn:extension:credBlob: true, webauthn:extension:largeBlob: true, webauthn:extension:minPinLength: true, webauthn:extension:prf: true, webauthn:virtualAuthenticators: true} Session ID: 86ac045ca7e1a0988927d20e2aa6beec at java.base/jdk.internal.reflect.NativeConstructorAccessorImpl.newInstance0(Native Method) at java.base/jdk.internal.reflect.NativeConstructorAccessorImpl.newInstance(NativeConstructorAccessorImpl.java:77) at java.base/jdk.internal.reflect.DelegatingConstructorAccessorImpl.newInstance(DelegatingConstructorAccessorImpl.java:45) at java.base/java.lang.reflect.Constructor.newInstanceWithCaller(Constructor.java:499) at java.base/java.lang.reflect.Constructor.newInstance(Constructor.java:480) at org.openqa.selenium.remote.ErrorCodec.decode(ErrorCodec.java:167) at org.openqa.selenium.remote.codec.w3c.W3CHttpResponseCodec.decode(W3CHttpResponseCodec.java:138) at org.openqa.selenium.remote.codec.w3c.W3CHttpResponseCodec.decode(W3CHttpResponseCodec.java:50) at org.openqa.selenium.remote.HttpCommandExecutor.execute(HttpCommandExecutor.java:190) at org.openqa.selenium.remote.service.DriverCommandExecutor.invokeExecute(DriverCommandExecutor.java:216) at org.openqa.selenium.remote.service.DriverCommandExecutor.execute(DriverCommandExecutor.java:174) at org.openqa.selenium.remote.RemoteWebDriver.execute(RemoteWebDriver.java:518) at org.openqa.selenium.remote.RemoteWebDriver.execute(RemoteWebDriver.java:591)	FAILED	0.004 s

#	Step / Hook Details	Status	Duration
	at org.openqa.selenium.remote.RemoteWebDriver.execute(RemoteWebDriver.java:595) at org.openqa.selenium.remote.RemoteWebDriver.getScreenshotAs(RemoteWebDriver.java:321) at demo.com.tutorialsninja.utility.Utility.getScreenShot(Utility.java:351) at demo.com.tutorialsninja.steps.Hooks.tearDown(Hooks.java:23)		

topmenu

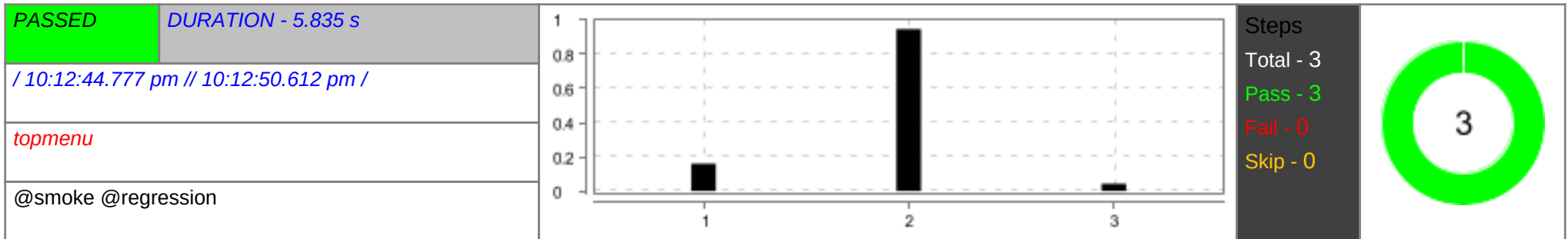
PASSED	DURATION - 18.491 s	Scenarios Total - 3 Pass - 3 Fail - 0 Skip - 0		Steps Total - 9 Pass - 9 Fail - 0 Skip - 0	
/ 10:12:38.384 pm // 10:12:56.875 pm /					

User should navigate to desktop page successfully

PASSED	DURATION - 6.390 s		Steps Total - 3 Pass - 3 Fail - 0 Skip - 0	
/ 10:12:38.384 pm // 10:12:44.774 pm /				
topmenu				
@smoke @regression @sanity				

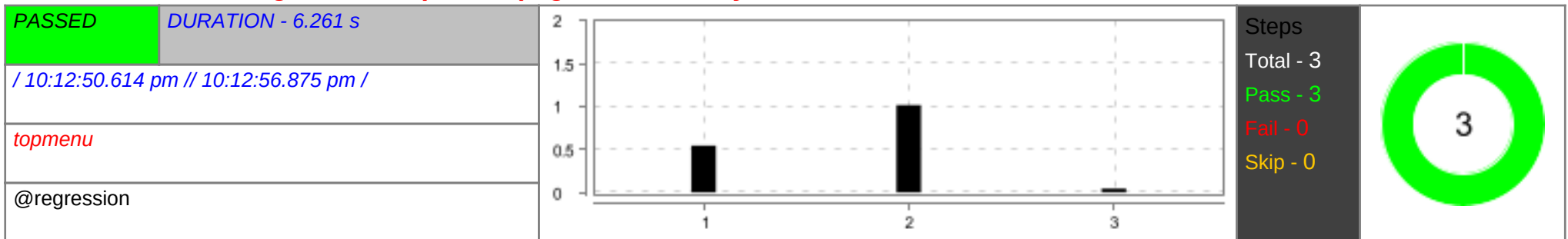
#	Step / Hook Details	Status	Duration
1	When I mouse hover and click on desktop tab	PASSED	0.155 s
2	And I select menu "Show AllDesktops"	PASSED	1.520 s
3	Then I should navigate to desktop page successfully	PASSED	0.040 s

User should navigate to laptop and notebook page successfully



#	Step / Hook Details	Status	Duration
1	When I mouse hover and click on laptop and notebook tab	PASSED	0.160 s
2	And I select menu "Show AllLaptops & Notebooks"	PASSED	0.947 s
3	Then I should navigate to laptop and notebook page successfully	PASSED	0.043 s

User should navigate to component page successfully



#	Step / Hook Details	Status	Duration
1	When I mouse hover and click on component tab	PASSED	0.545 s
2	And I select menu "Show AllComponents"	PASSED	1.017 s
3	Then I should navigate to component page successfully	PASSED	0.043 s