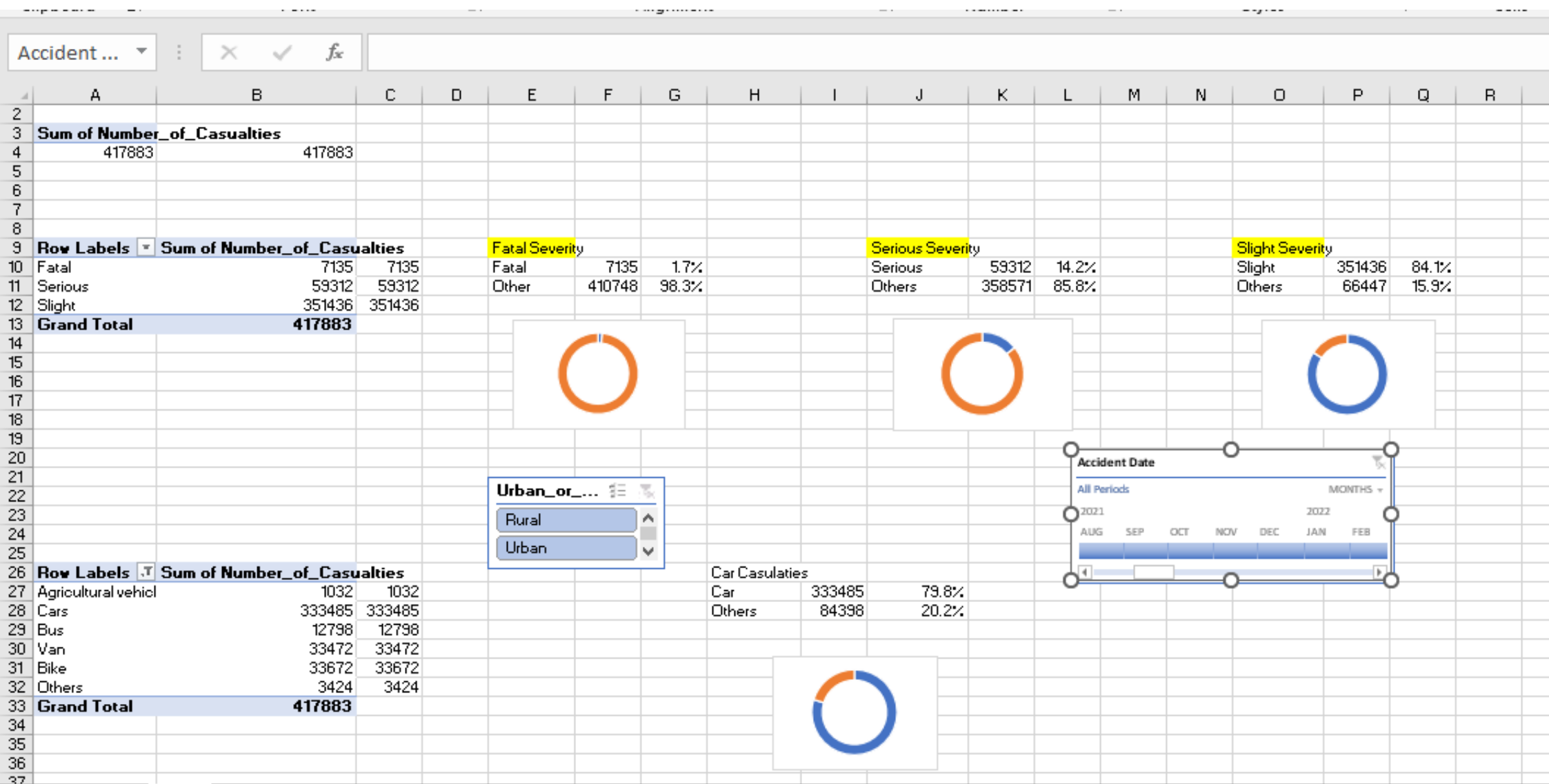
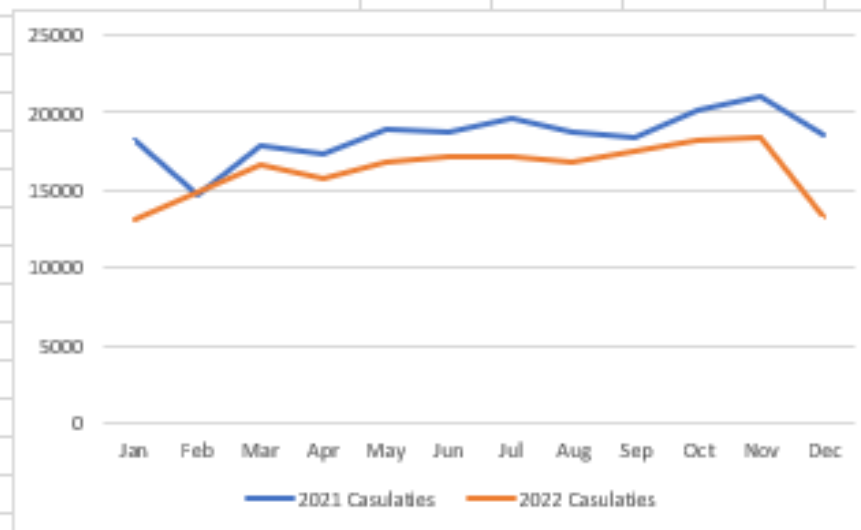


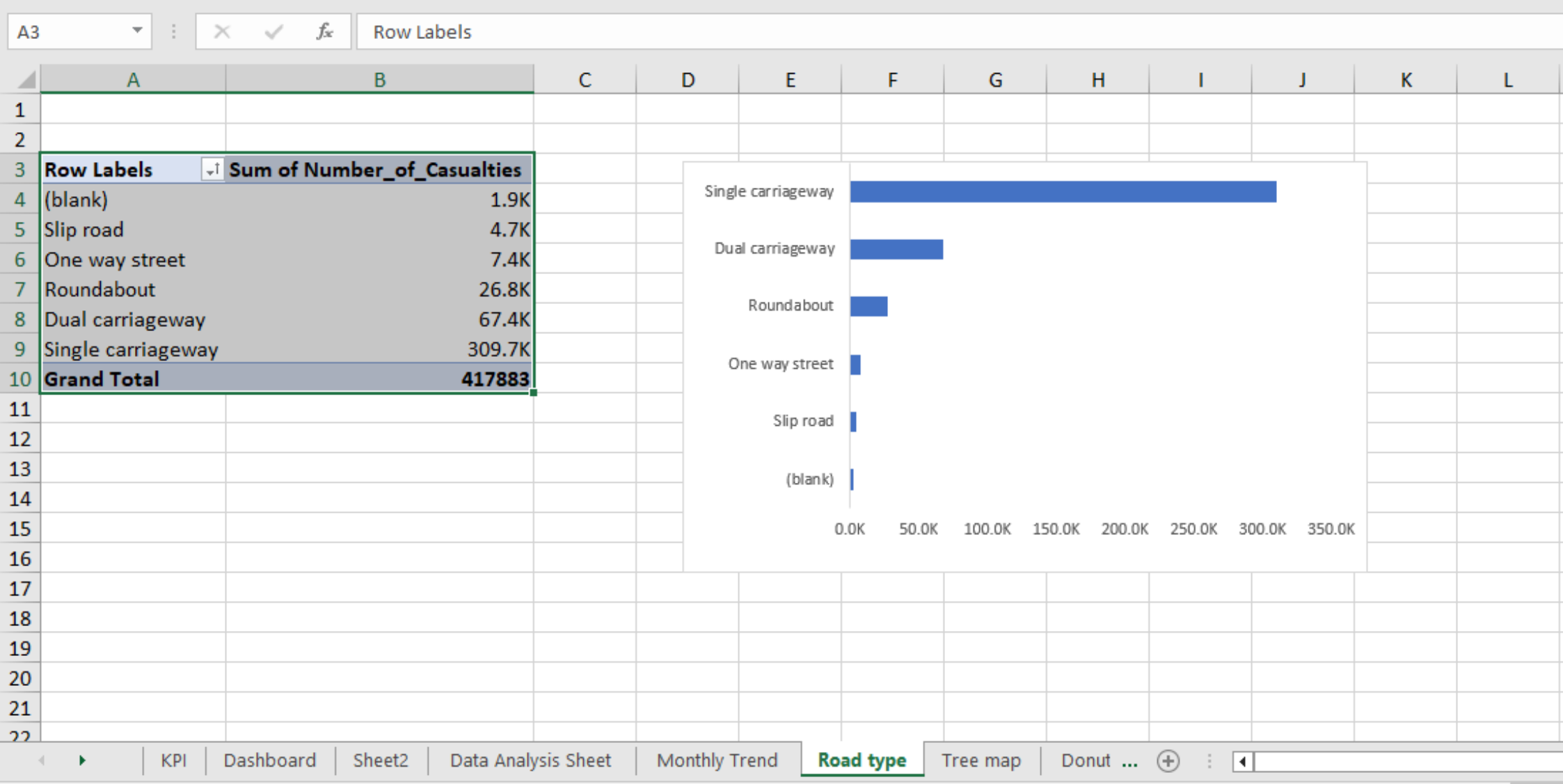


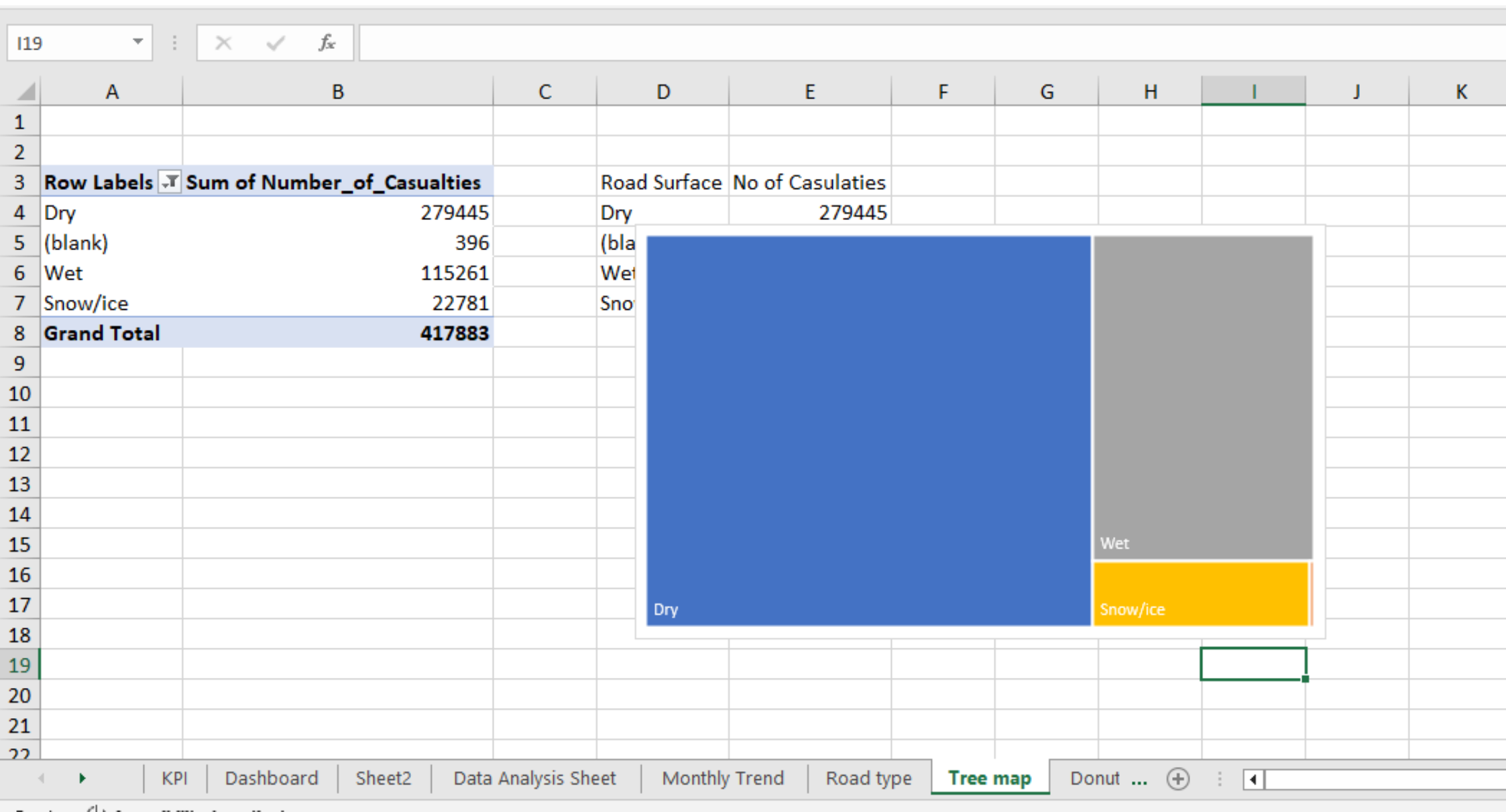
C12													
A	B	C	D	E	F	G	H	I	J	K	L	M	N
			Primary KPI				Monthly Trend						
			Sum of Number_of_Casualties				Year	2021		Year	2022		
			417883				Row Labels	Sum of Number_of_Casualties		Row Labels	Sum of Number_of_Casualties		
							Jan	18173		Jan	13163		
							Feb	14648		Feb	14804		
							Mar	17815		Mar	16575		
							Apr	17335		Apr	15767		
							May	18852		May	16775		
							Jun	18728		Jun	17230		
							Jul	19682		Jul	17201		
							Aug	18797		Aug	16796		
							Sep	18456		Sep	17500		
							Oct	20109		Oct	18287		
							Nov	20975		Nov	18439		
							Dec	18576		Dec	13200		
							Grand Total	222146		Grand Total	195737		
							Road Surface			Urban/Rural			
							Row Labels	Sum of Number_of_Casualties		Row Labels	Sum of Number_of_Casualties		
							Dry	279445		Rural	162.0K		
							(blank)	396		Urban	255.9K		
							Wet	115261		Grand Total	417883		
							Snow/ice	22781					
							Grand Total	417883					
										Light Cond.			
										Row Labels	Sum of Number_of_Casualties		
										Daylight	305.0K		
										Dark	112.9K		
										Grand Total	417883		



	K15											
	A	B	C	D	E	F	G	H	I	J	K	
1	Year	2021		Year	2022							
2												
3	Row Lat	Sum of Number_of_Casualties	Row Lat	Sum of Number_of_Casualties	Month	2021 Casulatie	2022 Casualties					
4	Jan	18173	Jan	13163	Jan	18173	13163					
5	Feb	14648	Feb	14804	Feb	14648	14804					
6	Mar	17815	Mar	16575	Mar	17815	16575					
7	Apr	17335	Apr	15767	Apr	17335	15767					
8	May	18852	May	16775	May	18852	16775					
9	Jun	18728	Jun	17230	Jun	18728	17230					
10	Jul	19682	Jul	17201	Jul	19682	17201					
11	Aug	18797	Aug	16796	Aug	18797	16796					
12	Sep	18456	Sep	17500	Sep	18456	17500					
13	Oct	20109	Oct	18287	Oct	20109	18287					
14	Nov	20975	Nov	18439	Nov	20975	18439					
15	Dec	18576	Dec	13200	Dec	18576	13200					
16	Grand Tot	222146	Grand Tot	195737								
17												
18												
19												
20												
21												
22												
23												
24												
25												
26												
27												
28												
29												
30												
31												
32												
33												







	A	B	C	D	E	F	G	H
1								
2								
3	Row Labels	Sum of Number_of_Casualties			Row Labels	Sum of Number_of_Casualties		
4	Rural	162.0K			Daylight	305.0K		
5	Urban	255.9K			Dark	112.9K		
6	Grand Total	417883			Grand Total	417883		
7								
8								
9								
10								
11								
12								
13								
14								
15								
16								
17								
18								
19								
20								
21								
22								

