

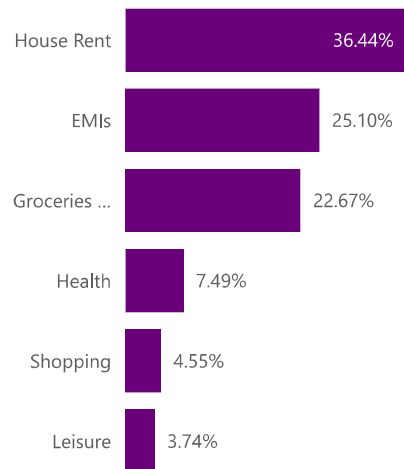
My Finance Dashboard

(Blank) (Blank) (Blank) (Blank)

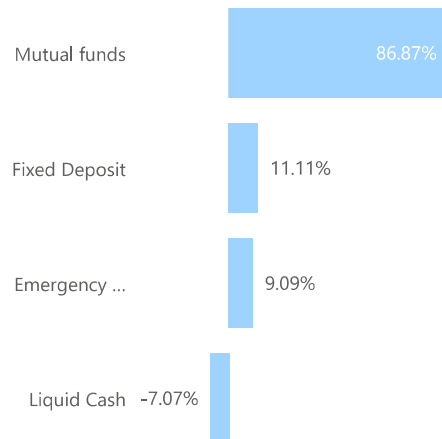
Income Expense % Savings % Net worth Generated

All Time: (Blank) (Blank) (Blank) (Blank)

Where / How do I spend?




Where / How do I Save?



2018 2019 **2020** 2021 Dec 20 Nov 20 Oct 20 Sep 20 Aug 20 Jul 20 >

Do I spend / save according to what I earn?

Income Change MoM % Expense % Savings target Savings %



Detailed Statement

Type	2020	Total
Income	₹5,93,000	₹5,93,000
Salary	₹5,33,000	₹5,33,000
Source 2	₹60,000	₹60,000
Savings	₹99,000	₹99,000
Emergency Fund	₹9,000	₹9,000
Fixed Deposit	₹11,000	₹11,000
Liquid Cash	7,000 -₹	7,000 -₹
Mutual funds	₹86,000	₹86,000
Expense	₹4,94,000	₹4,94,000
EMIs	₹1,24,000	₹1,24,000
Groceries & Food	₹1,12,000	₹1,12,000
Health	₹37,000	₹37,000
House Rent	₹1,80,000	₹1,80,000
Leisure	₹18,500	₹18,500
Shopping	₹22,500	₹22,500
Total	₹11,86,000	₹11,86,000