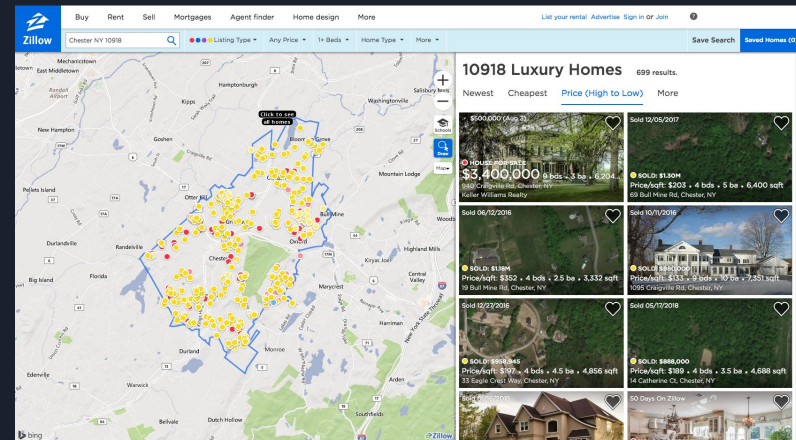
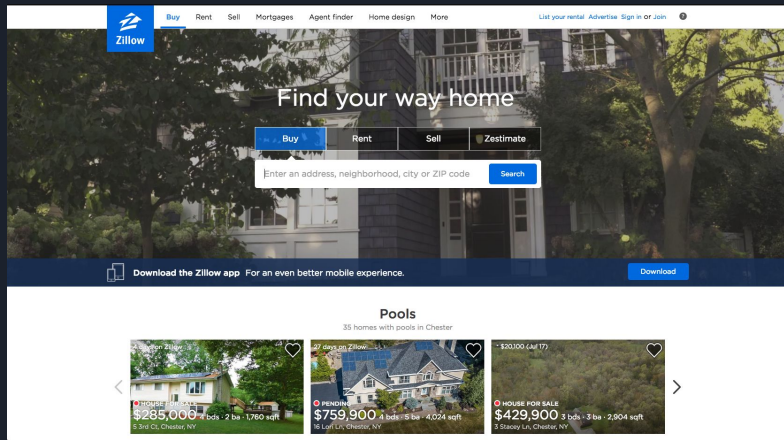


The image features a dark blue background with several overlapping geometric shapes in the top-left corner. These include a bright blue parallelogram, a light green parallelogram, and a dark grey parallelogram, all oriented diagonally. The text 'Scraping Zillow' is positioned to the right of these shapes.

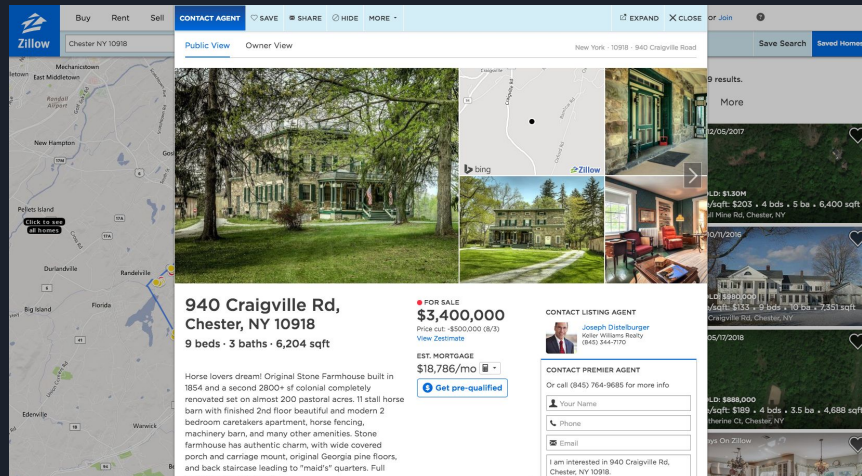
# Scraping Zillow

# Complications



## Homepage

## Zip Code



## Individual Listing

# Complications continue

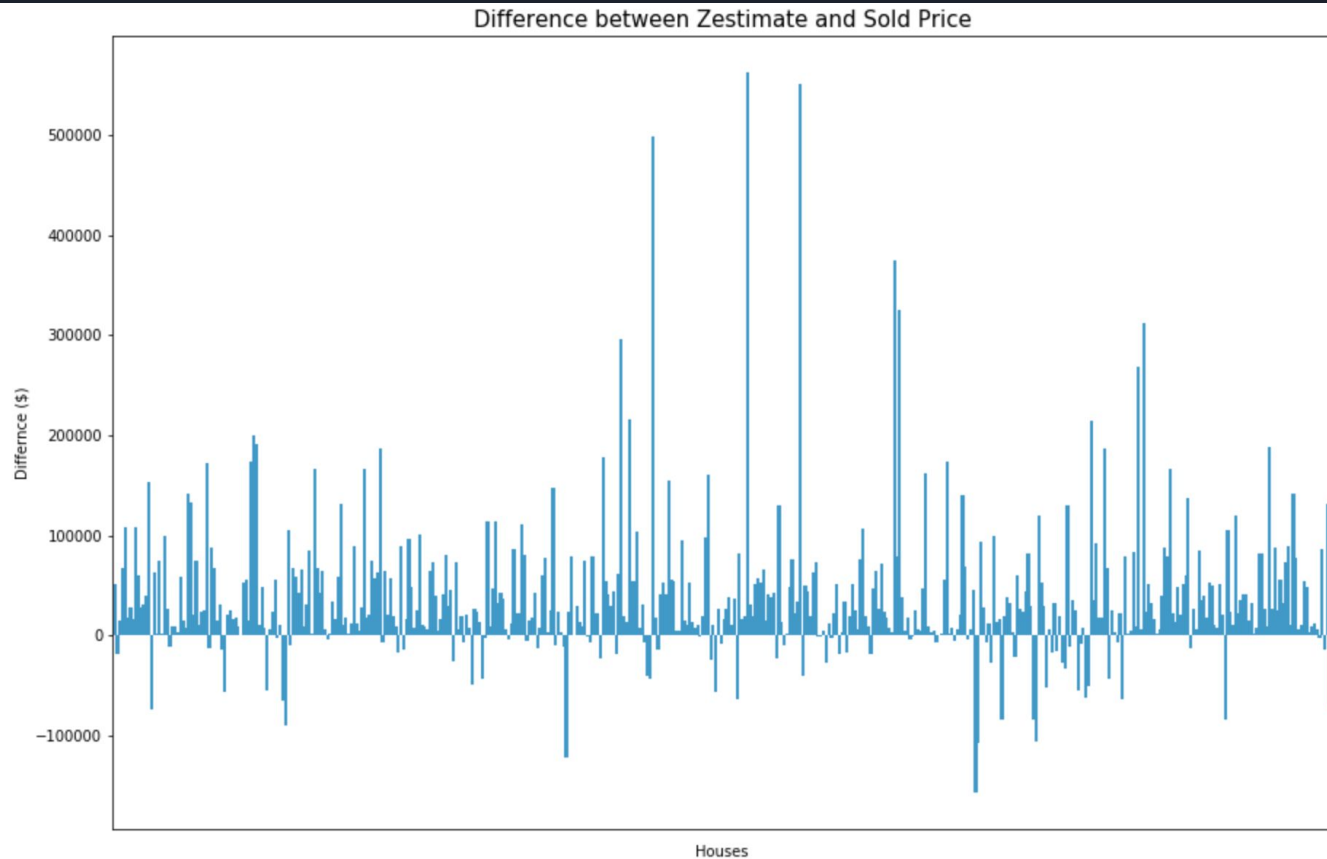
<b>INTERIOR FEATURES</b>	
<b>Bedrooms</b> Beds: 5	<b>Appliances</b> Appliances included: Dishwasher, Range / Oven, Refrigerator
<b>Other Rooms</b> dining_rooms: 0 living_rooms: 0	<b>Flooring</b> Floor size: 5,000 sqft Flooring: Hardwood
<b>Heating and Cooling</b> Heating: Baseboard Heating: Oil, Propane butane Cooling: Central central_air_desc: Central A/C	<b>Other Interior Features</b> Fireplace Vaulted Ceiling Ceiling Fan <a href="#">View Virtual Tour</a> fireplaces: 0
<b>Attic</b> Attic	
<b>BUILDING</b>	
<b>Other Building Features</b> roof_types: Unknown	
<b>SPACES AND AMENITIES</b>	
<b>Spaces</b> Barbecue Area Hot Tub/Spa Jetted Tub Pool Basketball Court	
<b>CONSTRUCTION</b> <b>Type and Style</b> Structure type: Colonial Single Family	<b>Dates</b> Last remodel year: 2015 Built in 2006

House 1

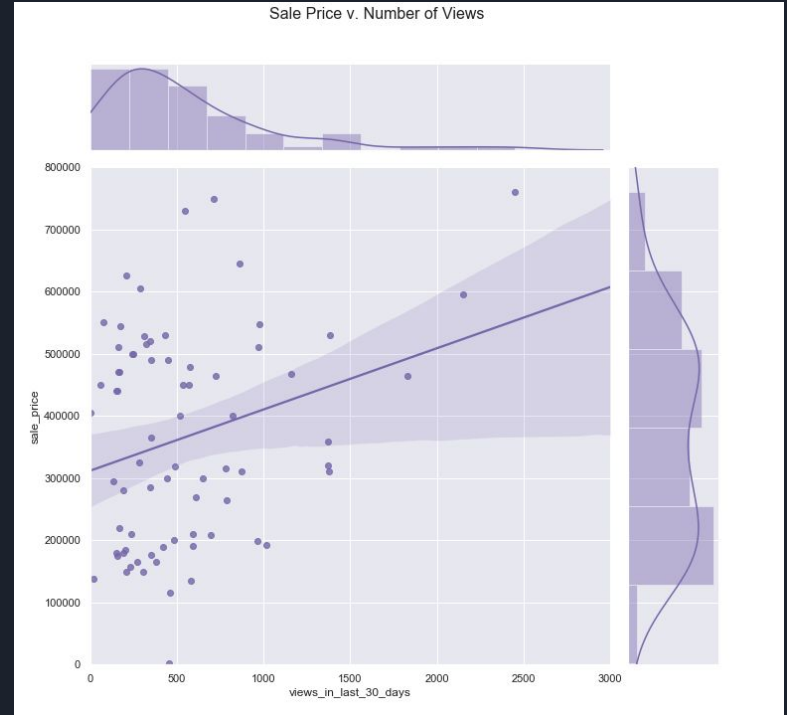
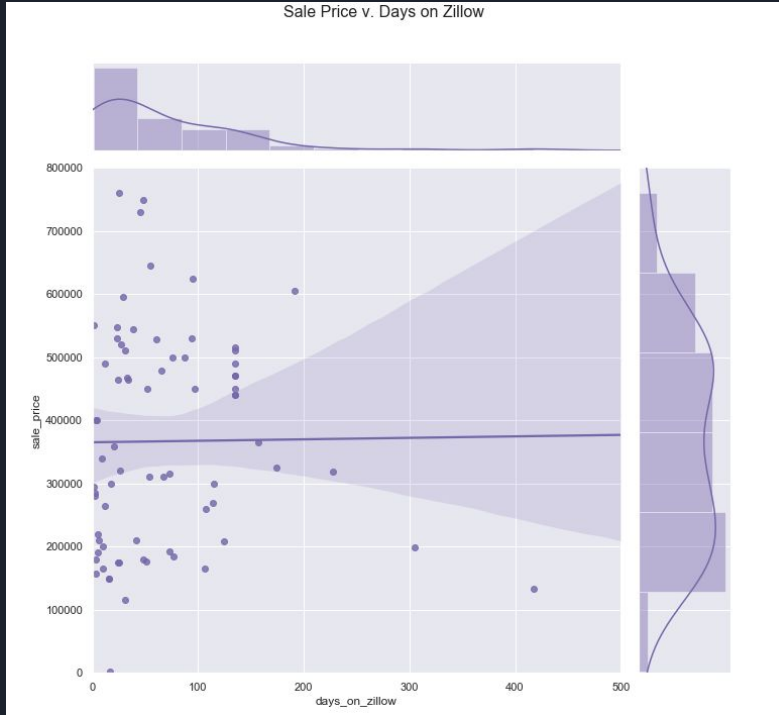
<b>INTERIOR FEATURES</b>	
<b>Bedrooms</b> Beds: 5	<b>Flooring</b> Floor size: 2,402 sqft
<b>Heating and Cooling</b> Heating: Baseboard	
<b>CONSTRUCTION</b> <b>Type and Style</b> Single Family	<b>Dates</b> Built in 1920
<b>EXTERIOR FEATURES</b>	
<b>Lot</b> Lot: 0.28 acres	
<b>COMMUNITY AND NEIGHBORHOOD</b>	
<b>Schools</b> Elementary school: CHESTER Middle school: CHESTER JUNIOR-SENIOR HIGH High school: CHESTER JUNIOR-SENIOR HIGH School district: CHESTER	
<b>SOURCES</b> MLS #: 4815393	
<b>OTHER</b> Price/sqft: \$125	
<b>ACTIVITY ON ZILLOW</b> Days on Zillow: 117 Views in the past 30 days: 434	

House 2

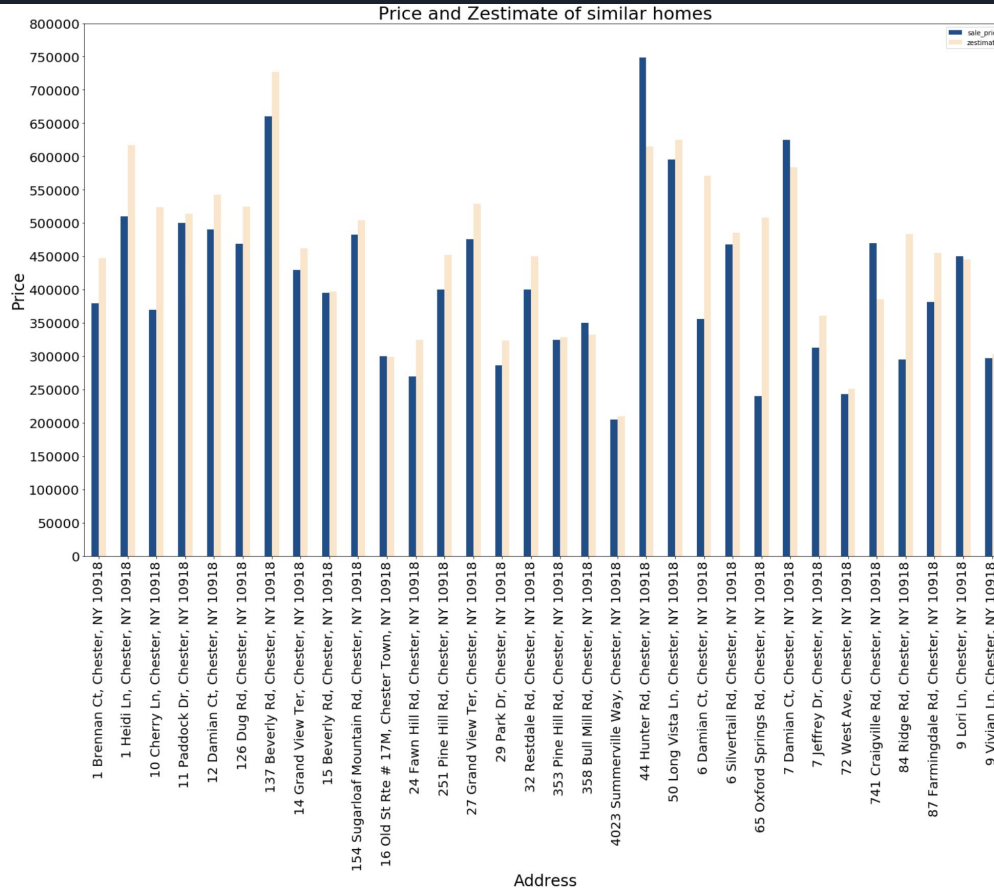
# Zestimate - Sale Price



# Sale Price v Days on Zillow & Number of views



# Similar houses



	sale_price				zestimate		
	count	mean	min	max	mean	min	max
home_status							
For Sale	4	530950.25	299900	749001	485886.00	299296	615441
Sold	28	394894.64	205000	660000	451468.11	209554	727216

	floor_sqft			lot_size			last_sold		
	mean	min	max	mean	min	max	mean	min	max
home_status									
For Sale	3387.25	2402	5000	5.74	0.36	18.4	469999.50	440000.0	499999.0
Sold	3472.68	1384	5636	4.65	0.49	27.7	387483.33	205000.0	660000.0

	price_per_sqft			days_on_zillow			views_in_last_30_days		
	mean	min	max	mean	min	max	mean	min	max
home_status									
For Sale	155.50	125.0	189.0	77.5	48.0	115.0	475.5	206.0	715.0
Sold	117.38	66.0	176.0	NaN	NaN	NaN	NaN	NaN	NaN