

US SALES

Ship Mode

All

37.87K

Total Orders

7.13M

Total Profit

9.99K

% Profit

Technology

Top Category

Canon imageCLASS
2200 Advanced
Copier

Top Product

Year

☐ 2014

☐ 2015

☐ 2016

☐ 2017

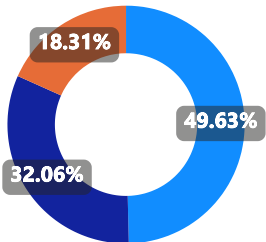
Profit by Segment

Segment

☒ Consumer

☒ Corporate

☒ Home Office



Product Name

All

Central

East

South

West

Month

☐ Apr

☐ Aug

☐ Dec

☐ Feb

☐ Jan

☐ Jul

☐ Jun

☐ Mar

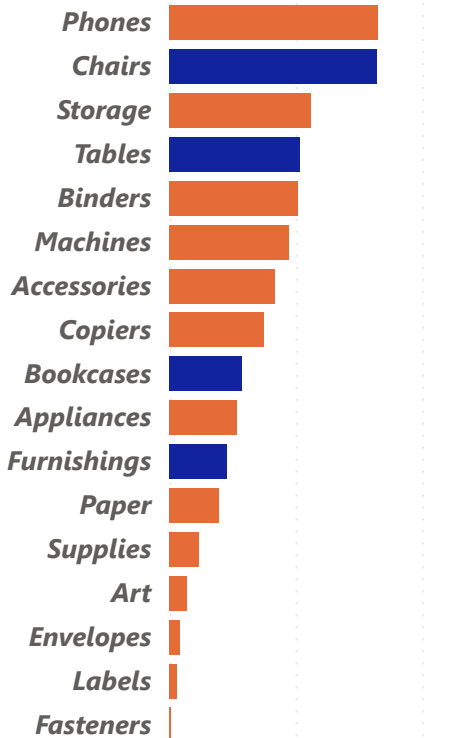
☐ May

☐ Nov

☐ Oct

☐ Sep

Sales&Orders



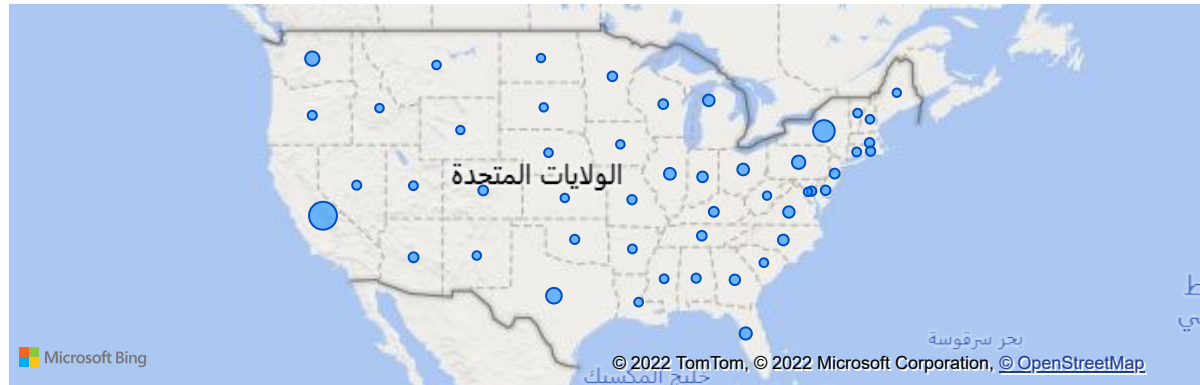
Customer Name

Sales

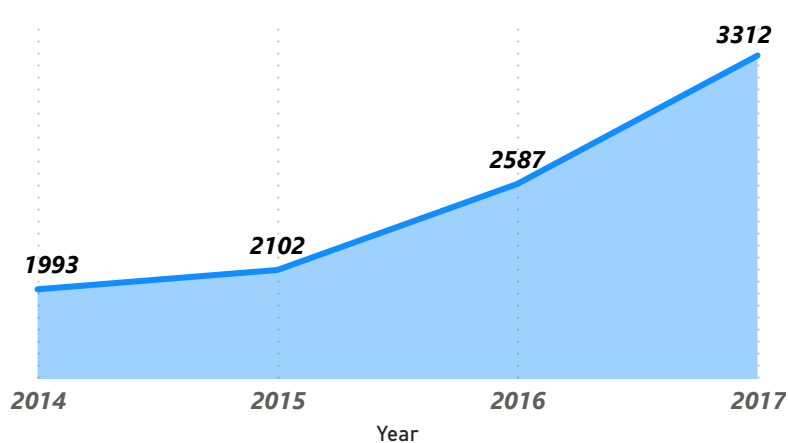
Quantity

Sean Miller	25,043.05	50
Tamara Chand	19,052.22	40
Raymond Buch	15,117.34	70
Tom Ashbrook	14,595.62	30
Adrian Barton	14,473.57	70
Ken Lonsdale	14,175.23	110
Sanjit Chand	14,142.33	80
Hunter Lopez	12,873.30	50
Sanjit Engle	12,209.44	70
Christopher Conant	12,129.07	30
Todd Sumrall	11,891.75	50
Greg Tran	11,820.12	100
Becky Martin	11,789.63	60
Seth Vernon	11,470.95	100
Caroline Jumper	11,164.97	80
Clay Ludtke	10,880.55	100
Maria Etezadi	10,663.73	80
Karen Ferguson	10,604.27	60
Total	2,297,200.86	3787

Sales by State



Order&Sales / Year



Sales/Category

Technology

Furniture

836.15K

742.00K

Office Supplies

719.05K