

- myuser_model
 - head:头像，这个传给我文件，类似这样

```

80
81 {#enctype="multipart/form-data"文件编码方式，必须设置，否则文件无法上传#}
82 <form action="" method="post" enctype="multipart/form-data">
83     <input type="text" name="title">
84     <input type="text" name="content">
85     <input type="file" name="myfile">
86     <input type="submit" value="提交">
87 </form>
88

```

- name
- password
- phone_number
- email
- sex
- state

add:

POST http://192.168.43.182:8000/api_myuser/

Body (JSON):

```

{
  "name": "Faker",
  "password": "10086",
  "phone_number": "00861",
  "email": "1060304770@qq.com",
  "sex": 1,
  "state": 0
}

```

Status: 201 Created Time: 440 ms Size: 418 B

Response Body (JSON):

```

{"id": 1, "head": null, "name": "Faker", "password": "10086", "phone_number": "00861", "email": "1060304770@qq.com", "sex": 1, "state": 0, "created": "2020-12-25T00:31:03.295805Z"}

```

change:

PUT http://192.168.43.182:8000/api_myuser/1/

Body (JSON):

```

{
  "name": "Fadsker",
  "password": "10086",
  "phone_number": "00861",
  "email": "1060304770@qq.com",
  "sex": 1,
  "state": 0
}

```

Status: 200 OK Time: 210 ms Size: 415 B

Response Body (JSON):

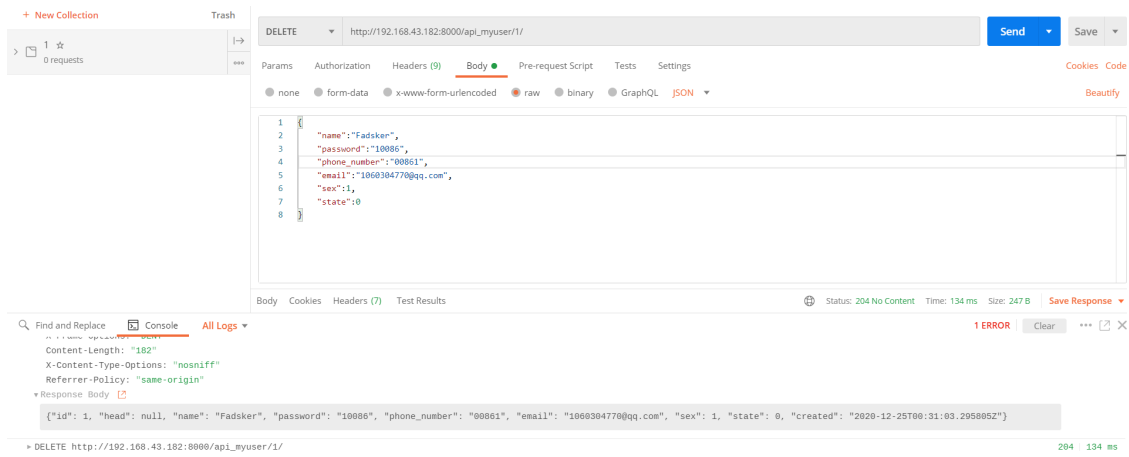
```

{"id": 1, "head": null, "name": "Fadsker", "password": "10086", "phone_number": "00861", "email": "1060304770@qq.com", "sex": 1, "state": 0, "created": "2020-12-25T00:31:03.295805Z"}

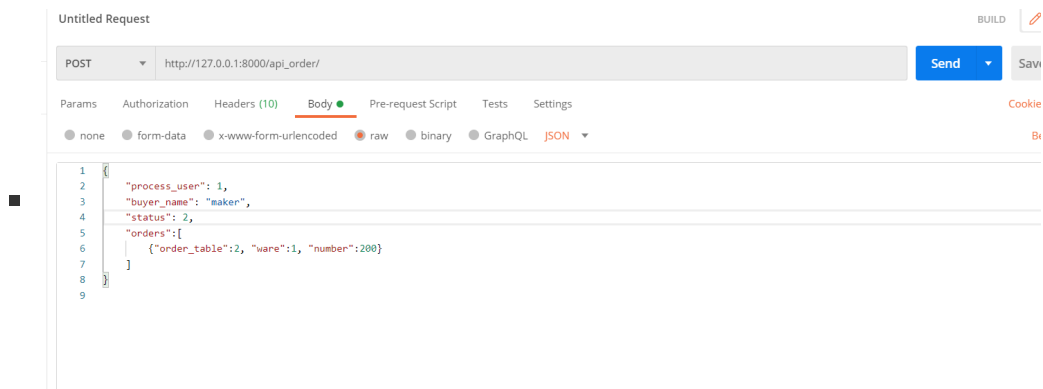
```

index:直接对应id来get

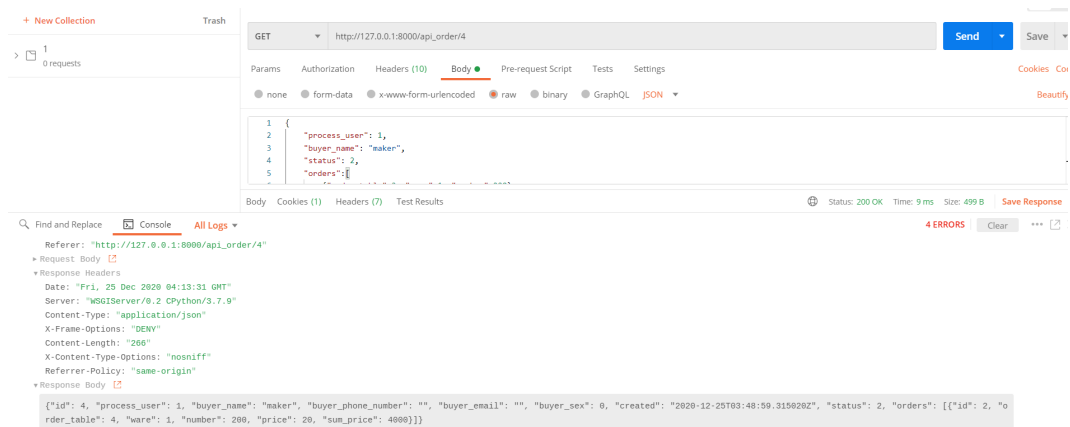
delete:



- ware
 - name
 - price
 - cost
- warehouse
 - location
- amount_model
 - ware:给我id就行
 - warehouse:给我id就行
 - amount:数量
- order_model
 - post添加, get列出所有



- 打开一个订单



```

{
  "ware": 1,
  "warehouse": 1,
  "process_user": 2,
  "buyer_name": "fuckme",

```

```
"status":2,  
"number":10  
}  
{  
  "name":"who",  
  "price":20,  
  "cost":16,  
  "location":"Beijing"  
}
```

URL

```
urlpatterns = [  
    path('api_myuser/', views.snippet_list),  
    path('api_myuser/<int:pk>', views.snippet_detail),  
    path('api_warehouse/', views.warehouse_list),  
    path('api_warehouse/<int:pk>', views.warehouse_detail),  
    path('api_ware/', views.ware_list),  
    path('api_amount/', views.amount_list)  
]
```

url不带编号的：get得到所有对象的信息，post来增加

url带编号的：get返回相应id的对象信息，put来改，delete删除