



Formação Power BI Analyst

Desafio de Projeto DIO

Relatório de Vendas

Selecione a Data

01/09/2013

01/12/2014



118,73 Mi

Total de Vendas

1,13 Mi

Unidades Vendidas

9,21 Mi

Total de Desconto

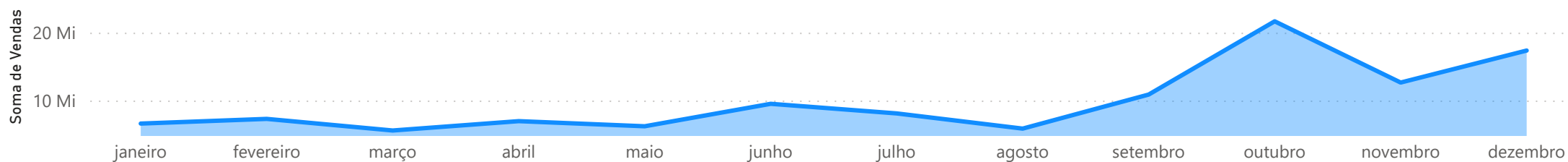
16,89 Mi

Lucro

101,83 Mi

Soma do Custo

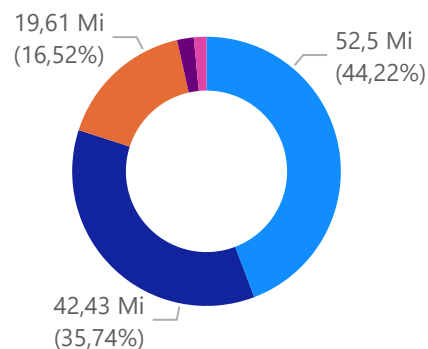
Soma de Vendas por Mês



Vendas x Segmento

Bar Chart

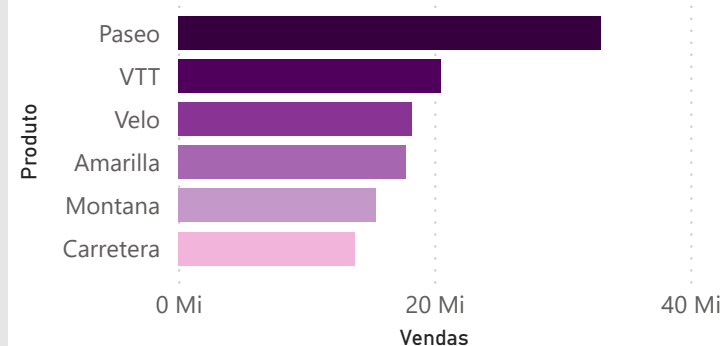
Rosca Chart



Segmento

- Government
- Small Business
- Enterprise
- Midmarket
- Channel Part...

Vendas por Produto



Vendas por país

Tremap

Map Chart

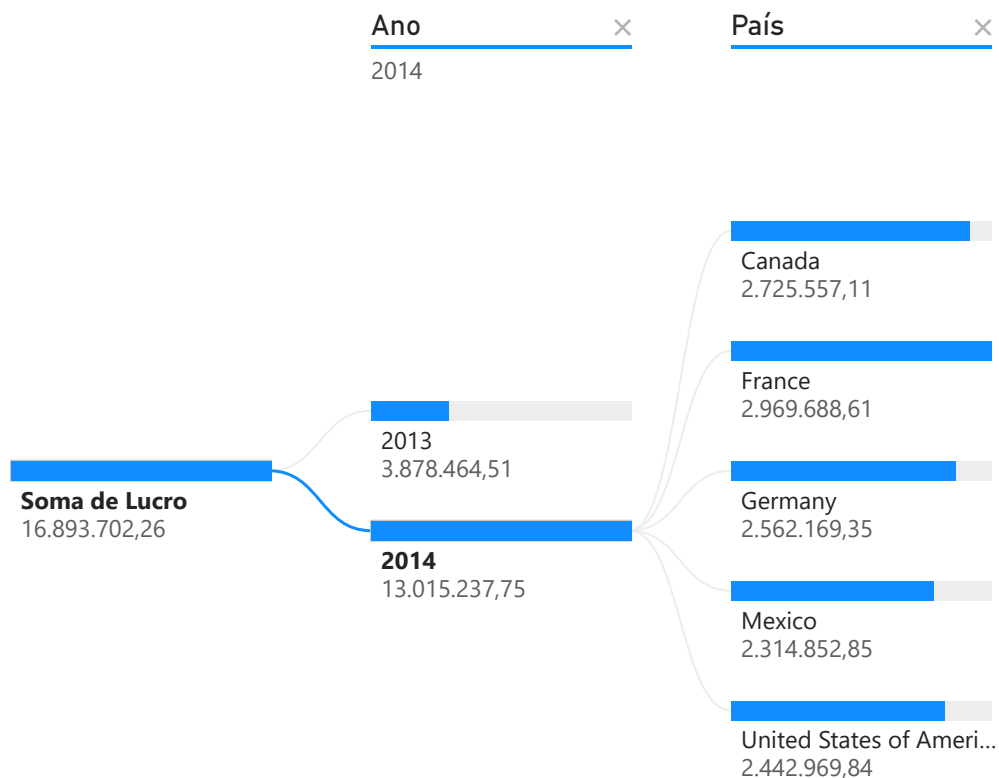




Relatório de Lucro Detalhado

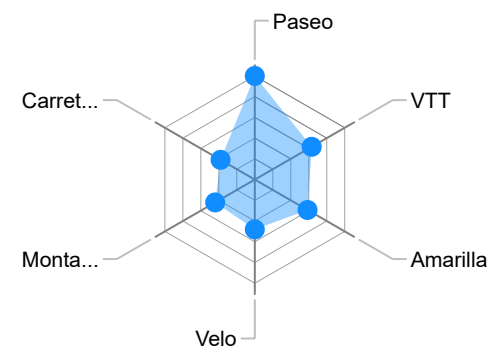
Ano

2013 2014




Soma de Lucro por Produto

● Soma de Lucro



Soma de Lucro por Segmento



Soma de Lucro por Trimestre

● Aumentar ● Diminuir ● Total

