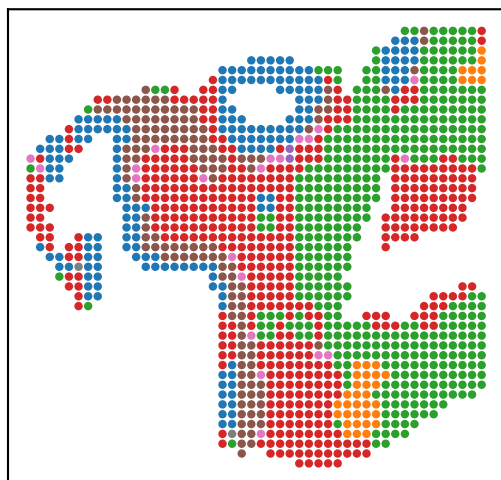
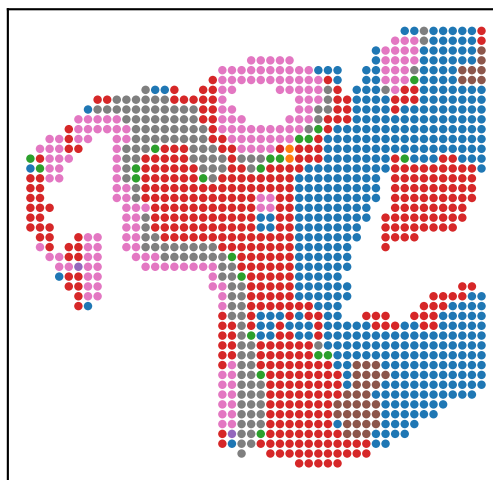


Clusters



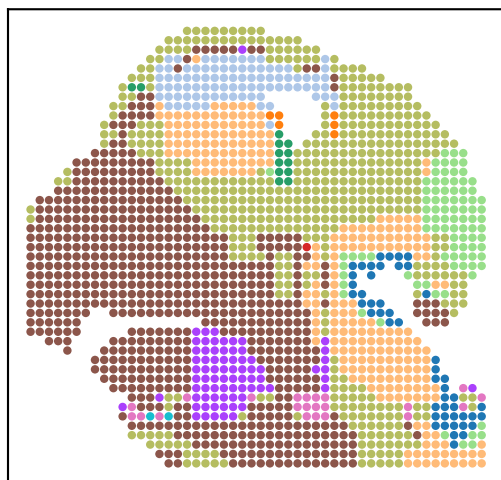
- 2
- 5
- 6
- 8
- 11
- 12
- 13
- 14

Annotation



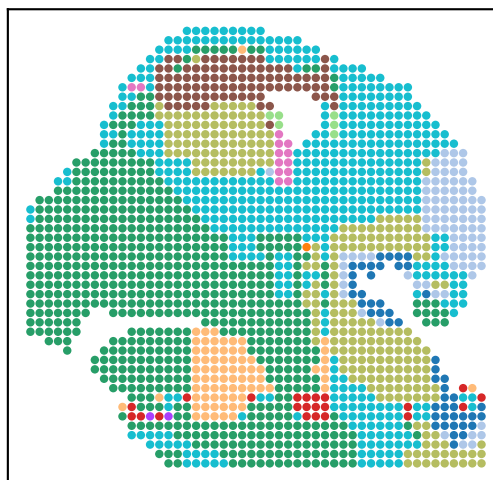
- Cartilage_2
- DPallm
- Diencephalon_and_hindbrain
- Mesenchyme
- Midbrain
- Muscle
- Primary_brain_1
- Primary_brain_2

Clusters



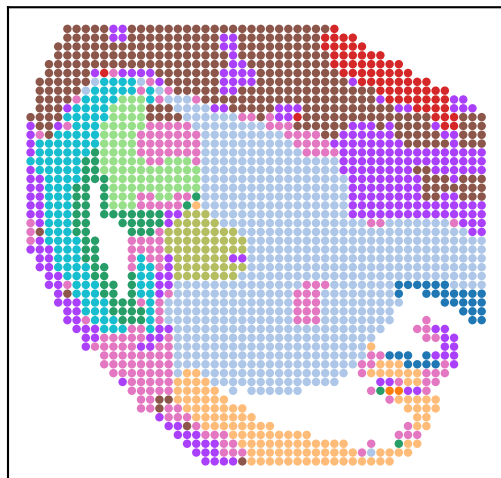
- 1
- 2
- 3
- 4
- 5
- 6
- 7
- 8
- 9
- 11
- 13
- 14

Annotation




- Basal_plate_of_hindbrain
- Cartilage_1
- Cartilage_2
- Cartilage_3
- Cartilage_4
- DPallm
- DPallv
- Diencephalon_and_hindbrain
- Mesenchyme
- Midbrain
- Muscle
- Primary_brain_1

Clusters



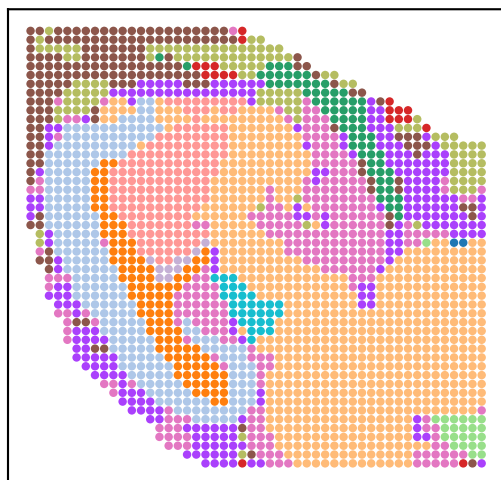
- 1
- 2
- 3
- 5
- 6
- 7
- 8
- 10
- 11
- 13
- 14
- 16

Annotation



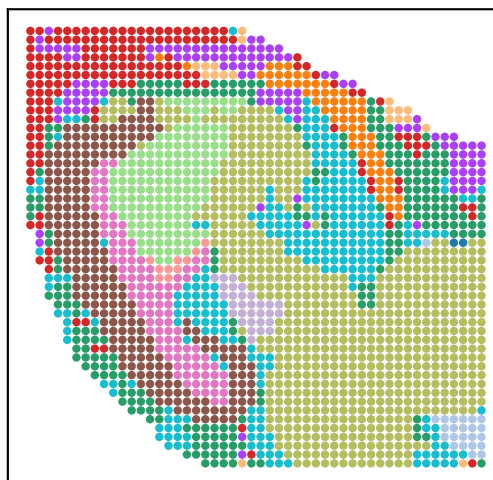
- Basal_plate_of_hindbrain
- Cartilage_2
- Cartilage_3
- DPallm
- DPallv
- Diencephalon_and_hindbrain
- Mesenchyme
- Midbrain
- Muscle
- Primary_brain_1
- Subpallium_2
- Thalamus

Clusters



- 1
- 3
- 4
- 5
- 6
- 7
- 8
- 9
- 10
- 11
- 13
- 14
- 15
- 16

Annotation



- Basal_plate_of_hindbrain
- Cartilage_1
- Cartilage_2
- Cartilage_3
- Cartilage_4
- DPallm
- DPallv
- Diencephalon_and_hindbrain
- Mesenchyme
- Midbrain
- Muscle
- Subpallium_1
- Subpallium_2
- Thalamus