

Credit Card Transaction Report

Q4	Q3	Q2	Q1	(Blank)	F	M
806.45M	734.04M	715.38M	710.63M	938.65M	739.07M	738.93M

Total Trans...

46M

Revenue

57M

Total Tran Count

667K

Total Interest

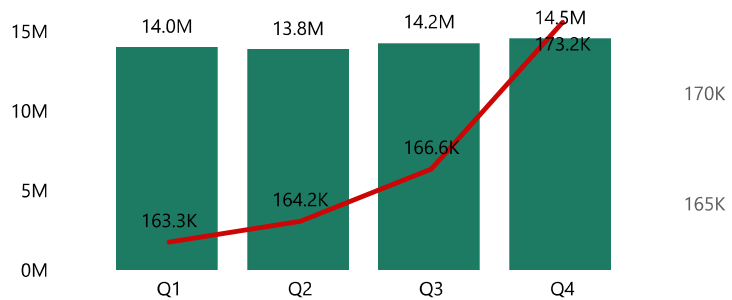
7.98M

Gold	Silver	Blue	Platinum
743.60M	743.56M	742.60M	729.88M

(Blank)	Mid	Low	High
938.65M	739.67M	739.10M	738.20M

QTR Revenue & Total Trans Count

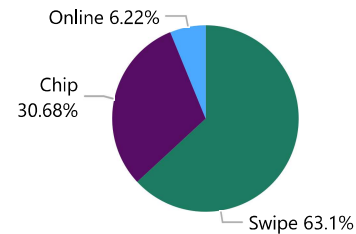
Sum of Revenue Sum of total_trans_ct



Week_start_date

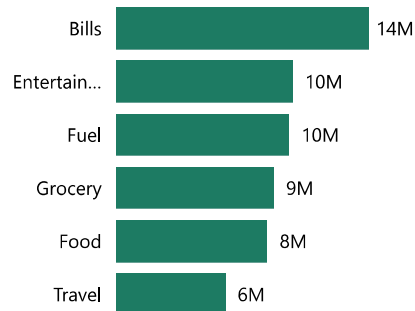
All

Sum of Revenue by use_chip

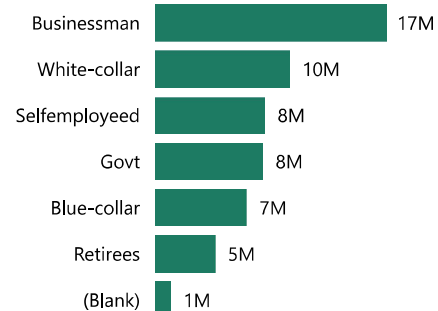


card_category	Sum of total_trans_amt	Sum of interest_earned	Sum of Revenue
Blue	37840749	66,14,172.62	47188612
Gold	2091362	3,84,755.16	2533682
Platinum	953314	1,61,629.05	1135608
Silver	4647596	8,21,922.98	5659109
Total	45533021	79,82,479.81	56517011

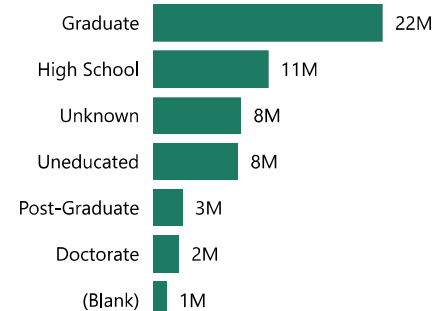
Sum of Revenue by exp_type



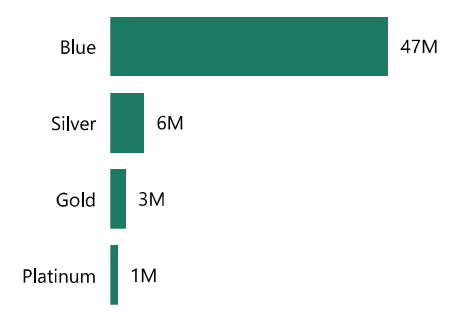
Sum of Revenue by customer_job



Sum of Revenue by education_level



Sum of Revenue by card_category



Credit Card Customer Report

Revenue

57M

Total Income

576M

Total Interest

7.98M

Avg Stat_Score

3.19

Q4

806.45M

Q3

734.04M

Q2

715.38M

Q1

710.63M

M

30M

F

25M

Week_start_date

All

Gold

743.60M

Silver

743.56M

Blue

742.60M

Platinum

729.88M

Swipe

743.50M

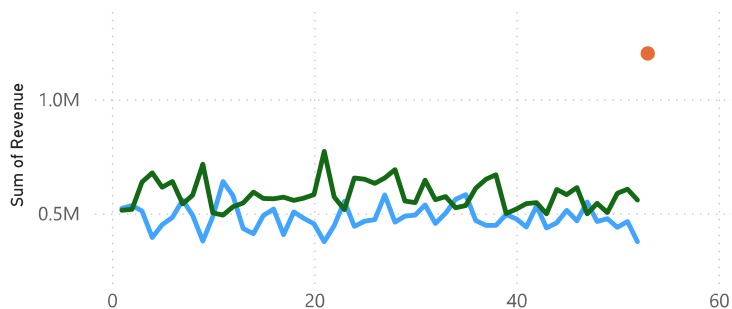
Online

740.94M

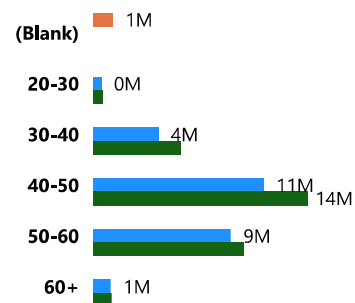
Chip

740.36M

Revenue by Week

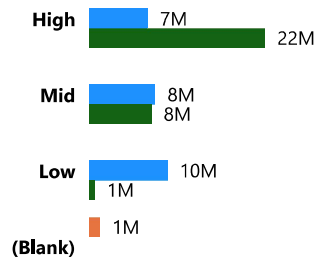


Revenue by AgeGroup

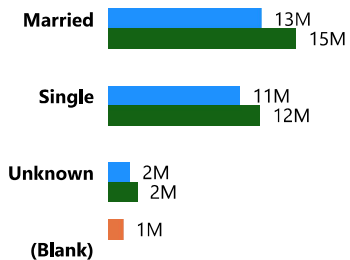


customer_job	Sum of total_trans_amt	Sum of interest_earned	Sum of income
	1011008	1,39,097.58	
Blue-collar	5488838	9,52,800.57	72262158
Businessman	14285412	25,39,390.31	186959919
Govt	6507875	11,60,016.37	88773989
Retirees	3623120	6,30,359.24	48675030
Total	45533021	79,82,479.81	575914439

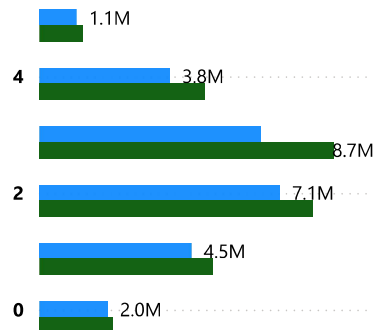
Revenue by IncomeGroup



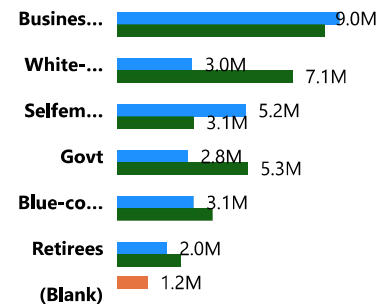
Revenue by AgeGroup



Revenue by AgeGroup



Revenue by AgeGroup



Revenue by AgeGroup

