



# ROAD ACCIDENT DASHBOARD

Total Casualties **417883**

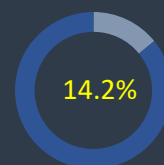
Fatal Casualties

**7135**



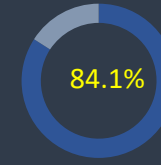
Serious Casualties

**59312**



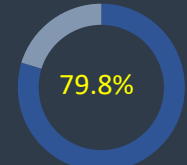
Slight Casualties

**351436**



Car Casualties

**333485**



Total Casualties  
by Vehicle type



**1032**



**12798**



**33472**




**33672**

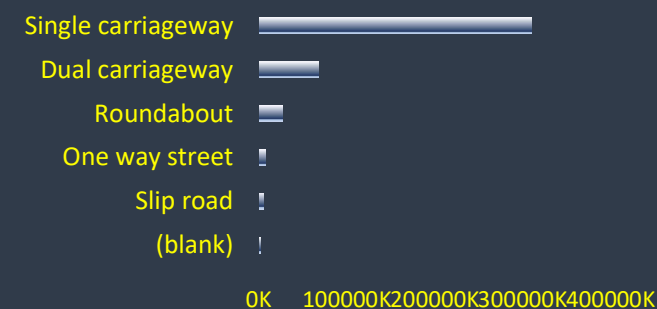


**3424**

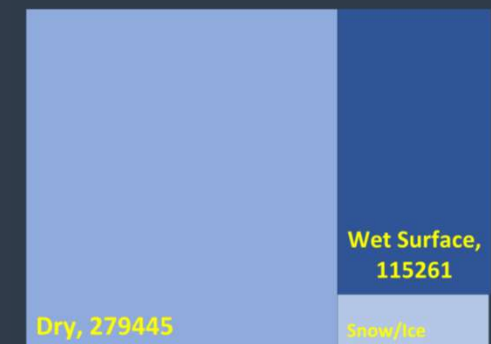
CY Casualties vs PY Casualties Monthly Trend



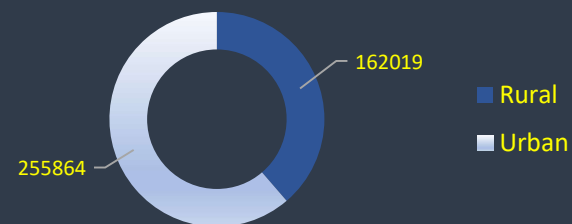
Casualties by Road Type



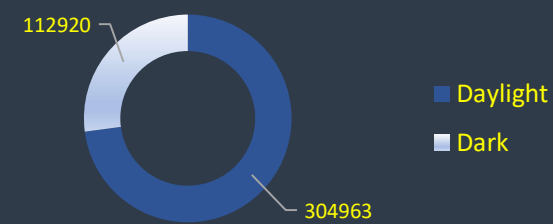
Casualties by road surface



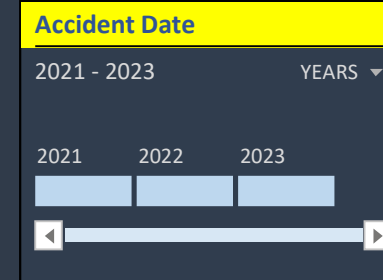
Casualties by Location



Casualties by Light Condition



Filter Panel



Urban\_or\_Rural\_Ar...

Rural

Urban