

Credit Card Customer Report

Q4

Q3

Q2

Q1

week_start_date

All

Revenue

57M

Total Interest

8.0M

Income

587.6M

CSS

3.2

Gold

743.60M

Silver

743.56M

Blue

742.60M

Platinum

729.88M

Swipe

743.50M

Online

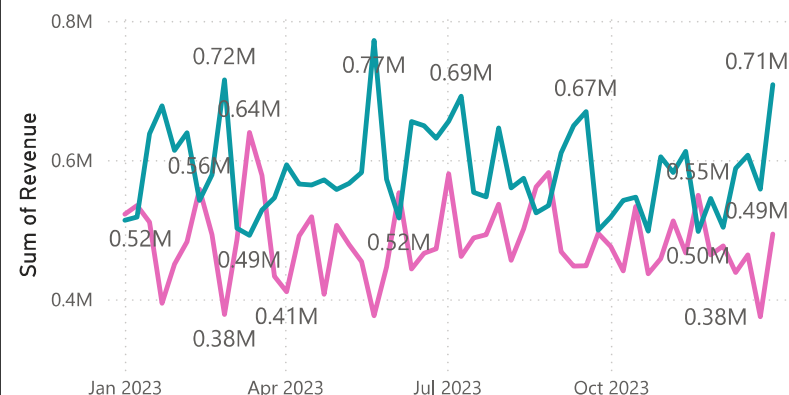
740.94M

Chip

740.36M

Revenue by Week

gender ● F ● M



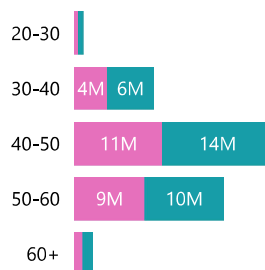
M

31M

F

26M

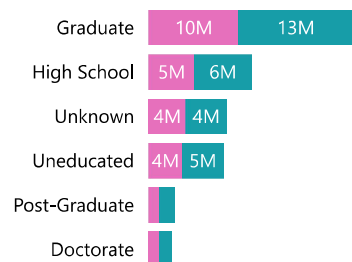
Revenue by Age Group



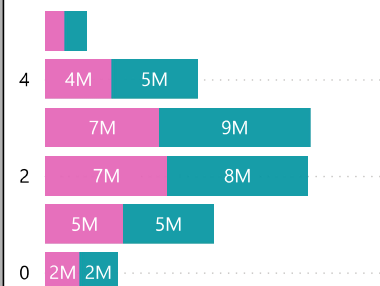
customer_job	Sum of Revenue	Sum of interest_earned	Sum of income
--------------	----------------	------------------------	---------------

Businessman	17697472	2584604	190350431
White-collar	10283124	1464691	105618475
Govt	8335534	1182231	90834727
Selfemployed	8542826	1141510	77659931
Blue-collar	7040606	967751	73516911
Retirees	4617448	641692	49619308
Total	56517011	7982480	587599783

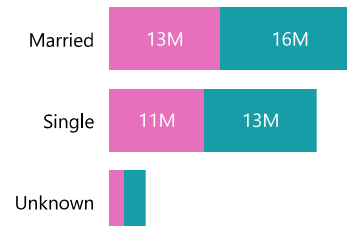
Revenue by Education



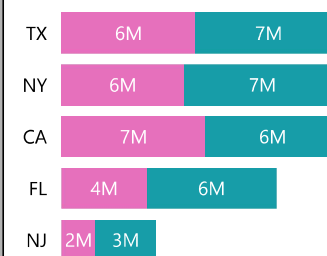
Revenue by Dependent



Revenue by Marital Status



Top 5 States



Revenue by Income Group

