




## [BW-15] Spelling

### mistakes in the Blog section- Config split module tutorial for Drupal

Created: 29/Mar/22 Updated: 29/Mar/22 Due: 29/Apr/22

<b>Status:</b>	To Do		
<b>Project:</b>	<a href="#">Bulcode Website</a>		
<b>Components:</b>	None		
<b>Affects versions:</b>	None		
<b>Fix versions:</b>	None		
<b>Type:</b>	Bug	<b>Priority:</b>	Medium
<b>Reporter:</b>	<a href="#">Waleria S.</a>	<b>Assignee:</b>	<a href="#">Vasil B.</a>
<b>Resolution:</b>	Unresolved	<b>Votes:</b>	0
<b>Labels:</b>	NeedConfigurations		
<b>Remaining Estimate:</b>	Not Specified		
<b>Time Spent:</b>	Not Specified		
<b>Original estimate:</b>	Not Specified		
<b>Attachments:</b>	 <a href="#">Screenshot 1.png</a>  <a href="#">Screenshot 2.png</a>  <a href="#">Screenshot 3.png</a>		
<b>Start date:</b>	29/Mar/22		
<b>Rank:</b>	0 i0074n:		

#### Description

Environment - Windows 10 Google Chrome Version 99.0.4844.84Steps to reproduce:

1. Open <https://www.bulcode.com/>
2. Click Blog at the top of the page
3. Scroll down to the second publication from the bottom: Config split module tutorial for Drupal
4. Click Read more/ name of the publication or image
5. Copy the text
6. Put in Grammarly or the Quillbot add-on

#### **Expected result:**

There should not be words, underlined with red lines.

#### **Actual result:**

There are many words, underlined with red lines.

Generated at Tue Aug 23 14:30:05 UTC 2022 by Waleria S. using Jira 1001.0.0-SNAPSHOT#100205-sha1:4a5192e6f7fd276db984816e442d0d8e37a6f9c9.