

Sales Report

Selecione a Data:

01/09/2013



01/12/2014

**118,73 Mi**

Total de Vendas

1,13 Mi

Total de Unidades Vendidas

9,21 Mi

Total de Descontos

127,93 Mi

Total de Vendas Brutas

101,83 Mi

Total de COGS

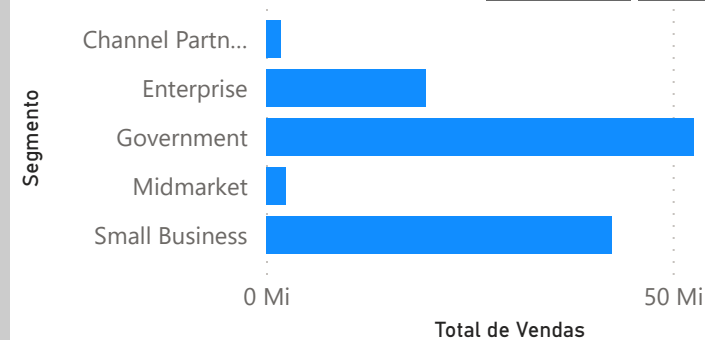
Vendas por Mês



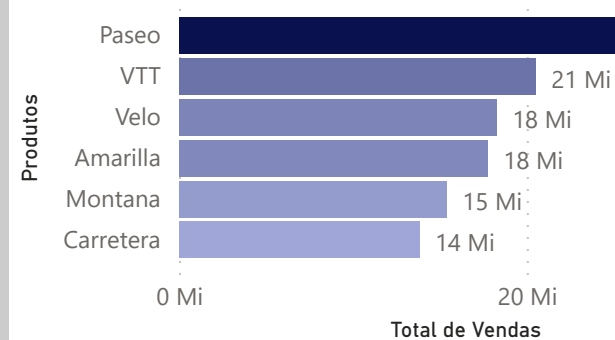
Vendas por Segmento

Bar Chart

Pie Chart



Vendas por Produto



Vendas por Países

Map Chart

Funnel Chart



Report de Lucro Detalhado

2013

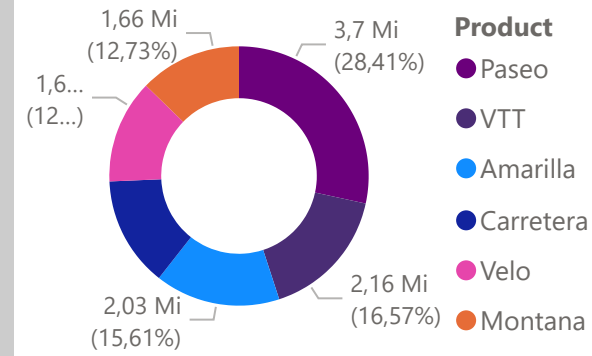
2014

Ano
2014


Country

Soma de Profit
13.015.237,75**2014**
13.015.237,75Canada
2.725.557,11France
2.969.688,61Germany
2.562.169,35Mexico
2.314.852,85United States of ...
2.442.969,84

Lucro por Produto



Lucro por Segmento



Lucro por Trimestre

● Aumentar ● Diminuir ● Total

