

Credit Card Transaction Report

Q2 Q3 Q1 Q4

Week_Start_Date
All

Revenue
55.3M

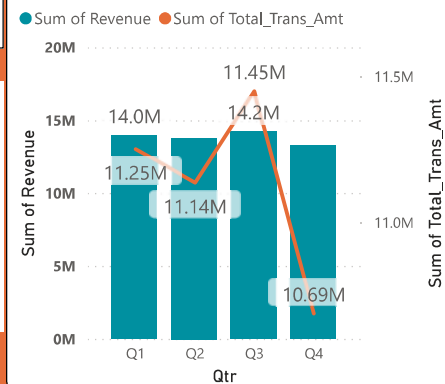
Interest Earned
7.8M

Transaction Amt
44.5M

No of Transactions
655.7K

Card_Category	Sum of Revenue	Sum of Total_Trans_Amt	Sum of Interest_Earned
Blue	46,139,397.74	36957875.0	6,495,887.74
Silver	5,586,332.28	4586746.0	812,081.28
Gold	2,454,072.16	2024078.0	373,784.16
Platinum	1,135,608.05	953314.0	161,629.05
Total	55,315,410.23	44522013.0	7,843,382.23

QTR Revenue and Total Trans Amt

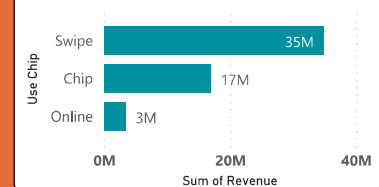


F M

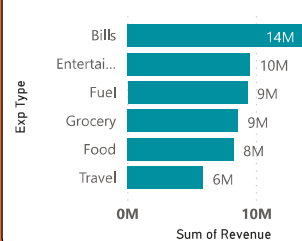
(Blank) Silver Blue Gold Platin...

Low Middle High

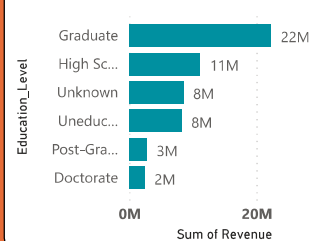
Revenue by Card Use



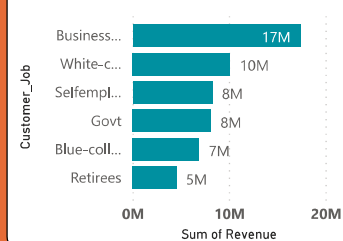
Revenue by Expenditure Type



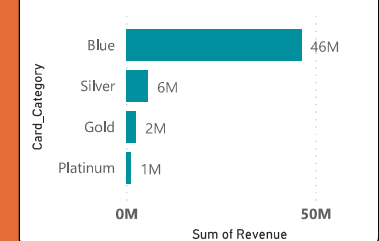
Revenue by Education Level



Revenue by Customer Job



Revenue by Card Category



Credit Card Customer Report

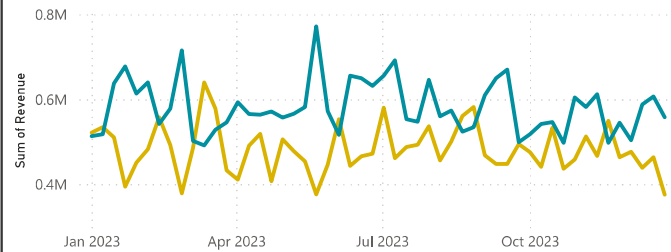
Revenue
55.3M

Interest Earned
7.8M

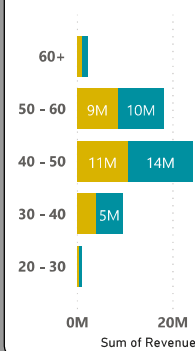
Income
587.6M

CSS
3.19

Revenue by Week



Revenue by Age Group



M 30.22M
F 25.09M

Week_Start_Date

All

(Blank) Silver Blue Gold Platin...

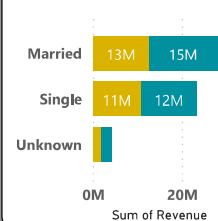
(Blank) Swipe Online Chip

Customer_Job	Sum of Revenue	Sum of Interest_Earned	Sum of Income
Businessman	17,387,832.31	2,539,390.31	190350431.0
White-collar	10,114,655.93	1,441,073.93	105618475.0
Selfemployeed	8,261,757.81	1,119,741.81	77659931.0
Govt	8,111,701.37	1,160,016.37	90834727.0
Blue-collar	6,904,278.57	952,800.57	73516911.0
Retirees	4,535,184.24	630,359.24	49619308.0
Total	55,315,410.23	7,843,382.23	587599783.0

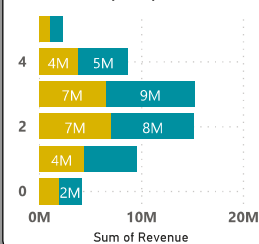
Revenue by Income



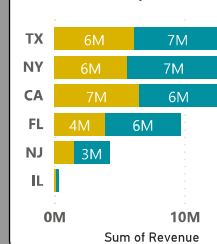
Revenue by Marital Status



Revenue by Dependents



Revenue -Top 6 States



Revenue by Education

