

User Manual

Registration and Login

MY BHARAT PORTAL- YUVA PORTAL REGISTRATION

Table of Contents

1. SUMMARY	3
2. YUVA - (NSS Volunteer/Student) Registration and Login	3

FOR NSS VOLUNTEERS & ALL STUDENTS OF COLLEGES & JUNIOR COLLEGES /HIGHER SECONDARY

1. SUMMARY

This user manual explains the overall registration and Login process of Verifiers and Yuva. There are different types of Verifiers and Yuva. ALL STUDENTS WILL HAVE TO REGISTER AS YUVA

1. Yuva

- NSS
- Others Please go through the steps below for more details on registration and login flows.

2. YUVA – Registration and Login (NSS Volunteer /Student)

To Sign In/Sign up to Yuva Platform as a YUVA, perform the following steps:

1. Open the YUVA URL <https://mybharat.gov.in> (<https://yuva.gov.in/>) in web browser.
2. Click the **Register** drop-down at the top right-corner of the Yuva home page and then choose the '**YUVA**' option from the list to directly register to the platform as a Yuva. The *Sign-Up* screen appears.
3. Enter your Aadhaar Number in the **Enter Aadhaar Number** field and then click the **Next** button. A pop-up appears where you need to enter OTP that has been sent to your Aadhaar registered Mobile number.
4. Enter OTP that you have received on your registered mobile number in the **Enter OTP** field and then click the **Continue** button.

Note: Click the [Resend OTP](#) link to get new OTP on your registered mobile number in case you don't receive OTP on time due network connectivity issues or other reasons.

5. On successful validation of OTP, the Yuva portal displays Register Page where we must provide the Yuva Details as below:

6. There are different Yuva Types

- a. NSS – **All students shall select NSS for Registration**
- b. NCC
- c. NYKS
- d. Others

Students shall Select NSS for Registration

7. If the user selects **Yuva Type** as **NSS**, then the below details will be displayed:

- Select the **Yuva Type** as **NSS**
- Enter the **Name** in the Name field.
- Select the **Date of Birth** in the Date Month and Year fields.
- Select the **Gender**.
- Enter the **State details** in the State field.
- Enter the **District details** in the district field.
- Enter the **Email address** in the Email Field.
- Enter or Select the **Area of Interest**.
- **University/College Students shall select the Highest Qualification from the dropdown Graduation-Appearing.**
- **Enter the Institution Type “College”. Select the same College Name which your NSSPO has selected during his Registration.**

- Junior College/Plus two Volunteers/ Students shall Select Intermediate/12th /11th as Higher Qualification – shall select Appearing.
- Enter the Institution Name in the Field (to be taken/selected from dropdown) Select the same Institution Name which your NSSPO has selected during his Registration.
- Enter the **Mobile Number** in the Mobile Field.
- Enter the **Pin code**.
- After providing all details, select **I agree to T&C to be part of YUVA** check box and then click the **Submit** button.

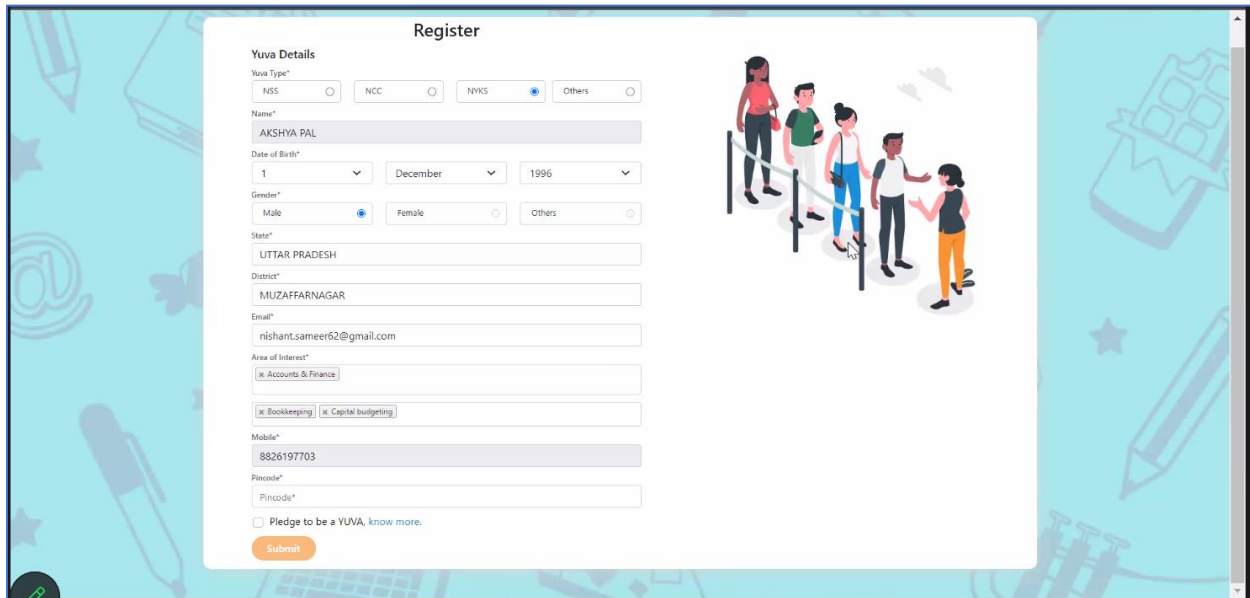
Note: Fields marked with an asterisk (*) are mandatory and must be filled in to complete the Verifier registration process.

8. If the user selects **Yuva Type** as **NSS/Others**, then the below details will be displayed

- Select the **Yuva Type** as **NSS**
- Enter the **Name** in the Name field.
- Select the **Date of Birth** in the Date Month and Year fields.
- Select the **Gender**.
- Enter the **State details** in the State field.
- Enter the **District details** in the District field.
- Enter the **Email address** in the Email Field.
- Enter or Select the **Area of Interest**.
- Enter the **Mobile Number** in the Mobile Field.

- Enter the **Pincode**.
- After providing all details, select **I agree to T&C to be part of YUVA** check box and then click the **Submit** button.

Note: Fields marked with an asterisk (*) are mandatory and must be filled in to complete the Verifier registration process.



Register

Yuva Details

Yuva Type* ☐ NSS ☐ NCC ☒ NYKS ☐ Others

Name* AKSHYA PAL

Date of Birth* 1 December 1996

Gender* ☒ Male ☐ Female ☐ Others

State* UTTAR PRADESH

District* MUZAFFARNAGAR

Email* nishant.sameer62@gmail.com

Area of Interest* ☒ Accounts & Finance ☐ Bookkeeping ☐ Capital budgeting

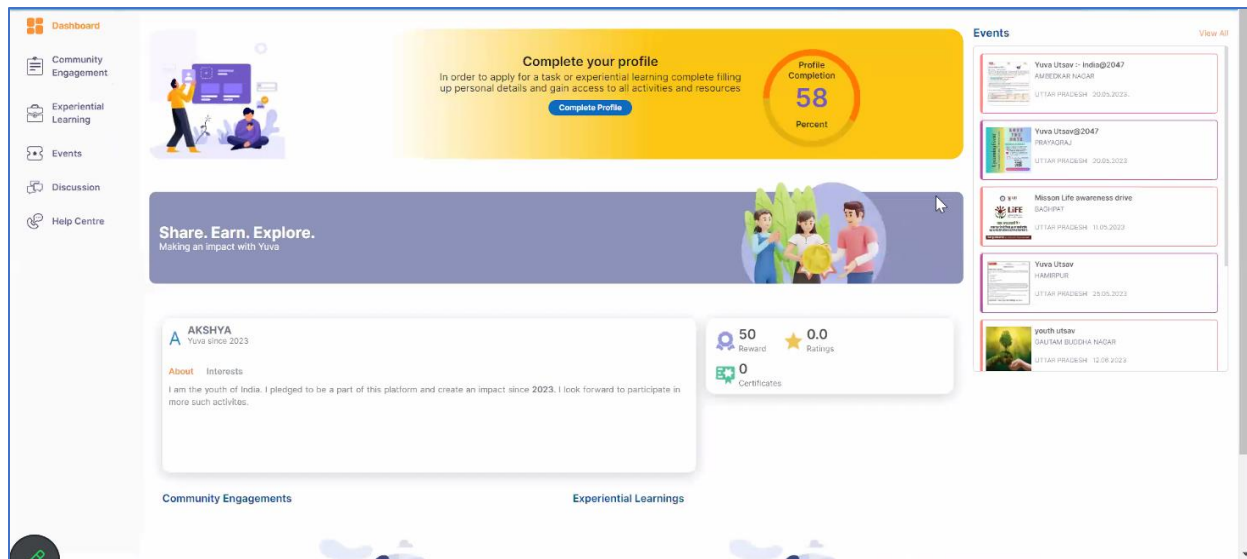
Mobile* 8826197703

Pincode*
 Pincode*

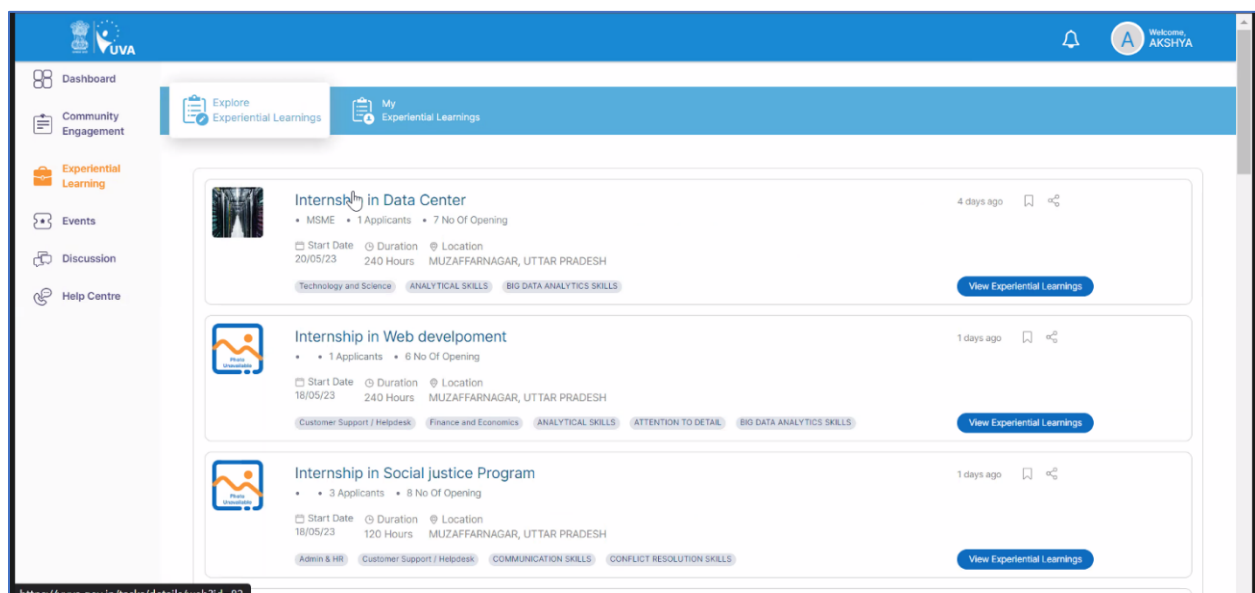
☐ Pledge to be a YUVA, know more.

Submit

- Once the User clicks on Submit then, You are taken to the Yuva Dashboard screen that provides an option to complete your profile and the list of menus on which you have access and in the left side of the screen.
- The Logged in Yuva is also displayed with the available Events on the right side of the screen and is also displayed with the Rewards earned, Ratings and Certificates received count.



10. The logged in Yuva clicks on Experiential Learning section he is displayed with 2 sections there “Explore - Experiential Learnings” and My – Experiential Learnings”.



11. When the User clicks on “Explore” then the list of experiential learnings available will be displayed. If the user clicks on “My” then the list of experiential learnings which the Yuva has enrolled in or shown interest in will be Displayed.

Welcome to

MY भारत

MERA YUVA BHARAT

MERA YUVA BHARAT

An initiative with focus on Youth Led Development in India

Dept. of Youth Affairs, Min. of YAS | Digital India Corporation, MeitY

Getting Started with MERA YUVA BHARAT



Click on "GetStarted" Button



www.mybharat.gov.in

Navigating to Youth Registration



Click on "Youth"

www.mybharat.gov.in

Registration Using Mobile Number

www.mybharat.gov.in

Step 1 Opting for “Mobile Number”



सुन सचिवा
युव सचिवा
MINISTRY OF
YOUTH AFFAIRS
AND SPORTS



Click on “Registration with
Mobile Number” Button

The screenshot shows the 'Youth Registration' page. At the top, it says 'Youth Registration' and provides a brief introduction about the platform. Below this, there are two main registration options: 'Register with Mobile Number' (highlighted with a blue button and a hand cursor) and 'OR Register with Email ID'. There are also two side-by-side options: 'Are you a Business or Youth Club or NGO? Register as Partner' and 'Are you a DYO or NSS Program Officer? Register as Verifier'. At the bottom, there is a link for 'Existing user? Login'.

www.mybharat.gov.in

Step 2 Enter Mobile no. & Generating OTP



सुन सचिवा
युव सचिवा
MINISTRY OF
YOUTH AFFAIRS
AND SPORTS



1. Enter your Mobile Number
2. Click on “Generate OTP”

The screenshot shows the 'Sign up' form. It has a header with 'Mati Pehchaan' and 'G20'. The form fields include: 'Mobile Number' (with the number 9773775811 entered), 'Generate OTP' (a blue button with a hand cursor), 'Full Name*', 'Date of Birth' (with dropdowns for dd, mm, and yyyy), and 'Select Gender*'. There is a checkbox for 'I consent to terms of use.' and a 'Verify' button. At the bottom, there is a link for 'Sign in to an existing account'.

www.mybharat.gov.in

Step 3 Verify OTP



समृद्धि
विकास
युवा
विभाग
MINISTRY OF
YOUTH AFFAIRS
AND SPORTS



1. Enter the OTP
2. Click on "Verify OTP" Button

9971711536

Meripehchaan has sent you an OTP to your registered mobile (xxxxxx1536). OTP will be valid for 10 Minutes.

Enter OTP*

Resend OTP in 01:52

Verify OTP

www.mybharat.gov.in

Step 4 Enter your Details & Verify



समृद्धि
विकास
युवा
विभाग
MINISTRY OF
YOUTH AFFAIRS
AND SPORTS



1. Enter Your Details
2. Check the "Terms of Use" Box
3. Click "Verify" Button

☐ I consent to terms of use. → ☒ I consent to terms of use.

Sign up for DigiLocker

9971711536 ✓

Full Name*

Date of Birth dd* mm* yyyy*

Select Gender*

Username*

PN*

Confirm PN*

☐ I consent to terms of use.

Verify

www.mybharat.gov.in

Registration Successful

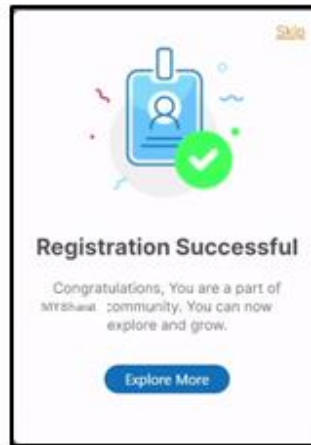


युवा सचिवालय
युव सचिवालय
MINISTRY OF
YOUTH AFFAIRS
AND SPORTS



Congratulations!

You have been successfully
registered.



www.mybharat.gov.in



युवा सचिवालय
युव सचिवालय
MINISTRY OF
YOUTH AFFAIRS
AND SPORTS



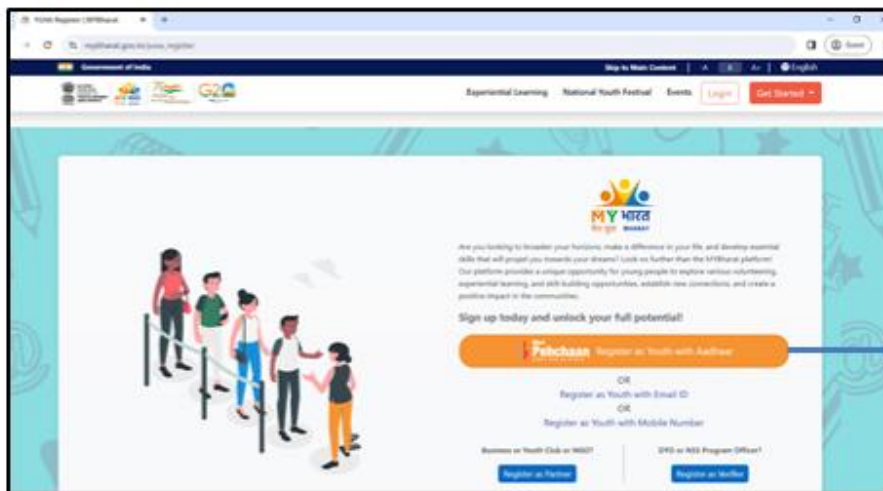
Register as Youth Using Aadhaar Number

www.mybharat.gov.in

Step 1 Register as Youth with Aadhaar



सुशसन
सर्व सभ सभ
MINISTRY OF
YOUTH AFFAIRS
AND SPORTS



Click on "Register as Youth with Aadhaar"

www.mybharat.gov.in

Step 2 Enter Aadhaar Number



सुशसन
सर्व सभ सभ
MINISTRY OF
YOUTH AFFAIRS
AND SPORTS



Please Note: Phone number must be linked with Aadhaar number

www.mybharat.gov.in

Step 3 Enter the OTP



युवा सचिवालय
युव सौजन्य
MINISTRY OF
YOUTH AFFAIRS
AND SPORTS



Enter received OTP and
click on "Continue"

www.mybharat.gov.in

Step 4 Enter Yuva Details



युवा सचिवालय
युव सौजन्य
MINISTRY OF
YOUTH AFFAIRS
AND SPORTS



- Fill in all the Required Details.
- All mandatory fields are marked with *
- Click "Submit"

Please note * "Block" details would also be required.
"Block" field is to be added soon in this form.

www.mybharat.gov.in

Step 5 Provide the Consent



युवा भारता
सबके साथ
MINISTRY OF
YOUTH AFFAIRS
AND SPORTS



consent.digilocker.gov.in

consent.digilocker.gov.in/app_id=1152CCME&pet=ny6wAXOUY1QLCh6GoX5Lr7N8mp2C8gh1WYOMQAMF5G2uMT02pMFMUJNDKJOGSd0ayh0B8WQL...

DigiLocker

Please provide your consent to share the following with **MY Bharat**:

- Profile Information**
Name, Date of Birth, Gender
- Consent validity date (Today + 30 days)**
28-November-2023
- Purpose**
KYC

Consent validity is subject to applicable laws.
By clicking 'Allow', you are giving consent to share with **MY Bharat**.

Click on "Allow" to share your details with MY Bharat

www.mybharat.gov.in

Registration Successful

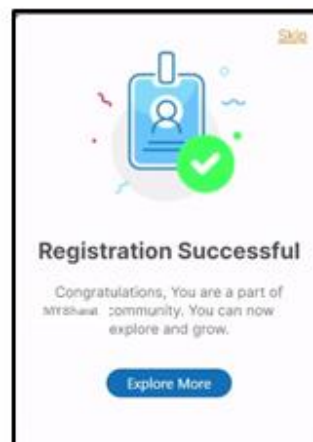


युवा भारता
सबके साथ
MINISTRY OF
YOUTH AFFAIRS
AND SPORTS



Congratulations!

You have been successfully registered.

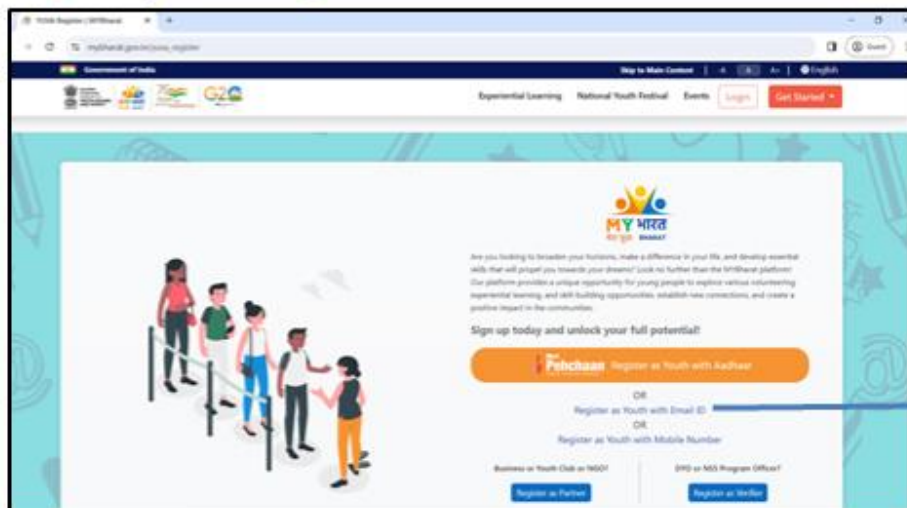


www.mybharat.gov.in

Register as Youth Using Email ID

www.mybharat.gov.in

Step 1 Opt for Register with Email ID



Click on "Register as
Youth with Email ID"

www.mybharat.gov.in

Step 2 Sign up and Generate OTP



सूचना विभाग
युवा विभाग
MINISTRY OF
YOUTH AFFAIRS
AND SPORTS



Meri Pehchaan G20
NATIONAL SINGLE SIGN ON

Sign up

Email Address*

Generate OTP

Full Name*

Date of Birth dd* mm* yyyy*

Select Gender*

☐ I consent to terms of use

Verify

Sign in to an existing account

Meripehchaan has sent you an OTP to your email (mxxxxxxx@gmail.com). OTP will be valid for 10 Minutes.

Enter OTP*

Verify OTP

Resend OTP in 01:35

- Enter Email ID
- Click on Generate OTP
- Enter the received OTP
- Click on Verify OTP

www.mybharat.gov.in

Step 3 Enter Personal Details and Verify



सूचना विभाग
युवा विभाग
MINISTRY OF
YOUTH AFFAIRS
AND SPORTS



Meri Pehchaan G20
NATIONAL SINGLE SIGN ON

Sign up

mandamaurya@gmail.com ✓

Full Name*

Date of Birth dd* mm* yyyy*

Select Gender*

☐ I consent to terms of use

Verify

Sign in to an existing account

Post OTP verification, Enter the following details:

- Full Name
- Date of Birth
- Gender
- Check the "T&C consent" box
- Click "Verify" Button

☐ I consent to terms of use. → ☒ I consent to terms of use.

www.mybharat.gov.in

Step 4 Providing the Consent



युवा सशक्तिकरण
MINISTRY OF
YOUTH AFFAIRS
AND SPORTS



The screenshot shows the DigiLocker app's consent screen. At the top, there's a header with the DigiLocker logo and a green shield icon. Below the header, the text reads: "Please provide your consent to share the following with YUVA:". There are three sections: 1. "Profile information" with a person icon and the text "Name, Date of Birth, Gender". 2. "Consent validity date (Today + 30 days)" with a calendar icon and the date "26-November-2023", followed by an "Edit" link with a pencil icon. 3. "Purpose" with a document icon and the text "KYC". Below these sections, a disclaimer states: "Consent validity is subject to applicable laws. By clicking 'Allow', you are giving consent to share with YUVA." At the bottom, there are two buttons: "Deny" and "Allow". A blue arrow points from the "Allow" button to the right, towards the explanatory text.

Complete the KYC by clicking the "Allow" Button.

www.mybharat.gov.in

Registration Successful

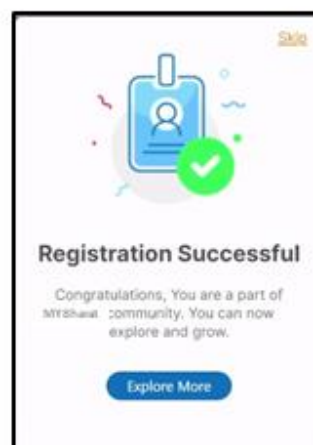


युवा सशक्तिकरण
MINISTRY OF
YOUTH AFFAIRS
AND SPORTS



Congratulations!

You have been successfully registered.



www.mybharat.gov.in

THANK YOU

Welcome to

MY भारत

MEERA YUVA BHARAT

MEERA YUVA BHARAT

An initiative with focus on Youth Led Development in India

Dept. of Youth Affairs, Min. of YAS | Digital India Corporation, MeitY

Youth Login Process

www.mybharat.gov.in

Navigate to Login Page



Click on "Login" Button



www.mybharat.gov.in

Login Using Mobile Number

www.mybharat.gov.in

Step 1 Enter Mobile Number



सुन सचिव
श्री श्री मंत्रालय
युवा मामलों
और खेल



- Enter your registered Mobile Number
- Check the box "PIN less Authentication"
- Check the box "Terms of Use"
- Click "Sign In"

Mobile Username Others

Mobile*

PIN*

☒ PIN less authentication

☒ I consent to terms of use

[Forgot security PIN?](#)

Mobile Username Others

Mobile*

☒ PIN less authentication

☒ I consent to terms of use

Meri Pehchaan G20

NATIONAL SINGLE SIGN-ON

Sign In to your account

Mobile Username Email Others

Mobile*

Phone number should be 10 digit number.

☒ PIN less authentication

☒ I consent to terms of use.

Sign In

[Return to VVA](#)

www.mybharat.gov.in

Step 2 Enter the OTP



सुन सचिव
श्री श्री मंत्रालय
युवा मामलों
और खेल



- Enter the OTP
- Click "Sign In" again

Meri Pehchaan G20

NATIONAL SINGLE SIGN-ON

Verify OTP

An OTP is sent to your registered mobile (xxxxxx5811).
OTP will be valid for 10 Minutes.

Enter OTP*

Resend OTP in 00:58

Sign In

www.mybharat.gov.in

Step 3 Provide the Consent



युवा सचिवालय
युवा सचिवालय
MINISTRY OF
YOUTH AFFAIRS
AND SPORTS



Click on "Allow"

The screenshot shows a DigiLocker consent interface. At the top, it says 'Please provide your consent to share the following with MYBharat:'. Below this, there are three sections: 'Profile information' (Name, Date of Birth, Gender), 'Consent validity date' (Today + 30 days, 29-November-2023, with an 'Edit' link), and 'Purpose' (KYC). At the bottom, there is a note: 'Consent validity is subject to applicable laws. By clicking 'Allow', you are giving consent to share with MYBharat.' and two buttons: 'Deny' and 'Allow'.

www.mybharat.gov.in

Successfully Logged In




युवा सचिवालय
युवा सचिवालय
MINISTRY OF
YOUTH AFFAIRS
AND SPORTS



Congratulations!

You've successfully logged into the Mera Yuva Bharat portal.



www.mybharat.gov.in

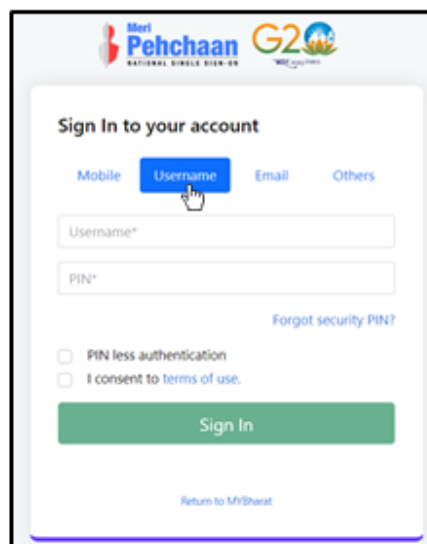


Login Using Username & PIN

www.mybharat.gov.in

Step 1 Select Username

To Sign in with username select the "Username" as shown in image.



The screenshot shows the login interface for the Meri Pehchaan G20 portal. At the top, there are logos for 'Meri Pehchaan' and 'G20'. Below the logos, the heading 'Sign In to your account' is displayed. There are four tabs: 'Mobile', 'Username' (which is highlighted with a blue background and a mouse cursor), 'Email', and 'Others'. Below the tabs, there are two input fields: 'Username*' and 'PIN*'. To the right of the PIN field is a link that says 'Forgot security PIN?'. Below the input fields, there are two checkboxes: 'PIN less authentication' and 'I consent to terms of use.'. At the bottom of the form is a large green button labeled 'Sign In'. Below the button is a link that says 'Return to MyBharat'.

www.mybharat.gov.in

Step 2 Enter Username & PIN



युवा भारता
मेरा युवा
MINISTRY OF
YOUTH AFFAIRS
AND SPORTS



- Enter your Username* & PIN*
- Check the Consent Box
- Click "Sign In"

☐ I consent to terms of use. → ☒ I consent to terms of use.

Sign In to your account

Mobile Username Email Others

Username*

PIN*

[Forgot security PIN?](#)

☐ PIN less authentication

☐ I consent to terms of use.

[Sign In](#)

[Return to MYBharat](#)

www.mybharat.gov.in

Successfully Logged In




युवा भारता
मेरा युवा
MINISTRY OF
YOUTH AFFAIRS
AND SPORTS



Congratulations!

You've successfully logged into the Mera Yuva Bharat portal.



www.mybharat.gov.in

Login Using Email

www.mybharat.gov.in

Step 1 Select Email

To Sign in with Email select the
"Email" as shown in image.

Sign In to your account

[Mobile](#) [Username](#) [Email](#) [Others](#)

Email*

☒ PIN less authentication

☐ I consent to [terms of use](#).

Sign In

[Return to MyBharat](#)

www.mybharat.gov.in

Step 2 Enter Email ID



सुन वरिष्ठान
एवं विन वरिष्ठान
MINISTRY OF
YOUTH AFFAIRS
AND SPORTS



- Enter your Registered Email Id
- Click "Sign In"

☐ I consent to terms of use. → ☒ I consent to terms of use.

Meri Pehchaan G20
NATIONAL SINGLE SIGN-ON

Sign In to your account

Mobile Username **Email** Others

example@gmail.com

☒ PIN less authentication
☐ I consent to terms of use.

Sign In

Return to MyBharat

www.mybharat.gov.in

Step 3 Enter OTP & Sign In



सुन वरिष्ठान
एवं विन वरिष्ठान
MINISTRY OF
YOUTH AFFAIRS
AND SPORTS



- Enter the OTP
- Click "Sign In" again

Meri Pehchaan G20
NATIONAL SINGLE SIGN-ON

Verify OTP

Meripehchaan has sent you an OTP to your email (ak00000dc@gmail.com). OTP will be valid for 10 Minutes.

Enter OTP*

Resend OTP in 00:57

Sign In

www.mybharat.gov.in

Successfully Logged In




सूचना
विभाग
MINISTRY OF
YOUTH AFFAIRS
AND SPORTS



Congratulations!

You've successfully logged into
the Mera Yuva Bharat portal.



www.merayuvabharat.gov.in

THANK YOU