





DR0




microaneurysm



retinal hemorrhage




DR1




microaneurysm




DR2



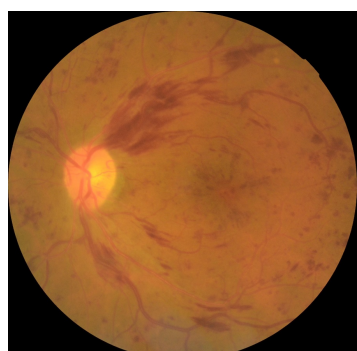
microaneurysm




retinal hemorrhage




hard exudate



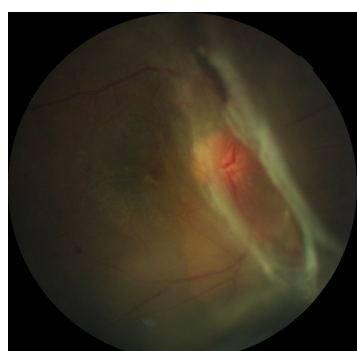
DR3




microaneurysm




retinal hemorrhage




DR4




microaneurysm



retinal hemorrhage



neovascularization



vitreous hemorrhage



fibrous proliferation