

Cucumber Report

Nov 17, 2023, 9:54:09 PM

Start : Nov 17, 9:54:08.395 PM

End : Nov 17, 9:54:08.416 PM

Duration : 0.021 s

Features

Scenarios

Steps

PASSED - 1
FAILED - 0
SKIPPED - 0

PASSED - 1
FAILED - 0
SKIPPED - 0

PASSED - 10
FAILED - 0
SKIPPED - 0



Feature		Scenario				Step			
Name	Duration	T	P	F	S	T	P	F	S
<u>Admin Actions</u>	0.021 s	1	1	0	0	10	10	0	0

<i>Tag</i>	<i>Scenario</i>				<i>Feature</i>			
<i>Name</i>	<i>T</i>	<i>P</i>	<i>F</i>	<i>S</i>	<i>T</i>	<i>P</i>	<i>F</i>	<i>S</i>
@E2ETEST	1	1	0	0	1	1	0	0


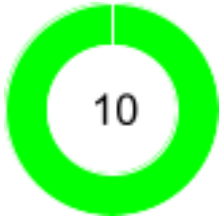


#	Feature Name	T	P	F	S	Duration
1	<u>Admin Actions</u>	1	1	0	0	0.021 s

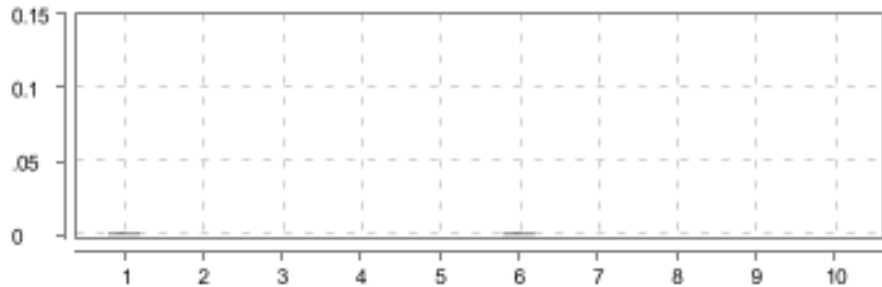
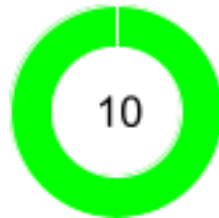


#	Feature Name	Scenario Name	T	P	F	S	Duration
1	<u>Admin Actions</u>	<u>Perform Addition of new user</u>	10	10	0	0	0.015 s

Admin Actions

PASSED	DURATION - 0.021 s	Scenarios Total - 1 Pass - 1 Fail - 0 Skip - 0		Steps Total - 10 Pass - 10 Fail - 0 Skip - 0	
/ 9:54:08.395 PM // 9:54:08.416 PM /					

Perform Addition of new user

<div>PASSED</div> <div>DURATION - 0.015 s</div>		Steps	
/ 9:54:08.401 PM // 9:54:08.416 PM /		Total - 10	
Admin Actions		Pass - 10	
@E2ETEST		Fail - 0	
		Skip - 0	

#	Step / Hook Details	Status	Duration
1	Given Admin loggedIn on portal	PASSED	0.001 s
2	And Click on PIM	PASSED	0.000 s
3	Given Admin on Personnel Information Management page	PASSED	0.000 s
4	And Click on Add Employee	PASSED	0.000 s
5	And Click on Checkbox for Creating Login Details	PASSED	0.000 s
6	When Admin entered "Ryan" "Jordan" "2030" "RyanJordan" "Test@123" "Test@123" "<Status>"	PASSED	0.001 s
7	And Click Save	PASSED	0.000 s
8	Then Click on PIM Tab	PASSED	0.000 s
9	And Validate Emp Creation by Searching Employee Information with "2030" on PIM	PASSED	0.000 s
10	And Perform Logout	PASSED	0.000 s