

# Car Sales Overview

## Sales Insight

Manu

Overview

Details

Body Style

All

Dealer\_Na...

All

Transmissi...

All

Engine

All

YTD Total Sales

\$70.8M

23.6%

YTD Avg Price

(\$0.22K)

-0.79%

YTD Cars Sold

2.62K

24.57%

\$371.2M

MTD Total Sales : \$54.28M

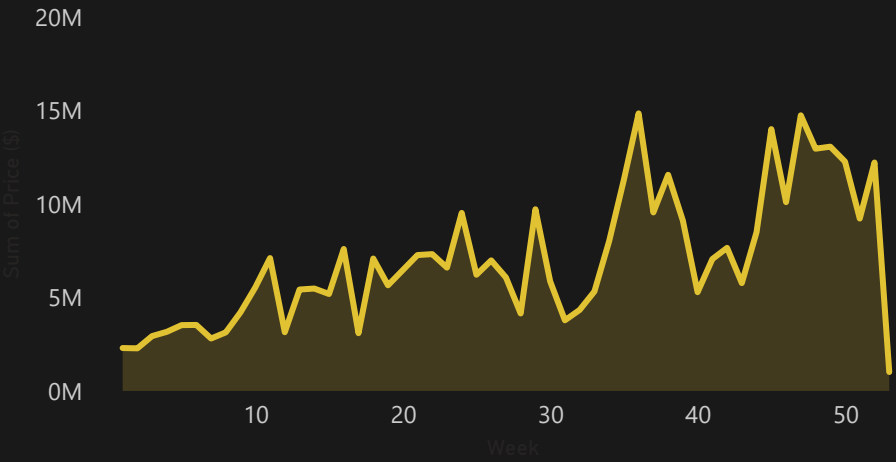
\$28.0K

MTD Avg Price : \$28.26K

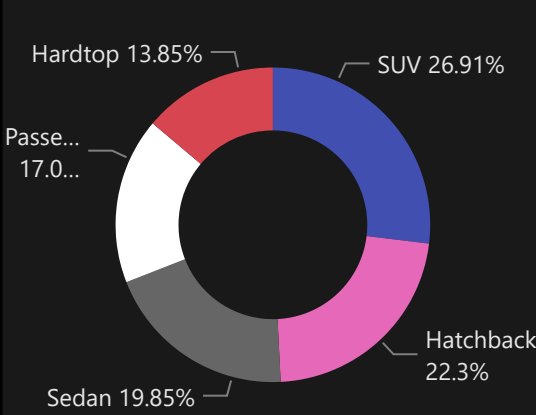
13.3K

MTD Cars Sold : \$1.92K

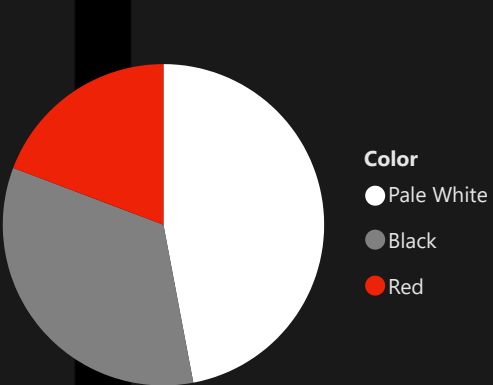
YTD Weekly Trend



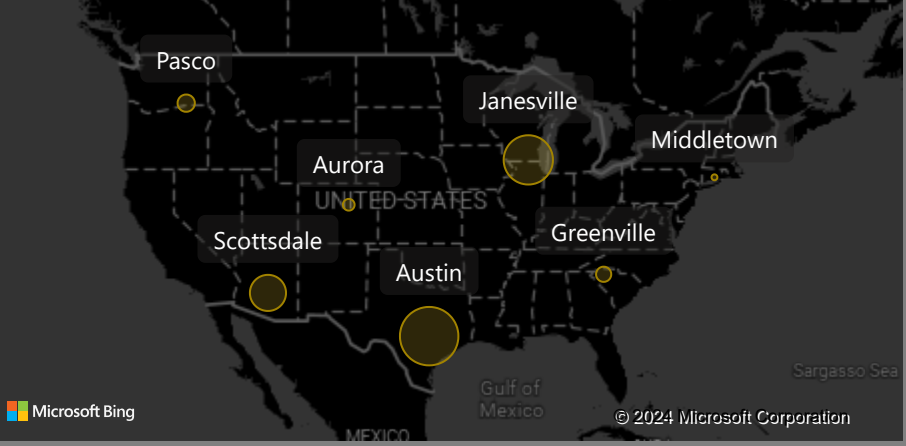
YTD Total Sales by Body Style



YTD Total Sales by Color



YTD Cars Sold by Dealer\_Region



Company Wise Sales Trend

Company	YTD Avg Price	YTD Cars Sold	YTD Total Sales	%GT	YTD Total Sales
Acura	\$24.9K	376.0	\$9.3M	2.52%	
BMW	\$25.7K	445.0	\$11.4M	3.08%	
Cadillac	\$42.2K	363.0	\$15.3M	4.13%	
Chrysler	\$25.9K	618.0	\$16.0M	4.31%	
Ford	\$28.7K	886.0	\$25.4M	6.85%	