

# Coffee Shop Sales

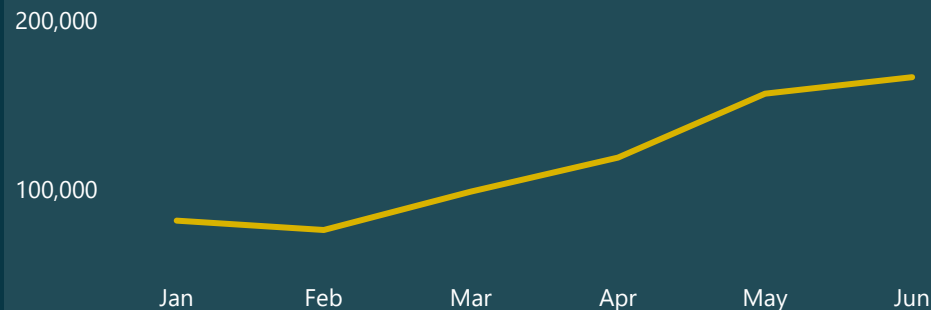
Store Location

Astoria


Hell's Kitchen

Lower Manhattan

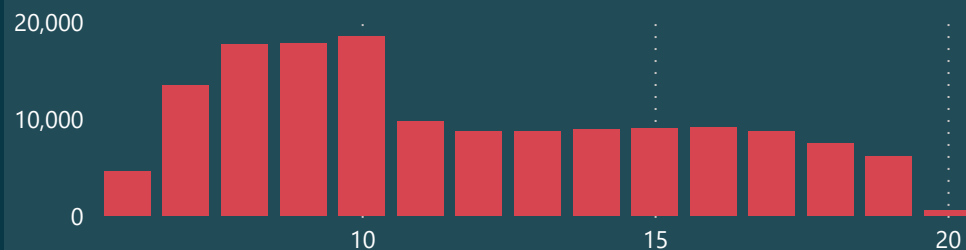
## Revenue by Month



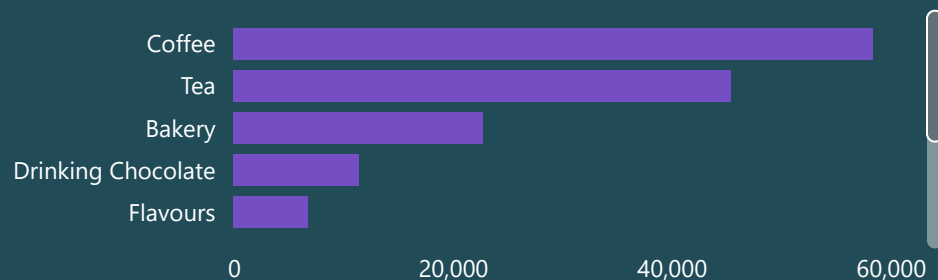
## Number of trasactions by Day of week



## Number of trasactions by Hour



## Number of trasactions by product\_category



product_type	Number of trasactions	Total Revenue
--------------	-----------------------	---------------

Barista Espresso	16,403	91,406.20
Brewed Chai tea	17,183	77,081.95
Hot chocolate	11,468	72,416.00
Gourmet brewed coffee	16,912	70,034.60
Brewed Black tea	11,350	47,932.00
Brewed herbal tea	11,245	47,539.50
Premium brewed coffee	8,135	38,781.15
Organic brewed coffee	8,489	37,746.50
Scone	10,173	36,866.12
Drip coffee	8,477	31,984.00
Pastry	6,912	25,655.99
Brewed Green tea	5,671	23,852.50
Biscotti	5,711	19,793.53
Regular syrup	4,979	6,084.80
Sugar free syrup	1,811	2,324.00
<b>Total</b>	<b>144,919</b>	<b>629,498.84</b>