

Credit Card Transection Report

Revenue

\$55M

Interest

\$8M

Transection

656K

Amount

\$44.52M

Platinum

Gold

Silver

Blue

Week_Start_Date

All

M

F

High

Mid

Low

Q3

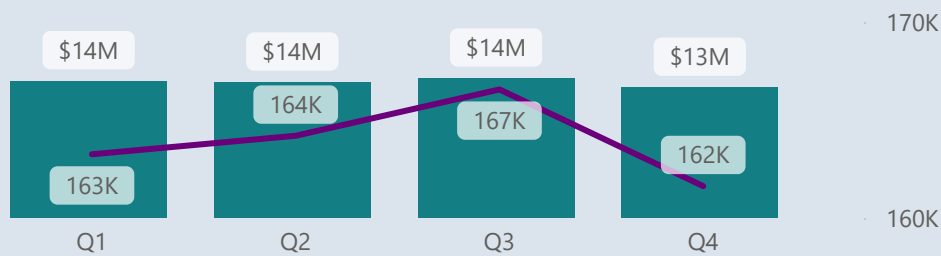
Q1

Q2

Q4

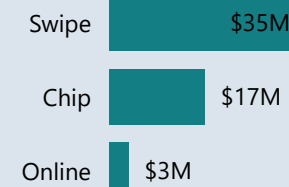
Revenue and Trans_Vol by Qtr No

Sum of Revenue Sum of Total_Trans_Vol

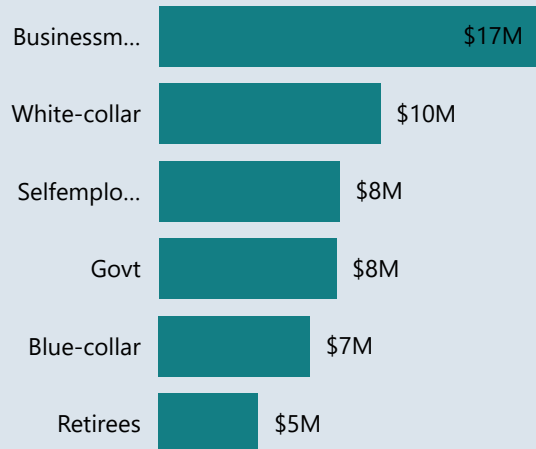


Card_Category	Sum of Revenue	Sum of Total_Trans_Amt	Sum of Interest_Earned
Blue	\$46,139,398	\$36,957,875	\$6,495,888
Gold	\$2,454,072	\$2,024,078	\$373,784
Platinum	\$1,135,608	\$953,314	\$161,629
Silver	\$5,586,332	\$4,586,746	\$812,081
Total	\$55,315,410	\$44,522,013	\$7,843,382

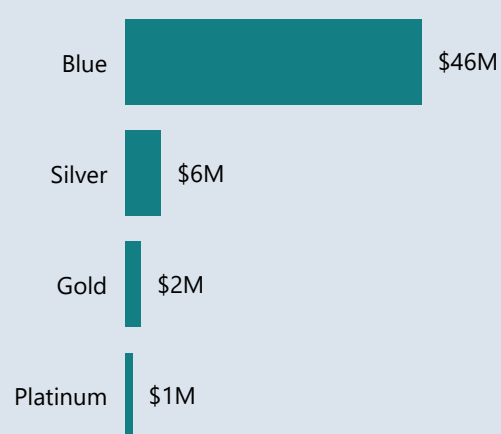
Revenue by Card category



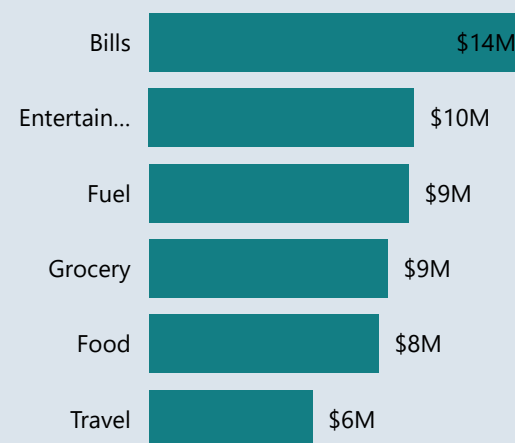
Revenue by Job Type



Revenue by Card catagory



Revenue by Exp_Type



Revenue by Education

