



Rice Sales Report



Total sales This FY
3.07bn

FY20

FY21

FY22

Oct

Nov

Dec

Jan

Feb

Mar

Apr

May

Jun

Jul

Aug

Sep

Total Sales This Month

154.34M

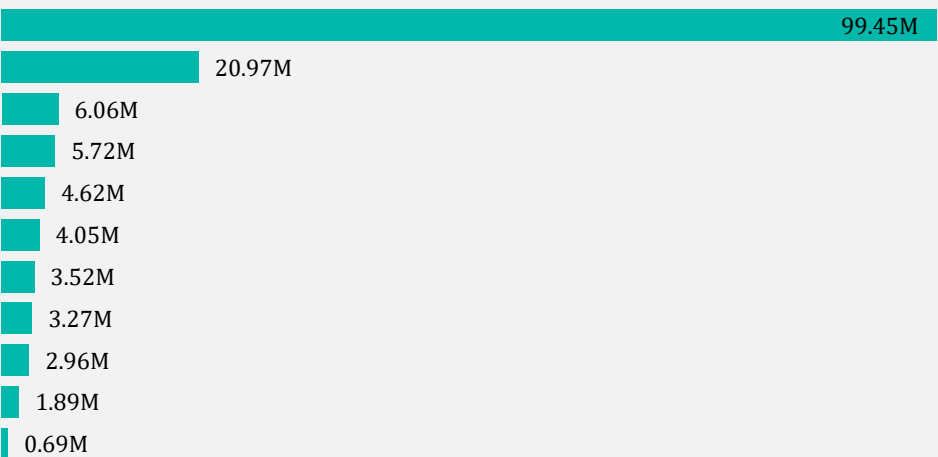
136.74M

Same Month LY Sales

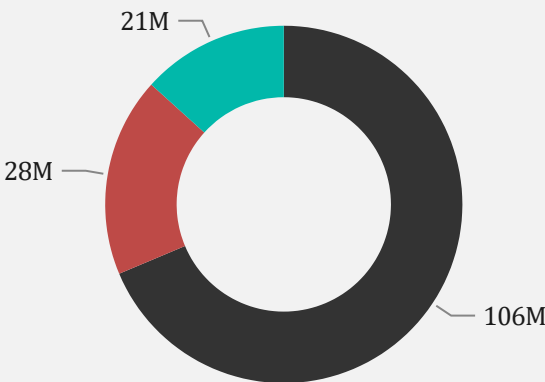
262.31M

Sales LM

Total Sales by Customer Name



Total Sales by Sale Person



By product

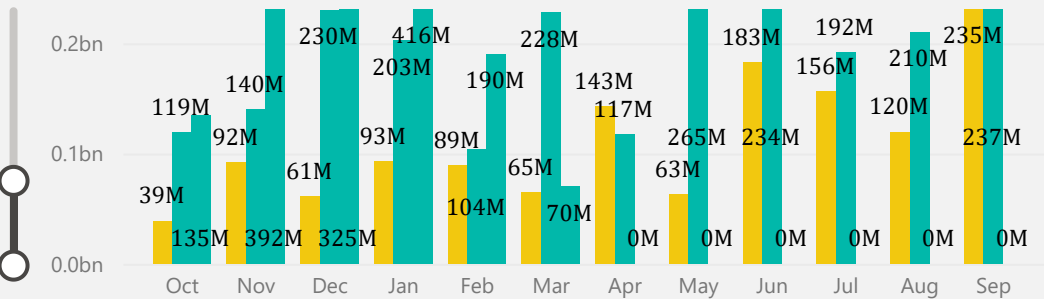
58,540,054

Head Rice

95,797,057

Last FY vs Current FY

Fiscal Year ● FY20 ● FY21 ● FY22



Article Group	Bags Sold	Tons	Sales
1121 Steam	13,055	326	43,95
1121 SG	8,951	224	24,17
1121 Rejection	7,205	180	21,26
B1	7,694	192	17,53
1121 Sella	3,357	84	10,37
Total	57,827	1,446	154,33