

HR DASHBOARD

Some Insights

Overall Employees

1470

Active Employees

1233

Associates
Degree


Bachelor's
Degree

Doctoral
Degree

High School

Master's
Degree

Prepared By
Waseem Ahmad Dar



Male

882 60%

Female

588 40%

Attrition

237

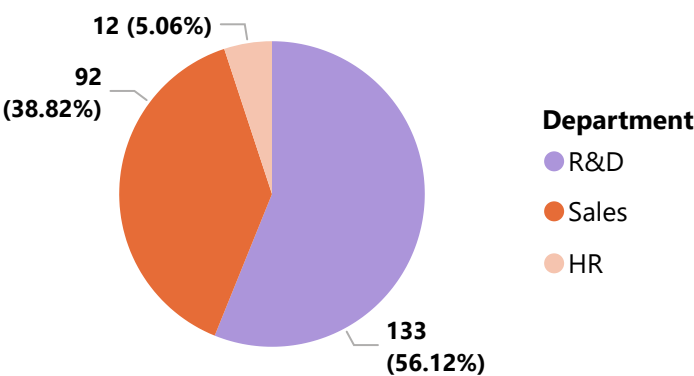
Attrition Rate

16.12%

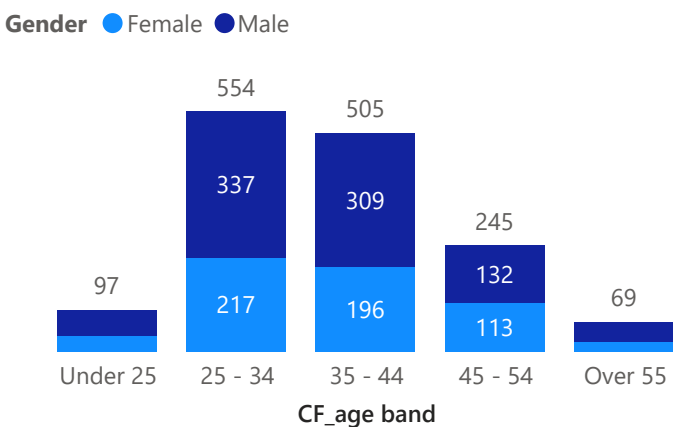
Employees Mean Age

37

Department wise Attrition



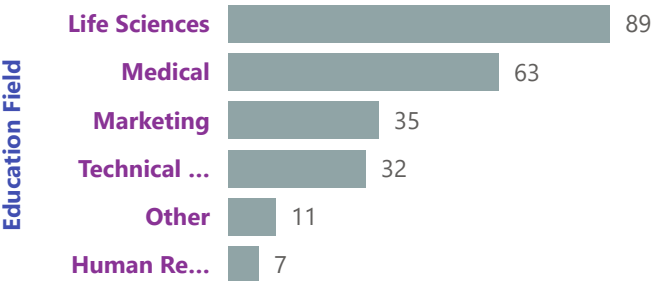
No. of Employees by Age Group



Job Satisfaction Rating

Job Role	1	2	3	4	Total
Research Director	15	16	27	22	80
Sales Representative	12	21	27	23	83
Manager	21	21	27	33	102
Healthcare Representative	26	19	43	43	131
Manufacturing Director	26	32	49	38	145
Laboratory Technician	56	48	75	80	259
Research Scientist	54	53	90	95	292
Sales Executive	69	54	91	112	326
Total	289	280	442	459	1470

Education Field Wise Attrition



Attrition Rate by Gender for Different Age Groups

