

Report Week

All

New Region

All

Country

All

Segment

All

Manufacturer

All

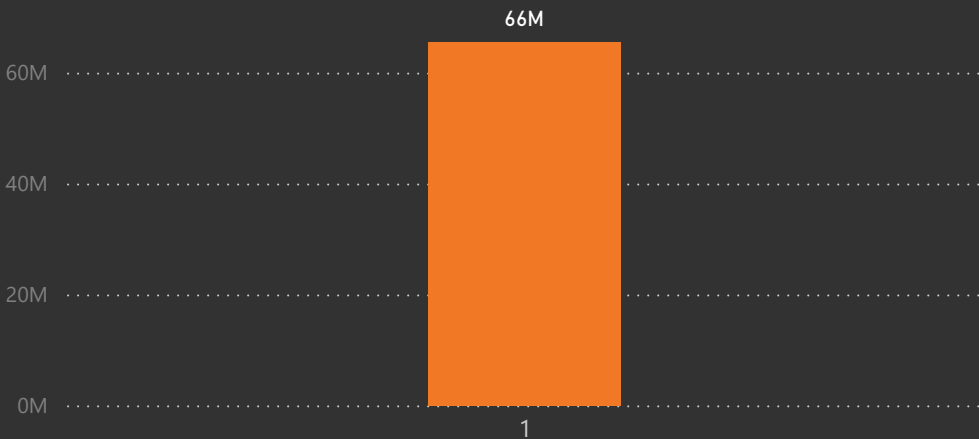
Division

All


SALES PERFORMANCE WEEKLY DASHBOARD

OverviewGranular AnalysisData Analysis

Sales not Billed Due by Report Week



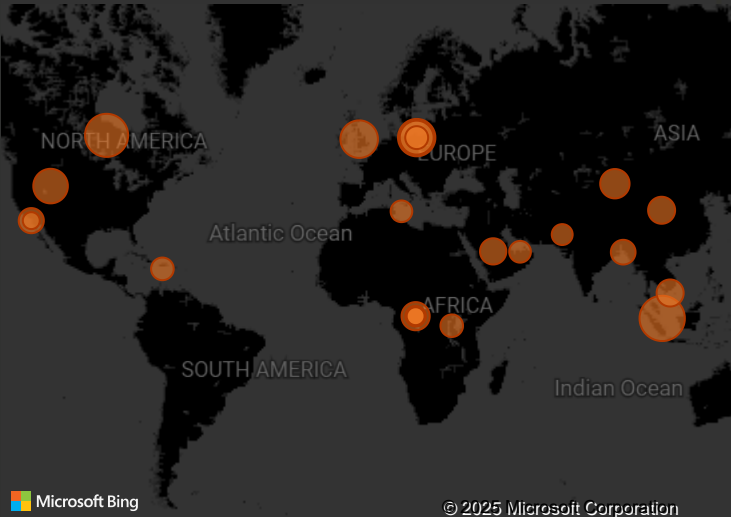
Top Customers



Ageing of Sales by Region

Country	0-7 days	8-15 days	16-30 days	>30 days
Argentina	58067	40757	46271	478638
Australia	1571252	995114	646238	4777571
Bangladesh	45024	21788	26857	84120
Belgium	547890	338257	1288634	545997
Benin	42019	29545	9734	14508
Brazil	1116367	974961	930075	966018

Sales by Cluster



Monday, April 03, 2023

Earliest Report Date

468K

Sum of Sales not Billed but Due Item Count

(Blank)

Global Unbilled Sales for Selected Week

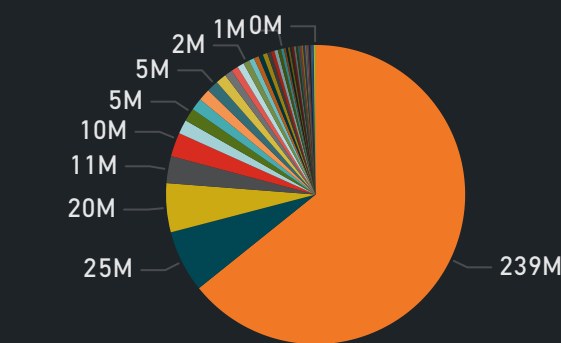
192M

Global Unbilled Sales last Week

192M

Amount Deviation From Last Week

Sales by Product Division



Sales Orga... (Blank) MLOG SG MLOG USA