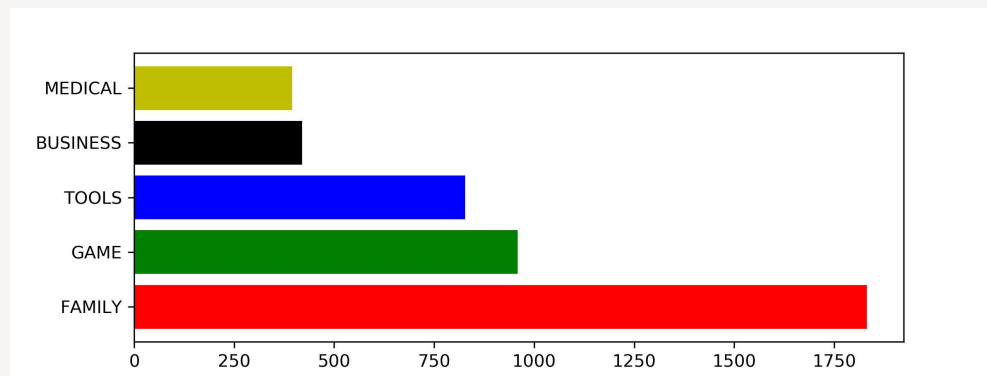


Google Play Store Analysis

Which Top 5 Categories rules in the market?



Most Category

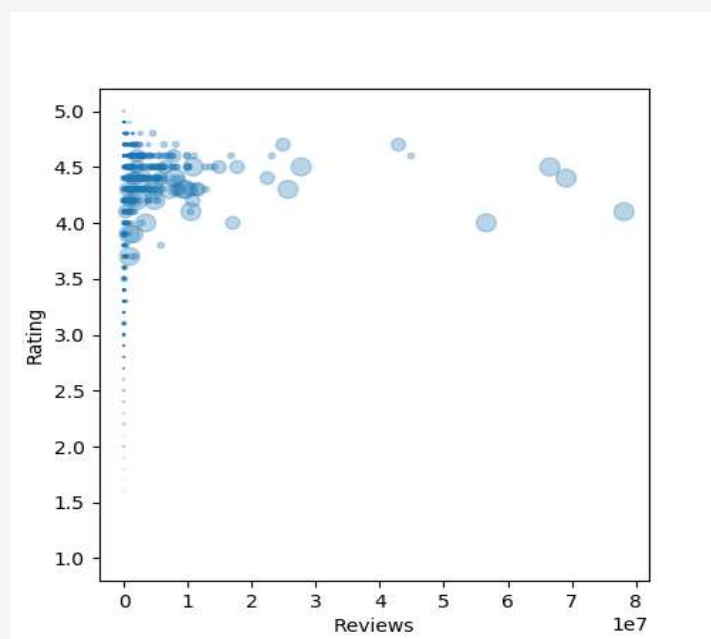
['FAMILY', 'GAME', 'TOOLS',
'BUSINESS', 'MEDICAL']



Total in Market

9659

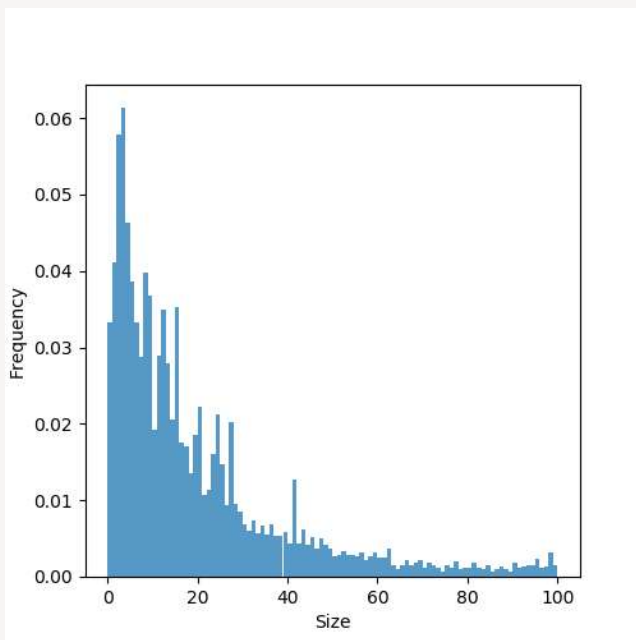
How About Distribution of Apps?



Top 10 Apps based on Reviews

	Category	App	Reviews	Rating
4328	SOCIAL	Facebook	78158306	4.1
9041	COMMUNICATION	WhatsApp Messenger	69119316	4.4
5399	SOCIAL	Instagram	66577313	4.5
6165	COMMUNICATION	Messenger – Text and Video Chat for Free	56642847	4.0
2564	GAME	Clash of Clans	44891723	4.6
2573	TOOLS	Clean Master- Space Cleaner & Antivirus	42916526	4.7
8079	GAME	Subway Surfers	27722264	4.5
9225	VIDEO_PLAYERS	YouTube	25655305	4.3
7721	TOOLS	Security Master - Antivirus, VPN, AppLock, Booster	24900999	4.7
2561	GAME	Clash Royale	23133508	4.6

Size Strategy (in Megabytes)



Price Strategy

