























JAZAN REFINERY









TOOL ROOM MANAGEMENT SYSTEM



















| S/N | Area | TRMS No. | Material No | TRMS Description | UoM | Available Qty. | Bin Loc. | Picture |
|-----|---------------|------------|-------------|--|-----|----------------|----------|---|
| 1 | JZR Tool Room | 7000114301 | 1000089506 | ADAPTER, HOSE: 2-1/2 IN OUTLET, 2-1/2 | EA | 18 | A1-S01 |  |
| 2 | JZR Tool Room | 7000122963 | 1000453413 | ADAPTER: SWING SYSTEM | EA | 5 | A1-S18 |  |
| 3 | JZR Tool Room | 7000118300 | 1000127310 | AIR MOVER: Duct , 57 SL/SEC (120 | EA | 9 | A2-S14 |  |
| 4 | JZR Tool Room | 7000118234 | 1000411730 | BAR LEVERAGE TOOL: PINCH TYPE,15.9 MM (5 | EA | 97 | A1-S01 |  |
| 5 | JZR Tool Room | 7000205577 | 6000016164 | Battery, Pack, Alkaline Battery, Pack, Duracell, 5.00E+12, 7915971 . | EA | 15 | B1-S14 |  |
| 6 | JZR Tool Room | 7000119650 | 1000411795 | BELT TOOL: BODY TYPE,812.8-1016.0 MM (32 | EA | 52 | B1-S19 |  |

| | | | | | | | | |
|----|---------------|------------|------------|---------------------------------------|----|----|--------|---|
| 7 | JZR Tool Room | 7000118336 | 1000412171 | BENDER, TUBING: LEVER, 15.9 MM (5/8 | EA | 20 | E1-S06 |  |
| 8 | JZR Tool Room | 7000122985 | 6000012433 | BIT, TWIST DRILL, 1-1/16" | EA | 60 | A1-S10 |  |
| 9 | JZR Tool Room | 7000123022 | 6000012433 | BIT, TWIST DRILL, 1-3 /8" | EA | 2 | A1-S10 |  |
| 10 | JZR Tool Room | 7000118367 | 1000425929 | BIT, TWIST DRILL: 1.5-12.7 MM (0.062 | EA | 21 | A1-S10 |  |
| 11 | JZR Tool Room | 7000118374 | 1000425751 | BIT, TWIST DRILL: 14.3 MM (9/16 IN), | EA | 36 | A1-S18 |  |
| 12 | JZR Tool Room | 7000118378 | 1000425755 | BIT, TWIST DRILL: 15.1 MM (19/32 IN), | EA | 36 | A1-S10 |  |
| 13 | JZR Tool Room | 7000118379 | 1000423043 | BIT, TWIST DRILL: 15.5 MM (39/64) IN, | EA | 36 | A1-S10 |  |
| 14 | JZR Tool Room | 7000118383 | 1000425759 | BIT, TWIST DRILL: 15.9 MM (5/8 IN), | EA | 26 | A1-S10 |  |

| | | | | | | | | |
|----|---------------|------------|------------|---------------------------------------|----|----|--------|---|
| 15 | JZR Tool Room | 7000123007 | 1000423090 | BIT, TWIST DRILL: 16.3 MM (41/64 IN), | EA | 36 | A1-S10 |  |
| 16 | JZR Tool Room | 7000121421 | 1000425822 | BIT, TWIST DRILL: 17.5 MM (11/16 IN), | EA | 20 | A1-S10 |  |
| 17 | JZR Tool Room | 7000118391 | 1000423160 | BIT, TWIST DRILL: 18.3 MM (23/32 IN), | EA | 35 | A1-S10 |  |
| 18 | JZR Tool Room | 7000205578 | 1000423210 | BIT, TWIST DRILL: 19.1 MM (3/4 IN), | EA | 36 | A1-S10 |  |
| 19 | JZR Tool Room | 7000118398 | 1000423219 | BIT, TWIST DRILL: 19.8 MM (25/32 IN), | EA | 37 | A1-S10 |  |
| 20 | JZR Tool Room | 7000118400 | 1000423251 | BIT, TWIST DRILL: 20.2 MM (51/64 IN), | EA | 8 | A1-S10 |  |
| 21 | JZR Tool Room | 7000118401 | 1000423255 | BIT, TWIST DRILL: 20.6 MM (13/16 IN), | EA | 95 | A1-S10 |  |
| 22 | JZR Tool Room | 7000122249 | 1000423477 | BIT, TWIST DRILL: 20.6 MM (13/16 IN), | EA | 36 | A1-S10 |  |



| | | | | | | | | |
|----|---------------|------------|------------|--|----|----|--------|---|
| 23 | JZR Tool Room | 7000122246 | 1000423374 | BIT, TWIST DRILL: 23.8 MM (15/16 IN), | EA | 36 | A1-S18 |  |
| 24 | JZR Tool Room | 7000118410 | 1000423405 | BIT, TWIST DRILL: 25.0 MM (63/64 IN), | EA | 36 | A1-S14 |  |
| 25 | JZR Tool Room | 7000121417 | 1000423624 | BIT, TWIST DRILL: 42.9 MM (1-11/16 | EA | 36 | A1-S14 |  |
| 26 | JZR Tool Room | 7000121420 | 1000423662 | BIT, TWIST DRILL: 46.0 MM (1-13/16 | EA | 36 | A1-S14 |  |
| 27 | JZR Tool Room | 7000130506 | 1000117165 | BLANKET: SILICA CLOTH; | EA | 1 | A2-S18 |  |
| 28 | JZR Tool Room | 7000201195 | 1000224533 | BOLT, EYE: REGULAR, 1/2-13 X 1-1/2 IN, | EA | 20 | A1-S03 |  |
| 29 | JZR Tool Room | 7000201196 | 1000224576 | BOLT, EYE: REGULAR, 3/4-10 X 2 IN, | EA | 14 | A1-S03 |  |
| 30 | JZR Tool Room | 7000116309 | 1000224572 | BOLT, EYE: REGULAR, 5/8-11 X 1-3/4 | EA | 23 | A1-S03 |  |









| | | | | | | | | |
|----|---------------|------------|------------|--|-----|----|--------|---|
| 31 | JZR Tool Room | 7000201190 | 1000168328 | BROOM: PUSH; FOR FINE SWEEPING | EA | 9 | A1-S15 |  |
| 32 | JZR Tool Room | 7000114353 | 1000415349 | BRUSH, POWER TOOL: WHEEL, 150 MM DIA | EA | 76 | B1-S14 |  |
| 33 | JZR Tool Room | 7000134732 | 1000168865 | BRUSH: SCRATCH; / WIRE BRUSH | EA | 20 | A1-S15 |  |
| 34 | JZR Tool Room | 7000118466 | 1000416034 | CALIPER MICROMETER: GENERAL PURPOSE TYPE | BOX | 5 | A1-S11 |  |
| 35 | JZR Tool Room | 7000123082 | 1000416346 | CALIPER MICROMETER: SLIDE/POCKET TYPE,ST | BOX | 11 | B1-S14 |  |
| 36 | JZR Tool Room | 7000123081 | 1000416583 | CALIPER, MICROMETER: SET, GENERAL | EA | 4 | A2-S17 |  |
| 37 | JZR Tool Room | 7000134666 | 1000416342 | CALIPER: SLIDE/VERNIER TYPE,SIZE 0-158.8 | EA | 1 | A1-S18 |  |
| 38 | JZR Tool Room | 7000122285 | 1000416474 | CALIPER: SPRING TYPE,SIZE 100 MM (4 IN), | EA | 14 | A1-S15 |  |




| | | | | | | | | |
|----|---------------|------------|------------|--|----|-----|--------|---|
| 39 | JZR Tool Room | 7000123088 | 1000416873 | CHISEL: HAND TYPE,STYLE COLD,7/16 IN SHA | EA | 120 | A1-S03 |  |
| 40 | JZR Tool Room | 7000123087 | 1000416920 | CHISEL: HAND TYPE,STYLE COLD,7/8 IN SHAN | EA | 25 | A1-S01 |  |
| 41 | JZR Tool Room | 7000123283 | 1000416821 | CHISEL: HAND, CAPE, 1/4 IN SHANK, | EA | 89 | A1-S03 |  |
| 42 | JZR Tool Room | 7000145091 | 6000000913 | CLAMP METER FLUKE FC376 | EA | 2 | A1-S22 |  |
| 43 | JZR Tool Room | 7000123089 | 1000170482 | CLAMP, HOSE: INTERLOCKING, 28.6-33.3 | EA | 98 | A1-S01 |  |
| 44 | JZR Tool Room | 7000113574 | 1000417602 | CLAMP: C, 152.4 MM (6 IN) JAW, STEEL, | EA | 18 | B1-S13 |  |
| 45 | JZR Tool Room | 7000114350 | 1000011123 | CORD, ELECTRICAL ASSEMBLY: 3 | EA | 20 | B1-S16 |  |
| 46 | JZR Tool Room | 7000125946 | 1000417887 | CRIMPER: WIRE TYPE,SIZE 247.7 MM (9-3/4 | EA | 5 | A2-S14 |  |

| | | | | | | | | |
|----|---------------|------------|------------|--|----|----|--------|---|
| 47 | JZR Tool Room | 7000118031 | 1000417912 | CUTTER: BOLT TYPE,SIZE 6.4 MM (1/4 IN) C | EA | 1 | A1-S18 |  |
| 48 | JZR Tool Room | 7000123096 | 1000418408 | CUTTER: PIPE TYPE,SIZE 50.8-101.6 MM (2- | EA | 11 | E1-S01 |  |
| 49 | JZR Tool Room | 7000114392 | 1000418408 | CUTTER: PIPE TYPE,SIZE 50.8-101.6 MM (2- | EA | 21 | E1-S01 |  |
| 50 | JZR Tool Room | 7000114389 | 1000418434 | CUTTER: PIPE, 101.6-304.8 MM (4-12 | EA | 8 | A1-S01 |  |
| 51 | JZR Tool Room | 7000123255 | 1000418430 | CUTTER: PIPE, 50.8-304.8 MM (2-12 IN) | EA | 10 | E1-S02 |  |
| 52 | JZR Tool Room | 7000123102 | 1000421957 | DIE HEAD: PIPE, TAPER, 1/4 IN, | EA | 10 | A2-S10 |  |
| 53 | JZR Tool Room | 7000118529 | 1000422032 | DIE HEAD: PIPE, TAPER, 3/4 IN, | EA | 5 | A2-S10 |  |
| 54 | JZR Tool Room | 7000118531 | 1000167674 | DIE SET: MARKING; | EA | 4 | A1-S06 |  |








| | | | | | | | | |
|----|---------------|------------|------------|---|----|-----|--------|---|
| 55 | JZR Tool Room | 7000118532 | 1000167730 | DIE SET: MARKING; | EA | 5 | A1-S18 |  |
| 56 | JZR Tool Room | 7000118584 | 1000167678 | DIE, MARKING: CAPITAL LETTERS, 1/2 IN | EA | 5 | A1-S06 |  |
| 57 | JZR Tool Room | 7000123609 | 1000422091 | DIVIDERS: SPRING TYPE, 203.2 MM (8 IN) LG | EA | 19 | A1-S15 |  |
| 58 | JZR Tool Room | 7000205560 | 1000422065 | DIVIDERS: SPRING, 101.6 MM (4 IN) LG, | EA | 70 | A1-S15 |  |
| 59 | JZR Tool Room | 7000113557 | 1000422269 | DRILL HANDHELD ELECTRIC: PORTABLE TYPE, 1 | EA | 15 | A2-S07 |  |
| 60 | JZR Tool Room | 7000201191 | 1000422293 | DRILL HANDHELD ELECTRIC: PORTABLE TYPE, 6 | EA | 12 | A2-S06 |  |
| 61 | JZR Tool Room | 7000077132 | 1000426146 | DRIVER NUT 3/16, 1/4, 5/16, 11/32, 1/2, 3 | EA | 110 | B1-S22 |  |
| 62 | JZR Tool Room | 7000122964 | 1000453417 | ELBOW: INLET & RETURN SYSTEM | EA | 5 | A1-S18 |  |

| | | | | | | | | |
|----|---------------|------------|------------|---|----|-----|--------|---|
| 63 | JZR Tool Room | 7000123138 | 6000002611 | ELECTRIC GRINDER - 220V | EA | 5 | A2-S06 |  |
| 64 | JZR Tool Room | 7000201193 | 1000427601 | EXTENSION TOOL, SOCKET WRENCH, 3/8" DR, 3" LG | EA | 49 | A1-S03 |  |
| 65 | JZR Tool Room | 7000201194 | 1000427605 | EXTENSION TOOL, SOCKET WRENCH, 3/8" DR, 8" LG | EA | 15 | A1-S03 |  |
| 66 | JZR Tool Room | 7000118642 | 1000427655 | EXTENSION TOOL: SOCKET WRENCH TYPE, STYLE | EA | 111 | A1-S03 |  |
| 67 | JZR Tool Room | 7000118640 | 1000427570 | EXTENSION, TOOL: IMPACT WRENCH, | EA | 6 | A1-S22 |  |
| 68 | JZR Tool Room | 7000123148 | 1000427694 | EXTENSION, TOOL: SOCKET WRENCH, HAND, | EA | 10 | A1-S18 |  |
| 69 | JZR Tool Room | 7000201192 | 1000427616 | EXTENSION, TOOL: SOCKET WRENCH, HAND, | EA | 15 | A1-S03 |  |
| 70 | JZR Tool Room | 7000201203 | 1000158076 | EXTENSION: LUBRICATION PIPE, 171.4 MM | EA | 0 | A1-S03 |  |

| | | | | | | | | |
|----|---------------|------------|------------|--|----|-----|--------|---|
| 71 | JZR Tool Room | 7000123151 | 1000427812 | EXTRACTOR FASTENER: SCREW TYPE,SQUARE SH | EA | 139 | A1-S03 |  |
| 72 | JZR Tool Room | 7000201197 | 1000428242 | FILE: ALL PURPOSE TYPE,SIZE 152.4 MM (6 | EA | 66 | A1-S07 |  |
| 73 | JZR Tool Room | 7000201198 | 1000428164 | FILE: ALL PURPOSE TYPE,SIZE 254.0 MM (10 | EA | 40 | A1-S07 |  |
| 74 | JZR Tool Room | 7000201201 | 1000428462 | FILE: CONCAVE SURFACES, 152.4 MM (6 | EA | 47 | A1-S07 |  |
| 75 | JZR Tool Room | 7000201200 | 1000428339 | FILE: KNIFE TYPE,SIZE 254.0 MM (10 IN) L | EA | 114 | A1-S07 |  |
| 76 | JZR Tool Room | 7000114352 | 1000125553 | FIRE HOSE 1 1/2" | EA | 13 | A2-S12 |  |
| 77 | JZR Tool Room | 7000120008 | 1000052872 | FLASHLIGHT: HEAVY DUTY | EA | 14 | B1-S14 |  |
| 78 | JZR Tool Room | 7000122447 | 1000143994 | Inflator Gage Manometro | EA | 7 | A1-S15 |  |









| | | | | | | | | |
|----|---------------|------------|------------|--|----|----|--------|---|
| 79 | JZR Tool Room | 7000113711 | 1000158205 | Gauge Accessorics, GSA-2 BAR MAX 1000PSI / 700 | EA | 15 | A1-S15 |  |
| 80 | JZR Tool Room | 7000118738 | 1000395128 | GRIP CABLE: PULLING TYPE,2.0-5.1 MM (0.0 | EA | 45 | A1-S15 |  |
| 81 | JZR Tool Room | 7000118742 | 1000158202 | GUN, GREASE: AIR, 4.7 L (5 QT), 8.6 | EA | 6 | E1-S11 |  |
| 82 | JZR Tool Room | 7000201202 | 1000158205 | GUN, GREASE: LEVER, 709.7 ML (24 OZ), | EA | 7 | E1-S09 |  |
| 83 | JZR Tool Room | 7000118747 | 1000430058 | HACK SAW | EA | 20 | B1-S14 |  |
| 84 | JZR Tool Room | 7000122474 | 1000430109 | HAMMER BALL PEEN 40oz | EA | 8 | B1-S01 |  |
| 85 | JZR Tool Room | 7000121435 | 1000430109 | HAMMER BALL PEEN 8oz | EA | 91 | B1-S01 |  |
| 86 | JZR Tool Room | 7000145015 | 1000430584 | HAMMER NON - SPARKING 28oz | EA | 7 | B1-S01 |  |

| | | | | | | | | |
|----|---------------|------------|------------|-------------------------------------|----|----|--------|---|
| 87 | JZR Tool Room | 7000121439 | 1000430588 | HAMMER NON MARRING 11" LG | EA | 21 | B1-S01 |  |
| 88 | JZR Tool Room | 7000122480 | 1000430588 | HAMMER NON MARRING 14" | EA | 32 | B1-S06 |  |
| 89 | JZR Tool Room | 7000121436 | 1000430499 | HAMMER PNEUMATIC BALL | EA | 5 | B1-S03 |  |
| 90 | JZR Tool Room | 7000117281 | 1000433516 | HAMMER RUBBER 2 LBC | EA | 23 | B1-S06 |  |
| 91 | JZR Tool Room | 7000118178 | 1000430568 | HAMMER SLEDGE 10" LB | EA | 16 | B1-S02 |  |
| 92 | JZR Tool Room | 7000114361 | 1000430417 | HAMMER SLEDGE,DOUBLE FLAT 16 LBS | EA | 40 | B1-S06 |  |
| 93 | JZR Tool Room | 7000123170 | 1000430440 | HAMMER SLEDGE,DOUBLE FLAT 2-1/2 LBS | EA | 20 | B1-S06 |  |
| 94 | JZR Tool Room | 7000122968 | 1000466129 | HAMMER, PNEUMATIC: ASSEMBLY | EA | 1 | A1-S21 |  |




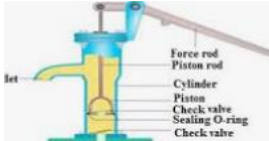


| | | | | | | | | |
|-----|---------------|------------|------------|--|----|-----|--------|---|
| 95 | JZR Tool Room | 7000122209 | 1000430449 | HAMMER, PNEUMATIC: BULL DOG, 90 PSI, | EA | 15 | B1-S03 |  |
| 96 | JZR Tool Room | 7000121952 | 1000430103 | HAMMER,BALL PEEN,16 OZ | EA | 103 | B1-S01 |  |
| 97 | JZR Tool Room | 7000114360 | 1000430414 | HAMMER,SLEDGE,8LB | EA | 44 | B1-S02 |  |
| 98 | JZR Tool Room | 7000123680 | 1000430385 | HAMMER: BRICKLAYERS, FLAT FACE & | EA | 32 | B1-S01 |  |
| 99 | JZR Tool Room | 7000114359 | 1000430410 | HAMMER: ENGINEERS TYPE,STYLE SLEDGE,DOUB | EA | 18 | B1-S01 |  |
| 100 | JZR Tool Room | 7000121953 | 1000430109 | HAMMER: MACHINISTS TYPE,STYLE BALL PEEN, | EA | 14 | B1-S01 |  |
| 101 | JZR Tool Room | 7000121960 | 1000430581 | HAMMER: NON-SPARKING, SAFETY, SLEDGE, | EA | 25 | B1-S02 |  |
| 102 | JZR Tool Room | 7000122478 | 1000430448 | HAMMER: WOOD WORKING, BELL FACE, | EA | 9 | B1-S01 |  |









| | | | | | | | | |
|-----|---------------|------------|--------------------------|--|----|----|--------|---|
| 103 | JZR Tool Room | 7000118600 | 1000054043 | HANDLAMP, EXTENSION: 120 VAC, 60 HZ | EA | 2 | A1-S22 |  |
| 104 | JZR Tool Room | 7000122407 | 1000430750 1000430756 | HANDLE: FILE TYPE,SIZE 152.4-203.2 MM (6 | EA | 19 | A1-S15 |  |
| 105 | JZR Tool Room | 7000122488 | 1000127418 | HARNESS: SAFETY, UNIVERSAL, NYLON, BS | EA | 48 | F1-S15 |  |
| 106 | JZR Tool Room | 7000123009 | 1000426825 | HEATER: 208 VAC, OUTER, ASSEMBLY | EA | 1 | A2-S13 | N/A |
| 107 | JZR Tool Room | 7000118224 | 1000243418 | HOIST, MANUAL: CHAIN, HOOK SUSPENSION | EA | 3 | A1-S21 |  |
| 108 | JZR Tool Room | 7000113581 | 1000243326 | HOIST: CHAIN; | EA | 2 | A1-S21 |  |
| 109 | JZR Tool Room | 7000122489 | 1000158378 | HOSE ASSEMBLY: LUBRICATION; | EA | 35 | A2-S11 |  |
| 110 | JZR Tool Room | 7000114354 | 1000125557 | HOSE, FIRE: 2-1/2 IN ID, 15.24 M (50 | EA | 10 | A2-S12 |  |









| | | | | | | | | |
|-----|---------------|------------|------------|-------------------------------------|----|----|--------|---|
| 111 | JZR Tool Room | 7000122962 | 1000175861 | HOSE: 3/4 IN ID X 1-5/32 IN OD X | EA | 47 | F1-S26 |  |
| 112 | JZR Tool Room | 7000201204 | 1000176134 | HOSE: FLEXIBLE METAL; 1/2" | EA | 20 | A1-S05 |  |
| 113 | JZR Tool Room | 7000078080 | 6000012433 | IGLOO CONTAINER - WATER DRINK | EA | 4 | A2-S15 |  |
| 114 | JZR Tool Room | 7000118742 | 6000001877 | IMPERIAL GAUGE | EA | 9 | A1-S15 |  |
| 115 | JZR Tool Room | 7000125352 | 1000118841 | IRON, SOLDERING: PENCIL, | EA | 5 | A1-S15 |  |
| 116 | JZR Tool Room | 7000118848 | 1000432063 | JACK, HYDRAULIC: 27.2 TNE (30 TON), | EA | 9 | A1-S18 |  |
| 117 | JZR Tool Room | 7000118851 | 1000432015 | JACK, HYDRAULIC: STANDARD, 10.9 TNE | EA | 8 | E1-S06 |  |
| 118 | JZR Tool Room | 7000145074 | 1000108868 | KIT: ELECTRONIC TECHNICIAN, REPAIR, | EA | 5 | A1-S23 |  |









| | | | | | | | | |
|-----|---------------|------------|------------|--|----|----|--------|---|
| 119 | JZR Tool Room | 7000122521 | 1000450744 | KIT: INDUSTRIAL TYPE,FOR TOOL,HEAVY DUTY | EA | 1 | A1-S23 |  |
| 120 | JZR Tool Room | 7000123231 | 1000181466 | LADDER, STEP: 113.4 KG (250 LB) LOAD, | EA | 15 | F1-S01 |  |
| 121 | JZR Tool Room | 7000118861 | 1000433302 | LEVEL: CARPENTERS TYPE,SIZE 609.6 MM (24 | EA | 8 | A1-S15 |  |
| 122 | JZR Tool Room | 7000123236 | 1000433413 | LEVEL: TORPEDO TYPE,SIZE 228.6-254.0 MM | EA | 10 | A1-S18 |  |
| 123 | JZR Tool Room | 7000122553 | 1000434030 | MIRROR: INSPECTION TYPE,SIZE 53.9 MM (2- | EA | 8 | A1-S15 |  |
| 124 | JZR Tool Room | 7000121394 | 1000154533 | NYLON SLING 4" WD X 2.5MT. LG. EYE | EA | 39 | A2-S01 |  |
| 125 | JZR Tool Room | 7000121397 | 1000154533 | NYLON SLING LG. EYE | EA | 17 | A2-S01 |  |
| 126 | JZR Tool Room | 7000258459 | 1000154533 | NYLON SLING LG. EYE - Large | EA | 30 | A2-S09 |  |









| | | | | | | | | |
|-----|---------------|------------|------------|--|----|------|--------|---|
| 127 | JZR Tool Room | 7000205576 | 1000154495 | SLING: SYNTHETIC; Small | EA | 24 | A2-S01 |  |
| 128 | JZR Tool Room | 7000172176 | 6000000484 | PADLOCK LOOK TYPE | EA | 68 | A2-S24 |  |
| 129 | JZR Tool Room | 7000125294 | 1000162046 | PADLOCK: KEY, 41 MM X 43 MM CASE, S | EA | 2400 | A1-S24 |  |
| 130 | JZR Tool Room | 7000114402 | 6000000431 | PIPE WRENCH 18" | EA | 10 | A1-S14 |  |
| 131 | JZR Tool Room | 7000118170 | 1000434892 | PLIERS: COMBINATION SLIP JOINT CHANNEL L | EA | 112 | B1-S14 |  |
| 132 | JZR Tool Room | 7000122579 | 1000434533 | PLIERS: HEAVY DUTY TYPE,DIAGONAL CUTTING | EA | 19 | B1-S14 |  |
| 133 | JZR Tool Room | 7000201205 | 1000434488 | PLIERS: MIDGET STANDARD NOSE TYPE,DIAGON | EA | 65 | A1-S03 |  |
| 134 | JZR Tool Room | 7000123260 | 1000434626 | PLIERS: VISE GRIP LOCKING TYPE,CURVED,9. | EA | 30 | A1-S10 |  |






| | | | | | | | | |
|-----|---------------|------------|------------|---|----|----|--------|---|
| 135 | JZR Tool Room | 7000122599 | 1000434927 | PLUMB BOB: ENGINEERS TYPE, SIZE 22.2 MM (| EA | 5 | A1-S10 |  |
| 136 | JZR Tool Room | 7000122598 | 1000434972 | PLUMB BOB: GAUGING TAPE, 152.4 MM (6 | EA | 5 | A1-S17 |  |
| 137 | JZR Tool Room | 7000145095 | 1000435222 | PULLER, FUSE: POCKET, 12.7-38.1 MM | EA | 24 | A1-S22 |  |
| 138 | JZR Tool Room | 7000123266 | 1000435330 | PULLER: GENERAL, 311.2 MM (12-1/4 IN) | EA | 38 | A2-S03 | N/A |
| 139 | JZR Tool Room | 7000201206 | 1000239730 | PUMP, RECIPROCATING: AIR OPERATED | EA | 6 | E1-S09 |  |
| 140 | JZR Tool Room | 7000118940 | 1000239561 | PUMP, RECIPROCATING: PISTON, SIZE 1 | EA | 5 | E1-S10 |  |
| 141 | JZR Tool Room | 7000123270 | 1000239742 | PUMP, ROTARY: SEMI-WING, 3/4 IN X 3/4 | EA | 6 | E1-S10 |  |
| 142 | JZR Tool Room | 7000118942 | 1000435677 | PUNCH ARCH: 1/2 IN HOLE, TOOL STEEL | EA | 4 | A1-S06 |  |









| | | | | | | | | |
|-----|---------------|------------|------------|--|----|----|--------|---|
| 143 | JZR Tool Room | 7000118949 | 1000436021 | PUNCH ARCH: 1-3/8 IN HOLE, TOOL STEEL | EA | 30 | A1-S06 |  |
| 144 | JZR Tool Room | 7000120712 | 1000435919 | PUNCH ARCH: 1-5/16 IN HOLE, TOOL STEEL | EA | 10 | A1-S06 |  |
| 145 | JZR Tool Room | 7000118951 | 1000436056 | PUNCH ARCH: 1-5/8 IN HOLE, TOOL STEEL | EA | 30 | A1-S06 |  |
| 146 | JZR Tool Room | 7000118955 | 1000436121 | PUNCH ARCH: 2-1/4 IN HOLE, TOOL STEEL | EA | 8 | A1-S06 |  |
| 147 | JZR Tool Room | 7000121465 | 1000435428 | PUNCH ARCH: 3/16 IN HOLE, TOOL STEEL | EA | 30 | A1-S14 |  |
| 148 | JZR Tool Room | 7000118943 | 1000435713 | PUNCH, ARCH: 11/16 IN HOLE, TOOL | EA | 30 | A1-S14 |  |
| 149 | JZR Tool Room | 7000118944 | 1000436051 | PUNCH, ARCH: 1-1/2 IN HOLE, TOOL | EA | 30 | A1-S14 |  |
| 150 | JZR Tool Room | 7000118945 | 1000435916 | PUNCH, ARCH: 1-1/4 IN HOLE, TOOL | EA | 30 | A1-S18 |  |









| | | | | | | | | |
|-----|---------------|------------|------------|--------------------------------------|----|----|--------|---|
| 151 | JZR Tool Room | 7000118946 | 1000435889 | PUNCH, ARCH: 1-1/8 IN HOLE, TOOL | EA | 8 | A1-S06 |  |
| 152 | JZR Tool Room | 7000118947 | 1000435717 | PUNCH, ARCH: 13/16 IN HOLE, TOOL | EA | 30 | A1-S14 |  |
| 153 | JZR Tool Room | 7000118948 | 1000436059 | PUNCH, ARCH: 1-3/4 IN HOLE, TOOL | EA | 30 | A1-S14 |  |
| 154 | JZR Tool Room | 7000118950 | 1000435831 | PUNCH, ARCH: 15/16 IN HOLE, TOOL | EA | 30 | A1-S14 |  |
| 155 | JZR Tool Room | 7000118952 | 1000436083 | PUNCH, ARCH: 1-7/8 IN HOLE, TOOL | EA | 30 | A1-S18 |  |
| 156 | JZR Tool Room | 7000118956 | 1000436128 | PUNCH, ARCH: 2-3/4 IN HOLE, TOOL | EA | 30 | A1-S06 |  |
| 157 | JZR Tool Room | 7000118959 | 1000435614 | PUNCH, ARCH: 3/8 IN HOLE, TOOL STEEL | EA | 24 | A1-S06 |  |
| 158 | JZR Tool Room | 7000118961 | 1000435711 | PUNCH, ARCH: 5/8 IN HOLE, TOOL STEEL | EA | 29 | A1-S06 |  |









| | | | | | | | | |
|-----|---------------|------------|------------|--|----|----|--------|---|
| 159 | JZR Tool Room | 7000118978 | 1000436343 | PUNCH: DRIFT TYPE,254.0 MM (10 IN) LG,3/ | EA | 9 | A1-S03 |  |
| 160 | JZR Tool Room | 7000118981 | 1000436235 | PUNCH: DRIFT, 254.0-304.8 MM (10 TO | EA | 12 | A1-S03 |  |
| 161 | JZR Tool Room | 7000201207 | 1000436394 | PUNCH: PIN, 101.6-152.4 MM (4 TO 6 | EA | 10 | A1-S03 |  |
| 162 | JZR Tool Room | 7000118987 | 1000436398 | PUNCH: PIN, 152.4-203.2 MM (6 TO 8 | EA | 9 | A1-S03 |  |
| 163 | JZR Tool Room | 7000119439 | 6000000431 | REVERSIBLE RATCHET 3/4"DR,20"LG | EA | 54 | B1-S10 |  |
| 164 | JZR Tool Room | 7000123278 | 1000154228 | ROPE: MANILA; | FT | 30 | A1-S18 |  |
| 165 | JZR Tool Room | 7000123280 | 1000439308 | SCRAPER: BEARING, 304.8 MM (12 IN) OA | EA | 29 | A1-S21 |  |
| 166 | JZR Tool Room | 7000122654 | 1000439405 | SCRAPER: WALL, 76.2 MM (3 IN) WD, | EA | 28 | A1-S18 |  |








| | | | | | | | | |
|-----|---------------|------------|------------|--|----|----|--------|---|
| 167 | JZR Tool Room | 7000123282 | 1000259881 | SCREW ASSORTMENT BOX : MACHINE; | EA | 3 | A1-S18 |  |
| 168 | JZR Tool Room | 7000122658 | 1000439575 | SCREWDRIVER OFFSET: DOUBLE END TYPE,SLOT | EA | 21 | A1-S17 |  |
| 169 | JZR Tool Room | 7000201208 | 1000439570 | SCREWDRIVER,OFFSET,DOUBLE END,1/4"WD | EA | 28 | A1-S03 |  |
| 170 | JZR Tool Room | 7000122662 | 1000439436 | SCREWDRIVER: CABINET TYPE,4.7 MM (3/16 I | EA | 29 | B1-S18 |  |
| 171 | JZR Tool Room | 7000201209 | 1000439579 | SCREWDRIVER: PHILLIPS TYPE,NO 1 TIP,PHIL | EA | 27 | B1-S18 |  |
| 172 | JZR Tool Room | 7000119081 | 1000439613 | SCREWDRIVER: PHILLIPS TYPE,NO 3 TIP,PHIL | EA | 30 | B1-S18 |  |
| 173 | JZR Tool Room | 7000121472 | 1000439611 | SCREWDRIVER: PHILLIPS, NO 2 TIP, | EA | 30 | B1-S18 |  |
| 174 | JZR Tool Room | 7000119082 | 1000439615 | SCREWDRIVER: PHILLIPS, NO 4 TIP, | EA | 30 | B1-S18 |  |






| | | | | | | | | |
|-----|---------------|------------|------------|---|----|-----|--------|---|
| 175 | JZR Tool Room | 7000201210 | 1000439617 | SCREWDRIVER: POCKET, 3.1 MM (1/8 IN) | EA | 5 | A1-S06 |  |
| 176 | JZR Tool Room | 7000201211 | 1000439637 | SCREWDRIVER: SCREW HOLDING, 4.7 MM | EA | 4 | A1-S06 |  |
| 177 | JZR Tool Room | 7000201212 | 1000439686 | SCREWDRIVER: STANDARD TYPE, 5.9 MM (15/64 | EA | 273 | B1-S18 |  |
| 178 | JZR Tool Room | 7000119086 | 1000439722 | SCREWDRIVER: STANDARD TYPE, 9.5 MM (3/8 I | EA | 15 | B1-S18 |  |
| 179 | JZR Tool Room | 7000122670 | 1000155757 | SHACKLE ANCHOR 1-1/2 IN | EA | 4 | A2-S05 |  |
| 180 | JZR Tool Room | 7000113801 | 1000155757 | SHACKLE, 3/4" | EA | 19 | A2-S05 |  |
| 181 | JZR Tool Room | 7000113800 | 1000155764 | SHACKLE, ANCHOR, 1" | EA | 62 | A2-S05 |  |
| 182 | JZR Tool Room | 7000114409 | 1000440248 | SLEEVE DRILL: 168.3 MM (6-5/8 IN) OA LG, | EA | 5 | A1-S10 |  |









| | | | | | | | | |
|-----|---------------|------------|------------|---|----|----|--------|---|
| 183 | JZR Tool Room | 7000114410 | 1000431258 | SLEEVE, DRILL: 165.1 MM (6-1/2 IN) OA | EA | 10 | A2-S10 |  |
| 184 | JZR Tool Room | 7000114407 | 1000440285 | SLEEVE, DRILL: 219.1 MM (8-5/8 IN) OA | EA | 10 | A1-S10 |  |
| 185 | JZR Tool Room | 7000114406 | 1000440211 | SLEEVE, DRILL: 90.5 MM (3-9/16 IN) OA | EA | 15 | A1-S10 |  |
| 186 | JZR Tool Room | 7000201214 | 1000154499 | SLING SYNTHETIC 4" WIDE X8.2` | EA | 21 | A1-S01 |  |
| 187 | JZR Tool Room | 7000125230 | 6000000431 | SLOTTED FULL ASSORTMENT 100MM | EA | 18 | A2-S22 |  |
| 188 | JZR Tool Room | 7000123480 | 1000440425 | SNIPS: TINNERS TYPE, STRAIGHT PATTERN, 368 | EA | 46 | B1-S14 |  |
| 189 | JZR Tool Room | 7000122686 | 1000440410 | SNIPS: TINNERS, AVIATION 2" CUT YELLOW HAND | EA | 30 | A1-S10 |  |
| 190 | JZR Tool Room | 7000119108 | 1000440421 | SNIPS: TINNERS, CIRCULAR CUTTING, | EA | 30 | A1-S14 |  |

| | | | | | | | | |
|-----|---------------|------------|------------|--|----|----|--------|---|
| 191 | JZR Tool Room | 7000201215 | 1000442653 | SOCKET WRENCH: 1/4 IN OPENING,1/4 IN SQ | EA | 31 | A1-S02 |  |
| 192 | JZR Tool Room | 7000119357 | 1000443331 | SOCKET WRENCH: 12 MM OPENING,3/8 IN SQ D | EA | 9 | A1-S02 |  |
| 193 | JZR Tool Room | 7000121493 | 1000443331 | SOCKET WRENCH: 12 MM OPENING,3/8 IN SQ D | EA | 5 | A1-S02 |  |
| 194 | JZR Tool Room | 7000123542 | 1000443776 | SOCKET WRENCH: 24 MM OPENING,1/2 IN SQ D | EA | 6 | A1-S02 |  |
| 195 | JZR Tool Room | 7000123487 | 6000012433 | SOCKET, PD,IMPACT,13/16", 1" SQ DR | EA | 18 | A1-S02 |  |
| 196 | JZR Tool Room | 7000123508 | 1000441511 | SOCKET, POWER DRIVE IMPACT: 1-1/8 IN | EA | 4 | A1-S02 |  |
| 197 | JZR Tool Room | 7000119145 | 1000441517 | SOCKET, POWER DRIVE IMPACT: 1-3/16 IN | EA | 10 | A1-S02 |  |
| 198 | JZR Tool Room | 7000123527 | 1000441533 | SOCKET, POWER DRIVE IMPACT: 1-5/16 IN | EA | 3 | A1-S02 |  |









| | | | | | | | | |
|-----|---------------|------------|------------|---------------------------------------|----|----|--------|---|
| 199 | JZR Tool Room | 7000123519 | 1000442052 | SOCKET, POWER DRIVE IMPACT: 2-5/8 IN | EA | 26 | A1-S22 |  |
| 200 | JZR Tool Room | 7000119148 | 1000443145 | SOCKET, WRENCH: 1 IN OPENING, 1/2 IN | EA | 30 | A1-S02 |  |
| 201 | JZR Tool Room | 7000121487 | 1000444075 | SOCKET, WRENCH: 1 IN OPENING, 1/2 IN | EA | 10 | A1-S02 |  |
| 202 | JZR Tool Room | 7000123603 | 1000443657 | SOCKET, WRENCH: 10 MM OPENING, 1/2 IN | EA | 3 | A1-S02 |  |
| 203 | JZR Tool Room | 7000121492 | 1000443277 | SOCKET, WRENCH: 11 MM OPENING, 3/8 IN | EA | 5 | A1-S02 |  |
| 204 | JZR Tool Room | 7000119153 | 1000444379 | SOCKET, WRENCH: 1-1/2 IN OPENING, 3/4 | EA | 27 | A1-S02 |  |
| 205 | JZR Tool Room | 7000121518 | 1000444109 | SOCKET, WRENCH: 1-1/4 IN OPENING, 1/2 | EA | 1 | A1-S02 |  |
| 206 | JZR Tool Room | 7000119154 | 1000444370 | SOCKET, WRENCH: 1-1/4 IN OPENING, 3/4 | EA | 29 | A1-S02 |  |






| | | | | | | | | |
|-----|---------------|------------|------------|---------------------------------------|----|----|--------|---|
| 207 | JZR Tool Room | 7000119157 | 1000444354 | SOCKET, WRENCH: 1-1/8 IN OPENING, 3/4 | EA | 78 | A1-S02 |  |
| 208 | JZR Tool Room | 7000201245 | 1000443335 | SOCKET, WRENCH: 13 MM OPENING, 3/8 IN | EA | 15 | A1-S02 |  |
| 209 | JZR Tool Room | 7000119161 | 1000444106 | SOCKET, WRENCH: 1-3/16 IN OPENING, | EA | 10 | A1-S02 |  |
| 210 | JZR Tool Room | 7000119164 | 1000444038 | SOCKET, WRENCH: 13/16 IN OPENING, 1/2 | EA | 30 | A1-S02 |  |
| 211 | JZR Tool Room | 7000119166 | 1000444374 | SOCKET, WRENCH: 1-3/8 IN OPENING, 3/4 | EA | 10 | A1-S02 |  |
| 212 | JZR Tool Room | 7000123592 | 1000443702 | SOCKET, WRENCH: 14 MM OPENING, 1/2 IN | EA | 5 | A1-S02 |  |
| 213 | JZR Tool Room | 7000123597 | 1000443705 | SOCKET, WRENCH: 15 MM OPENING, 1/2 IN | EA | 10 | A1-S02 |  |
| 214 | JZR Tool Room | 7000123596 | 1000442882 | SOCKET, WRENCH: 15 MM OPENING, 1/2 IN | EA | 5 | A1-S02 |  |

| | | | | | | | | |
|-----|---------------|------------|------------|--|----|-----|--------|---|
| 215 | JZR Tool Room | 7000119168 | 1000444315 | SOCKET, WRENCH: 15/16 IN OPENING, 3/4 | EA | 30 | A1-S02 |  |
| 216 | JZR Tool Room | 7000119169 | 1000444425 | SOCKET, WRENCH: 1-5/8 IN OPENING, 3/4 | EA | 411 | A1-S22 |  |
| 217 | JZR Tool Room | 7000121504 | 1000443708 | SOCKET, WRENCH: 16 MM OPENING, 1/2 IN | EA | 5 | A1-S02 |  |
| 218 | JZR Tool Room | 7000201246 | 1000443723 | SOCKET, WRENCH: 17 MM OPENING, 1/2 IN | EA | 40 | A1-S02 |  |
| 219 | JZR Tool Room | 7000201217 | 1000442709 | SOCKET, WRENCH: 3/8 IN OPENING, 1/4 | EA | 9 | A1-S02 |  |
| 220 | JZR Tool Room | 7000123582 | 6000012433 | SOCKET,DEEP,WRENCH,1-1/16",1/2" DR, 12PT | EA | 6 | A1-S02 |  |
| 221 | JZR Tool Room | 7000119109 | 1000440568 | SOCKET,IMPACT, 1", 1/2" SQ DR,6PT | EA | 60 | A1-S02 |  |
| 222 | JZR Tool Room | 7000201216 | 1000440543 | SOCKET,IMPACT, 11/16",1/2" SQ DR,6PT | EA | 10 | A1-S02 |  |









| | | | | | | | | |
|-----|---------------|------------|------------|---|----|----|--------|---|
| 223 | JZR Tool Room | 7000119116 | 1000440727 | SOCKET,IMPACT, 1-13/16", 1" SQ DR,6PT | EA | 7 | A1-S02 |  |
| 224 | JZR Tool Room | 7000120285 | 1000440565 | SOCKET,IMPACT, 15/16",1/2" SQ DR,6PT | EA | 10 | A1-S02 |  |
| 225 | JZR Tool Room | 7000123512 | 1000441514 | SOCKET,PD,IMPACT,DEEP,1-1/8",3/4" SQ DR,6PT | EA | 58 | A1-S02 |  |
| 226 | JZR Tool Room | 7000119150 | 1000444351 | SOCKET,WRENCH,1-1/16",3/4" DR,12PT | EA | 6 | A1-S02 |  |
| 227 | JZR Tool Room | 7000119152 | 1000443550 | SOCKET,WRENCH,11/16",3/8" DR, 12PT | EA | 15 | A1-S02 |  |
| 228 | JZR Tool Room | 7000121503 | 1000443691 | SOCKET,WRENCH,11MM, 1/2" DR, 12PT | EA | 28 | A1-S02 |  |
| 229 | JZR Tool Room | 7000201244 | 1000443277 | SOCKET,WRENCH,11MM,3/8" DR, 12PT | EA | 12 | A1-S02 |  |
| 230 | JZR Tool Room | 7000123619 | 1000444794 | SQUARE: MACHINISTS COMBINATION TYPE,1/64 | EA | 8 | A2-S22 |  |


| | | | | | | | | |
|-----|---------------|------------|------------|--|-----|----|--------|---|
| 231 | JZR Tool Room | 7000118139 | 1000168125 | STENCIL: FIGURE & LETTER, 50.8 MM (2 | BOX | 1 | A1-S06 |  |
| 232 | JZR Tool Room | 7000201221 | 1000168128 | STENCIL: FIGURE & LETTER, 76.2 MM (3 | BOX | 1 | A1-S06 |  |
| 233 | JZR Tool Room | 7000201223 | 1000168084 | STENCIL: FIGURE & NUMERIC TYPE,SIZE 101. | EA | 1 | A1-S06 |  |
| 234 | JZR Tool Room | 7000201218 | 1000168047 | STENCIL: FIGURE & NUMERIC TYPE,SIZE 25.4 | EA | 1 | A1-S06 |  |
| 235 | JZR Tool Room | 7000201220 | 1000168049 | STENCIL: FIGURE & NUMERIC TYPE,SIZE 50.8 | EA | 37 | B1-S14 |  |
| 236 | JZR Tool Room | 7000201222 | 1000168081 | STENCIL: FIGURE & NUMERIC TYPE,SIZE 76.2 | BOX | 1 | A1-S06 |  |
| 237 | JZR Tool Room | 7000201219 | 1000168043 | STENCIL: FIGURE & NUMERIC, 12.7 MM | BOX | 1 | A1-S06 |  |
| 238 | JZR Tool Room | 7000201224 | 1000168141 | STENCIL: LETTER TYPE,SIZE 101.6 MM (4 IN | BOX | 1 | A1-S06 |  |









| | | | | | | | | |
|-----|---------------|------------|------------|--|----|----|--------|---|
| 239 | JZR Tool Room | 7000121604 | 1000458220 | STRAP: WRENCH TYPE,SIZE 28.6 MM (1-1/8 I | EA | 30 | A1-S11 |  |
| 240 | JZR Tool Room | 7000123629 | 1000450279 | TAP & DIE: 1/4 TO 1 IN, UNC, UNF, | EA | 1 | A2-S21 |  |
| 241 | JZR Tool Room | 7000123628 | 1000450274 | TAP & DIE: 1/4 TO 1/2 IN, UNC, | EA | 7 | A2-S21 |  |
| 242 | JZR Tool Room | 7000133890 | 1000450056 | TAP & DIE: 1-1/4 IN,8 V THD,HARDENED STE | EA | 27 | A1-S21 |  |
| 243 | JZR Tool Room | 7000201227 | 1000450276 | TAP & DIE: NO 4-40 TO 1/4 IN-20, UNC, | EA | 5 | A1-S10 |  |
| 244 | JZR Tool Room | 7000119244 | 1000445947 | TAP HAND: MACHINE SCREW TYPE,GROUND,2-1/ | EA | 5 | A1-S10 |  |
| 245 | JZR Tool Room | 7000123639 | 1000449696 | TAP HAND: PIPE TYPE,GROUND,1/2 IN-14 DIA | EA | 10 | A1-S18 |  |
| 246 | JZR Tool Room | 7000123650 | 1000449699 | TAP HAND: PIPE TYPE,GROUND,3/4 IN-14 DIA | FT | 10 | A1-S18 |  |









| | | | | | | | | |
|-----|---------------|------------|------------|--|----|----|--------|---|
| 247 | JZR Tool Room | 7000123655 | 1000449731 | TAP HAND: PIPE TYPE,GROUND,7/8 IN-14 DIA | EA | 10 | A1-S10 |  |
| 248 | JZR Tool Room | 7000123640 | 6000012433 | TAP, HAND PIPE, 1/4" | EA | 5 | A1-S10 |  |
| 249 | JZR Tool Room | 7000123642 | 6000012433 | TAP, HAND PIPE, 1-1/2" | EA | 1 | A1-S10 |  |
| 250 | JZR Tool Room | 7000123651 | 1000449690 | TAP, HAND: PIPE, GROUND, 3/8 IN-19 | EA | 5 | A1-S10 |  |
| 251 | JZR Tool Room | 7000123158 | 1000217013 | TARPAULIN: WATERPROOF, ROTPROOF & FLAME | EA | 2 | A2-S19 |  |
| 252 | JZR Tool Room | 7000133824 | 6000000913 | TESTER INSULATED | EA | 1 | A1-S23 |  |
| 253 | JZR Tool Room | 7000120649 | 1000450578 | THREADER PIPE: RATCHET TYPE,3.2-50.8 MM | EA | 5 | A2-S10 |  |
| 254 | JZR Tool Room | 7000201226 | 1000450584 | THREADER, PIPE: GEARED, 63.5-101.6 MM | EA | 3 | A2-S18 |  |




| | | | | | | | | |
|-----|---------------|------------|------------|--|----|----|---------------|---|
| 255 | JZR Tool Room | 7000122827 | 1000429069 | TOOL: TUBE FLARING, 190.5 MM (7-1/2 | EA | 20 | A2-S21 |  |
| 256 | JZR Tool Room | 7000201228 | 1000451876 | WISE: PIPE, CAST IRON BASE, 3.2-127.0 | EA | 12 | -S03 & E1-S07 | |
| 257 | JZR Tool Room | 7000201229 | 1000452023 | WEDGE: FLANGE, 19.1 MM (3/4 IN) WD X | EA | 63 | A1-S06 |  |
| 258 | JZR Tool Room | 7000201230 | 1000452026 | WEDGE: FLANGE, 38.1 MM (1-1/2 IN) WD | EA | 50 | A1-S15 |  |
| 259 | JZR Tool Room | 7000201231 | 1000452042 | WEDGE: MECHANICS TYPE,SIZE 38.1 MM (1-1/ | EA | 52 | A1-S06 |  |
| 260 | JZR Tool Room | 7000171695 | 1000461326 | WHEEL, GRINDING: CUTTING, SMOOTH | EA | 5 | A1-S18 |  |
| 261 | JZR Tool Room | 7000201232 | 1000455480 | WRENCH 1" BOX & OPEN END | EA | 16 | B1-S09 |  |
| 262 | JZR Tool Room | 7000201233 | 1000455347 | WRENCH 1/4" BOX & OPEN END | EA | 9 | B1-S11 |  |


| | | | | | | | | |
|-----|---------------|------------|------------|-------------------------------|----|----|--------|---|
| 263 | JZR Tool Room | 7000113743 | 1000455483 | WRENCH 1-1/16" BOX & OPEN END | EA | 47 | B1-S09 |  |
| 264 | JZR Tool Room | 7000113737 | 1000455530 | WRENCH 1-1/2" BOX & OPEN END | EA | 20 | B1-S09 |  |
| 265 | JZR Tool Room | 7000113742 | 1000455489 | WRENCH 1-1/4" BOX & OPEN END | EA | 20 | B1-S09 |  |
| 266 | JZR Tool Room | 7000113736 | 1000455429 | WRENCH 13/16" BOX & OPEN END | EA | 18 | B1-S11 |  |
| 267 | JZR Tool Room | 7000113744 | 1000455437 | WRENCH 15/16" BOX & OPEN END | EA | 18 | B1-S11 |  |
| 268 | JZR Tool Room | 7000113741 | 1000455521 | WRENCH 1-5/16" BOX & OPEN END | EA | 50 | B1-S09 |  |
| 269 | JZR Tool Room | 7000114383 | 1000455534 | WRENCH 1-5/8" BOX & OPEN END | EA | 23 | B1-S09 |  |
| 270 | JZR Tool Room | 7000113740 | 1000455527 | WRENCH 1-7/16" BOX & OPEN END | EA | 13 | B1-S09 |  |





| | | | | | | | | |
|-----|---------------|------------|------------|--|----|----|--------|---|
| 271 | JZR Tool Room | 7000118021 | 1000454240 | WRENCH ADJUSTABLE 8" LG | EA | 36 | A1-S17 |  |
| 272 | JZR Tool Room | 7000201234 | 1000454125 | WRENCH ADJUSTABLE: 1/2 IN,101.6 MM (4 IN | EA | 46 | A1-S17 |  |
| 273 | JZR Tool Room | 7000114346 | 1000454281 | WRENCH ADJUSTABLE: 1-1/8 IN,254.0 MM (10 | EA | 67 | A1-S17 |  |
| 274 | JZR Tool Room | 7000201235 | 1000454286 | WRENCH ADJUSTABLE: 1-5/16 IN,304.8 MM (1 | EA | 51 | A1-S17 |  |
| 275 | JZR Tool Room | 7000123687 | 6000012521 | WRENCH BOX & OPEN END, 1-3/4" | EA | 10 | B1-S05 |  |
| 276 | JZR Tool Room | 7000258316 | 1000455564 | WRENCH BOX AND OPEN END 1-7/8 IN | EA | 34 | B1-S05 |  |
| 277 | JZR Tool Room | 7000119403 | 1000455022 | WRENCH BOX DOUBLE END 9/16" | EA | 2 | B1-S11 |  |
| 278 | JZR Tool Room | 7000123705 | 6000012522 | WRENCH BOX END, 1-11/16" | EA | 10 | B1-S05 |  |









| | | | | | | | | |
|-----|---------------|------------|------------|--|----|----|--------|---|
| 279 | JZR Tool Room | 7000201238 | 1000454388 | WRENCH BOX END: SINGLE END OFFSET, STRAI | EA | 16 | A1-S05 |  |
| 280 | JZR Tool Room | 7000123077 | 1000455106 | WRENCH BOX END: SINGLE END TYPE,1-1/4 IN | EA | 29 | B1-S09 |  |
| 281 | JZR Tool Room | 7000145236 | 6000000431 | WRENCH BOX OPEN 9MM, 12PT | EA | 3 | B1-S11 |  |
| 282 | JZR Tool Room | 7000145237 | 6000000431 | WRENCH BOX OPEN 9MM, 12PT | EA | 34 | B1-S11 |  |
| 283 | JZR Tool Room | 7000123699 | 1000455424 | WRENCH BOX OPEN END 10-15 DEG | EA | 30 | B1-S09 |  |
| 284 | JZR Tool Room | 7000205688 | 1000455524 | WRENCH BOX OPEN END 1-3/8 IN | EA | 20 | B1-S09 |  |
| 285 | JZR Tool Room | 7000123617 | 6000003013 | WRENCH BOX SPUD 1 IN,12 PT | EA | 18 | A1-S01 |  |
| 286 | JZR Tool Room | 7000145208 | 1000432993 | WRENCH HEX KEY: SHORT SERIES TYPE,SIZE 1 | EA | 58 | A1-S23 |  |









| | | | | | | | | |
|-----|---------------|------------|------------|--|----|----|--------|---|
| 287 | JZR Tool Room | 7000177324 | 6000002568 | WRENCH IMPACT PNEUMATIC TYPE 5/8 IN | EA | 5 | A2-S02 |  |
| 288 | JZR Tool Room | 7000201237 | 1000456357 | WRENCH IMPACT: PNEUMATIC TYPE,2034 J (15 | EA | 5 | A2-S02 |  |
| 289 | JZR Tool Room | 7000119430 | 1000456413 | WRENCH IMPACT: PNEUMATIC TYPE,339-1084 J | EA | 8 | A2-S02 |  |
| 290 | JZR Tool Room | 7000119402 | 1000456082 | WRENCH OPEN END: DOUBLE END ANGLE OFFSET | EA | 20 | B1-S11 |  |
| 291 | JZR Tool Room | 7000122933 | 1000457804 | WRENCH OPEN END; DOUBLE END STRAIGHT HANDLE TYPE,7/16 X 1/2 IN | EA | 17 | B1-S11 |  |
| 292 | JZR Tool Room | 7000114401 | 1000457135 | WRENCH PIPE 63.5MM | EA | 40 | A1-S14 |  |
| 293 | JZR Tool Room | 7000201239 | 1000457138 | WRENCH PIPE: 19.0 MM (3/4 IN),152.4 MM (| EA | 5 | A1-S14 |  |
| 294 | JZR Tool Room | 7000201240 | 1000457171 | WRENCH PIPE: 25.4 MM (1 IN),203.2 MM (8 | EA | 74 | A1-S14 |  |









| | | | | | | | | |
|-----|---------------|------------|------------|--|----|----|--------|---|
| 295 | JZR Tool Room | 7000201241 | 1000457176 | WRENCH PIPE: 38.1 MM (1-1/2 IN),254.0 MM | EA | 58 | A1-S14 |  |
| 296 | JZR Tool Room | 7000201242 | 1000457213 | WRENCH PIPE: 50.8 MM (2 IN),355.6 MM (14 | EA | 29 | A1-S14 |  |
| 297 | JZR Tool Room | 7000122637 | 1000436559 | Wrench Ratchet Box End 1/4" | EA | 30 | A1-S03 |  |
| 298 | JZR Tool Room | 7000123721 | 6000012522 | WRENCH RATCHET HANDLE, 1/2" SQ DR | EA | 7 | B1-S10 |  |
| 299 | JZR Tool Room | 7000120744 | 1000436680 | WRENCH RATCHET: 3/4 IN SQ DRIVE,508.0 MM | EA | 16 | B1-S10 |  |
| 300 | JZR Tool Room | 7000123723 | 1000436687 | WRENCH RATCHET; 1" DR,26" LG | EA | 15 | B1-S10 |  |
| 301 | JZR Tool Room | 7000123456 | 1000457317 | WRENCH SLUGGING BOX END , 1-5/8" | EA | 50 | A1-S05 |  |
| 302 | JZR Tool Room | 7000113814 | 1000457379 | WRENCH SLUGGING BOX END, 2-9/16" | EA | 10 | A1-S09 |  |









| | | | | | | | | |
|-----|---------------|------------|------------|--|-----|----|--------|---|
| 303 | JZR Tool Room | 7000123470 | 1000457397 | WRENCH SLUGGING BOX END, 3" | EA | 20 | A1-S09 |  |
| 304 | JZR Tool Room | 7000123471 | 1000457399 | WRENCH SLUGGING BOX END, 3-1/8" | EA | 15 | A1-S05 |  |
| 305 | JZR Tool Room | 7000123474 | 1000457395 | WRENCH SLUGGING BOX END, 2-3/4" | EA | 21 | A1-S09 |  |
| 306 | JZR Tool Room | 7000123468 | 1000457335 | WRENCH SLUGGING.BOX, 1-13/16",12PT | EA | 18 | A1-S01 |  |
| 307 | JZR Tool Room | 7000172544 | 1000430983 | WRENCH SOCKET 1/2 X 17-7/8 IN LG | EA | 27 | B1-S10 |  |
| 308 | JZR Tool Room | 7000123593 | 1000458325 | WRENCH SOCKET: SIZE 1/4 IN SQ DRIVE, 6 P | BOX | 42 | A1-S11 |  |
| 309 | JZR Tool Room | 7000201248 | 1000458435 | WRENCH SOCKET: SIZE 3/8 IN SQ DRIVE, 6 & | BOX | 31 | A1-S11 |  |
| 310 | JZR Tool Room | 7000201249 | 1000430965 | WRENCH SOCKET: SIZE 3/8 IN SQ DRIVE,187. | EA | 9 | A1-S03 |  |






| | | | | | | | | |
|-----|---------------|------------|------------|---|----|----|--------|---|
| 311 | JZR Tool Room | 7000134138 | 1000457443 | WRENCH SPANNER SAFETY 5-10 IN | EA | 20 | A1-S21 |  |
| 312 | JZR Tool Room | 7000205566 | 1000453776 | WRENCH SPANNER; ADJUSTABLE 12-1/8 IN LG | EA | 20 | A1-S06 |  |
| 313 | JZR Tool Room | 7000201250 | 1000453772 | WRENCH SPANNER; ADJUSTABLE 6-3/8 IN LG | EA | 22 | A1-S06 |  |
| 314 | JZR Tool Room | 7000123611 | 6000003013 | WRENCH SPUD BOX END, 1" (6000003013) | EA | 7 | A1-S05 |  |
| 315 | JZR Tool Room | 7000118756 | 1000457465 | WRENCH STRIK, BOX, 1-1/16",12PT | EA | 25 | A1-S01 |  |
| 316 | JZR Tool Room | 7000118771 | 1000457493 | WRENCH STRIK, BOX, 1-7/16",12PT | EA | 14 | A1-S01 |  |
| 317 | JZR Tool Room | 7000122181 | 1000457680 | WRENCH STRIK, BOX, 2-3/4",6PT | EA | 86 | A1-S01 |  |
| 318 | JZR Tool Room | 7000118770 | 1000457511 | WRENCH STRIKING BOX TYPE 1-1/8 | EA | 13 | A1-S13 |  |









| | | | | | | | | |
|-----|---------------|------------|------------|--|----|----|--------|---|
| 319 | JZR Tool Room | 7000122178 | 1000457611 | WRENCH STRIKING BOX TYPE 2-1/4 | EA | 72 | A1-S13 |  |
| 320 | JZR Tool Room | 7000122174 | 1000457517 | WRENCH STRIKING: BOX END TYPE,SIZE 1-13/ | EA | 89 | A1-S09 |  |
| 321 | JZR Tool Room | 7000122177 | 1000457575 | WRENCH STRIKING: BOX END TYPE,SIZE 2 IN, | EA | 33 | A1-S09 |  |
| 322 | JZR Tool Room | 7000122179 | 1000457684 | WRENCH STRIKING: BOX END TYPE,SIZE 2-15/ | EA | 80 | A1-S13 |  |
| 323 | JZR Tool Room | 7000122182 | 1000457617 | WRENCH STRIKING: BOX END TYPE,SIZE 2-3/8 | EA | 13 | A1-S05 |  |
| 324 | JZR Tool Room | 7000119441 | 1000457798 | WRENCH TAP, 1/4"- 1-1/8" TAP, 19" LG | EA | 20 | A1-S01 |  |
| 325 | JZR Tool Room | 7000205559 | 1000457838 | WRENCH TORQUE: 58-242 CMKG & 40-200 IN L | EA | 6 | A1-S15 |  |
| 326 | JZR Tool Room | 7000113548 | 1000454293 | WRENCH, ADJUSTABLE: 2-7/16 IN, 609.6 | EA | 13 | A1-S17 |  |

| | | | | | | | | |
|-----|---------------|------------|------------|---------------------------------------|----|----|--------|---|
| 327 | JZR Tool Room | 7000205567 | 1000454127 | WRENCH, ADJUSTABLE: 3/4 IN, 152.4 MM | EA | 48 | A1-S17 |  |
| 328 | JZR Tool Room | 7000119383 | 1000455424 | WRENCH, BOX & OPEN END: 10-15 DEG | EA | 10 | B1-S11 |  |
| 329 | JZR Tool Room | 7000122898 | 1000454788 | WRENCH, BOX DOUBLE END, 25 x 28MM | EA | 30 | A1-S17 |  |
| 330 | JZR Tool Room | 7000119410 | 1000454431 | WRENCH, BOX END: SINGLE END OFFSET | EA | 30 | A1-S05 |  |
| 331 | JZR Tool Room | 7000119404 | 1000454391 | WRENCH, BOX END: SINGLE END OFFSET, | EA | 16 | A1-S05 |  |
| 332 | JZR Tool Room | 7000123078 | 1000455135 | WRENCH, BOX END: SINGLE END, 1-5/8 IN | EA | 32 | B1-S05 |  |
| 333 | JZR Tool Room | 7000205561 | 1000455135 | WRENCH, BOX END: SINGLE END, 1-5/8 IN | EA | 38 | B1-S05 |  |
| 334 | JZR Tool Room | 7000123701 | 1000455387 | WRENCH, BOX OPEN END 10-15 DEG | EA | 10 | A1-S15 |  |

| | | | | | | | | |
|-----|---------------|------------|------------|---------------------------------------|----|----|--------|---|
| 335 | JZR Tool Room | 7000113723 | 1000456443 | WRENCH, IMPACT: PNEUMATIC, 2169-2712 | EA | 5 | A2-S02 |  |
| 336 | JZR Tool Room | 7000201236 | 1000456352 | WRENCH, IMPACT: PNEUMATIC, 407 J (300 | EA | 5 | A2-S02 |  |
| 337 | JZR Tool Room | 7000118907 | 1000457272 | WRENCH, PIPE, STRAP: 3.1-50.8 MM (1-8 | EA | 35 | A1-S11 |  |
| 338 | JZR Tool Room | 7000123258 | 1000457257 | WRENCH, PIPE: 203.2 NN (8 IN) PIPE, | EA | 9 | E1-S05 |  |
| 339 | JZR Tool Room | 7000201251 | 1000457130 | WRENCH, PIPE: 50.8 MM (2 IN) PIPE, | EA | 20 | A1-S14 |  |
| 340 | JZR Tool Room | 7000123704 | 1000358968 | WRENCH, SPANNER: 1/4 IN, - 3/4 IN, 2 | EA | 30 | A1-S03 |  |
| 341 | JZR Tool Room | 7000118772 | 1000457579 | WRENCH, STRIKING: BOX END, 2-3/16 IN, | EA | 18 | A1-S05 |  |
| 342 | JZR Tool Room | 7000118778 | 1000457656 | WRENCH, STRIKING: BOX END, 2-5/8 IN, | EA | 19 | A1-S09 |  |

| | | | | | | | | |
|-----|---------------|------------|------------|--|----|----|--------|---|
| 343 | JZR Tool Room | 7000114341 | 1000127214 | WRENCH,COUPLING,1-1/4"-4" | EA | 30 | A1-S21 |  |
| 344 | JZR Tool Room | 7000119438 | 1000458256 | WRENCH,SOCKET,SET,1/2" DR,3/8"-1-5/16" | EA | 7 | B1-S07 |  |
| 345 | JZR Tool Room | 7000123700 | 1000455384 | WRENCH: BOX AND OPEN END 3/8" | EA | 20 | B1-S11 |  |
| 346 | JZR Tool Room | 7000201252 | 1000455381 | WRENCH: BOX AND OPEN END 5/16" | EA | 20 | B1-S11 |  |
| 347 | JZR Tool Room | 7000123697 | 1000455400 | WRENCH: BOX AND OPEN END 1/2" | EA | 20 | A1-S17 |  |
| 348 | JZR Tool Room | 7000114376 | 1000455421 | WRENCH: BOX AND OPEN END 11/16" | EA | 57 | B1-S11 |  |
| 349 | JZR Tool Room | 7000122931 | 1000455407 | WRENCH: BOX AND OPEN END 5/8" | EA | 50 | B1-S11 |  |
| 350 | JZR Tool Room | 7000113745 | 1000455433 | WRENCH: BOX AND OPEN END 7/8" | EA | 6 | B1-S11 |  |








| | | | | | | | | |
|-----|---------------|------------|------------|--|----|----|--------|---|
| 351 | JZR Tool Room | 7000113745 | 1000455433 | WRENCH: BOX AND OPEN END 7/8" | EA | 6 | B1-S11 |  |
| 352 | JZR Tool Room | 7000123696 | 1000455403 | WRENCH: BOX AND OPEN END 9/16" | EA | 66 | B1-S11 |  |
| 353 | JZR Tool Room | 7000118104 | 1000454290 | WRENCH:ADJUSTABLE 15" | EA | 30 | A1-S17 |  |
| 354 | JZR Tool Room | 7000201254 | 1000457446 | WRENCH:VALVE WHEEL;(18")LONG. | EA | 9 | A1-S17 |  |
| 355 | JZR Tool Room | 7000201255 | 1000457957 | WRENCH:VALVE WHEEL;(8")LONG. | EA | 10 | A1-S03 |  |
| 356 | JZR Tool Room | 7000113698 | 1000444751 | SPREADER, PIPE FLANGE: RF CL 400 THRU | EA | 5 | A2-S18 |  |
| 357 | JZR Tool Room | 7000205575 | 6000001338 | Air Movers - Fan Type 16" - Pneumatic + Flexible ducts | EA | 10 | F1-S01 |  |
| 358 | JZR Tool Room | 7000120008 | 1000052872 | Flash Light | EA | 4 | F1-S01 |  |

| | | | | | | | | |
|-----|---------------|------------|------------|--|----|----|--------|---|
| 359 | JZR Tool Room | 7000120398 | 6000002295 | Nut Splitters (Hydraulic) up to 3 inch | EA | 1 | F1-S01 |  |
| 360 | JZR Tool Room | 7000121953 | 6000002975 | Brass Hammer Set | EA | 1 | F1-S01 |  |
| 361 | JZR Tool Room | 7000122424 | 1000450322 | Tape Measure 50 mtr | EA | 2 | F1-S01 |  |
| 362 | JZR Tool Room | 7000122488 | 1000127418 | Harness : safety universal type, E650-7FD | EA | 20 | F1-S15 |  |
| 363 | JZR Tool Room | 7000122962 | 1000175756 | HOSE; SIZE 3/4 IN ID X 1-7/32 IN OD, FOR AIR OR WATER | EA | 40 | F1 |  |
| 364 | JZR Tool Room | 7000122962 | 1000175861 | HOSE; SIZE 3/4 IN ID X 1-5/32 IN OD X 15.24 M (50 FT) LG | EA | 44 | F1 |  |
| 365 | JZR Tool Room | 7000122962 | 1000177690 | HOSE; SIZE 19.1 MM (3/4 IN) ID X 34.1 (1-11/32 IN) | EA | 37 | F1 |  |
| 366 | JZR Tool Room | 7000122962 | 1000177696 | HOSE; SIZE 25.4 MM (1 IN) ID X 40.5 MM (1-19/32 IN) | EA | 5 | F1 |  |

| | | | | | | | | |
|-----|---------------|------------|------------|--|----|----|--------|---|
| 367 | JZR Tool Room | 7000123089 | 1000170482 | CLAMP HOSE; INTERLOCKING TYPE,SIZE 28.6-33.3 MM (1-1/8 TO 1-5/16 IN) | EA | 84 | F1-S01 |  |
| 368 | JZR Tool Room | 7000123520 | 6000012433 | Impact, Socket Set | EA | 17 | F1-S01 |  |
| 369 | JZR Tool Room | 7000123487 | 6000012433 | Impact, Socket Set | EA | 9 | F1-S01 |  |
| 370 | JZR Tool Room | 7000123705 | 1000455135 | Wrench, box | EA | 11 | F1-S01 |  |
| 371 | JZR Tool Room | 7000125513 | 1000416342 | Caliper; Slide/Vernier type size 0-158.8 | EA | 6 | F1-S01 |  |
| 372 | JZR Tool Room | 7000133890 | 1000450056 | TAP & DIE; 1-1/4 IN,8 V THD,HARDENED STEEL,CLEAN OUT | EA | 2 | F1-S01 |  |
| 373 | JZR Tool Room | 7000171639 | 1000174259 | COUPLER QUICK CONNECT HOSE; AIR, WATER MALE TYPE,SIZE 1/2 IN | EA | 35 | F1-S01 |  |
| 374 | JZR Tool Room | 7000205562 | 1000174250 | COUPLER QUICK CONNECT HOSE; AIR, WATER FEMALE TYPE,SIZE 3/4 IN | EA | 40 | F1-S01 |  |

| | | | | | | | | |
|-----|---------------|------------|------------|--|----|----|--------|---|
| 375 | JZR Tool Room | 7000205563 | 1000174439 | COUPLER QUICK CONNECT HOSE; AIR TYPE,SIZE 3/4 IN | EA | 31 | F1-S01 |  |
| 376 | JZR Tool Room | 7000171640 | 1000174333 | COUPLER QUICK CONNECT HOSE; AIR, WATER MALE TYPE,SIZE 3/4 IN | EA | 31 | F1-S01 |  |
| 377 | JZR Tool Room | 7000205564 | 1000174188 | COUPLER QUICK CONNECT HOSE; AIR, WATER FEMALE TYPE,SIZE 1/2 IN | EA | 36 | F1-S01 |  |
| 378 | JZR Tool Room | 7000205565 | 1000174435 | COUPLER QUICK CONNECT HOSE; AIR TYPE,SIZE 1/2 IN | EA | 35 | F1-S01 |  |
| 379 | JZR Tool Room | 7000171642 | 1000174373 | COUPLER QUICK CONNECT HOSE; AIR, WATER TYPE,SIZE 1 IN | EA | 40 | F1-S01 |  |
| 380 | JZR Tool Room | 7000171642 | 1000174253 | COUPLER QUICK CONNECT HOSE; AIR, WATER FEMALE TYPE,SIZE 1 IN | EA | 32 | F1-S01 |  |
| 381 | JZR Tool Room | 7000171642 | 1000174452 | COUPLER QUICK CONNECT HOSE; AIR TYPE,SIZE 1 IN | EA | 36 | F1-S01 |  |
| 382 | JZR Tool Room | 7000201229 | 1000452023 | WEDGE-BRONZE 4" | EA | 14 | F1-S01 |  |

| | | | | | | | | |
|-----|---------------|------------|------------|--|----|----|--------|---|
| 383 | JZR Tool Room | 7000201230 | 1000452026 | WEDGE-BRONZE 6" | EA | 14 | F1-S01 |  |
| 384 | JZR Tool Room | 7000201231 | 1000452042 | WEDGE-STEEL | EA | 22 | F1-S01 |  |
| 385 | JZR Tool Room | 7000205575 | 1000468079 | RUBBER HOSE, WASHER NON-METALLIC; UNIVERSAL COUPLING | EA | 35 | F1-S01 |  |
| 386 | JZR Tool Room | 7000205576 | 1000411530 | BAG TOOL; SIZE 152.4 MM (6 IN) WD X 304.8 MM (12 IN) LG X 254.0 MM | EA | 86 | F1-S06 |  |
| 387 | JZR Tool Room | 7000205577 | 6000002296 | Hydrotest Manifold Kits with pump | EA | 1 | F1-S01 |  |
| 388 | JZR Tool Room | 7000205578 | 6000001949 | Trolley, Multi-purpose, Size 40 in H X 20 in W X 20 in D, Heavy Duty Chrome Steel | EA | 3 | F1-S19 |  |
| 389 | JZR Tool Room | 7000205568 | 6000000973 | 150W Explosion Proof LED Flood Light 12V | EA | 2 | F1-S06 |  |
| 390 | JZR Tool Room | 7000205569 | 6000000416 | Devbice lobrication incoude Fitting | EA | 5 | A1-S23 |  |

| | | | | | | | | |
|-----|---------------|------------|------------|--|----|----|--------|---|
| 391 | JZR Tool Room | 7000205570 | 1000774337 | Box group lock out heavy duty steel | EA | 30 | F1-S19 |  |
| 392 | JZR Tool Room | 7000205571 | 6000000416 | Hydramtic nut splitters & Flange Spreaders | EA | 8 | F1-S01 |  |
| 393 | JZR Tool Room | 7000205572 | 6000000416 | Pneumatic Torque Wrench V-75-0118-03 | EA | 1 | F1-S01 |  |
| 394 | JZR Tool Room | 7000205573 | 6000000416 | Dymo Rhino 5200 | EA | 1 | F1-S01 |  |
| 395 | JZR Tool Room | 7000205574 | 6000000416 | Hydraulic hand pumps | EA | 2 | F1-S02 |  |
| 396 | JZR Tool Room | 7000171706 | 1000129449 | Gloves Neoprene 5122-10 | EA | 48 | B1-S22 |  |
| 397 | JZR Tool Room | 7000171706 | 1000129449 | Gloves Neoprene 5122-10 | EA | 80 | B1-S24 |  |

Best Wishes