

Aplicație Întrebări de Prim Ajutor

Tușinean Alexandru Gabriel

Stroia Raul Nonic

Suceava Nicu Emanuel

Diagrama UML

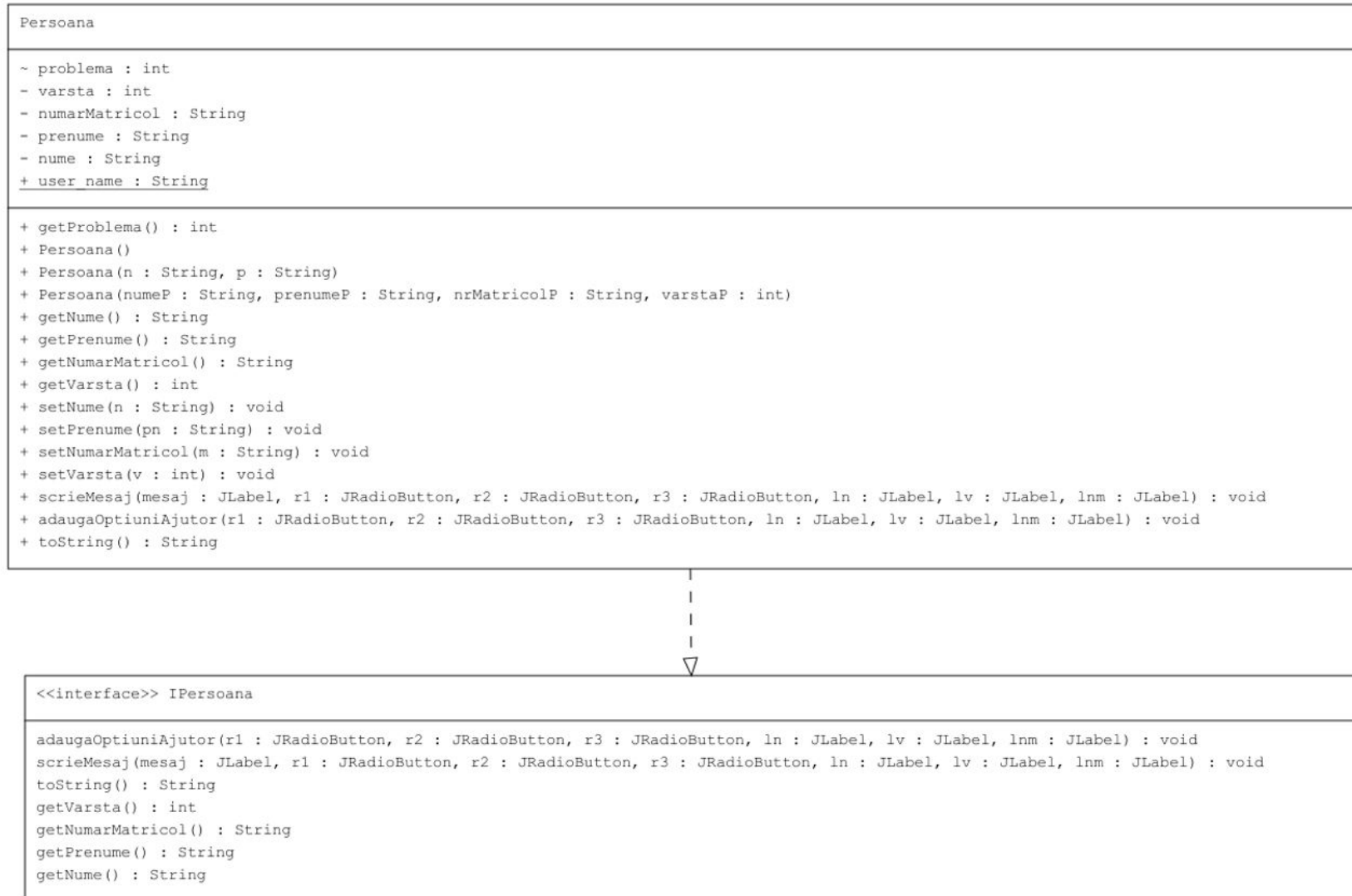


Diagrama UML

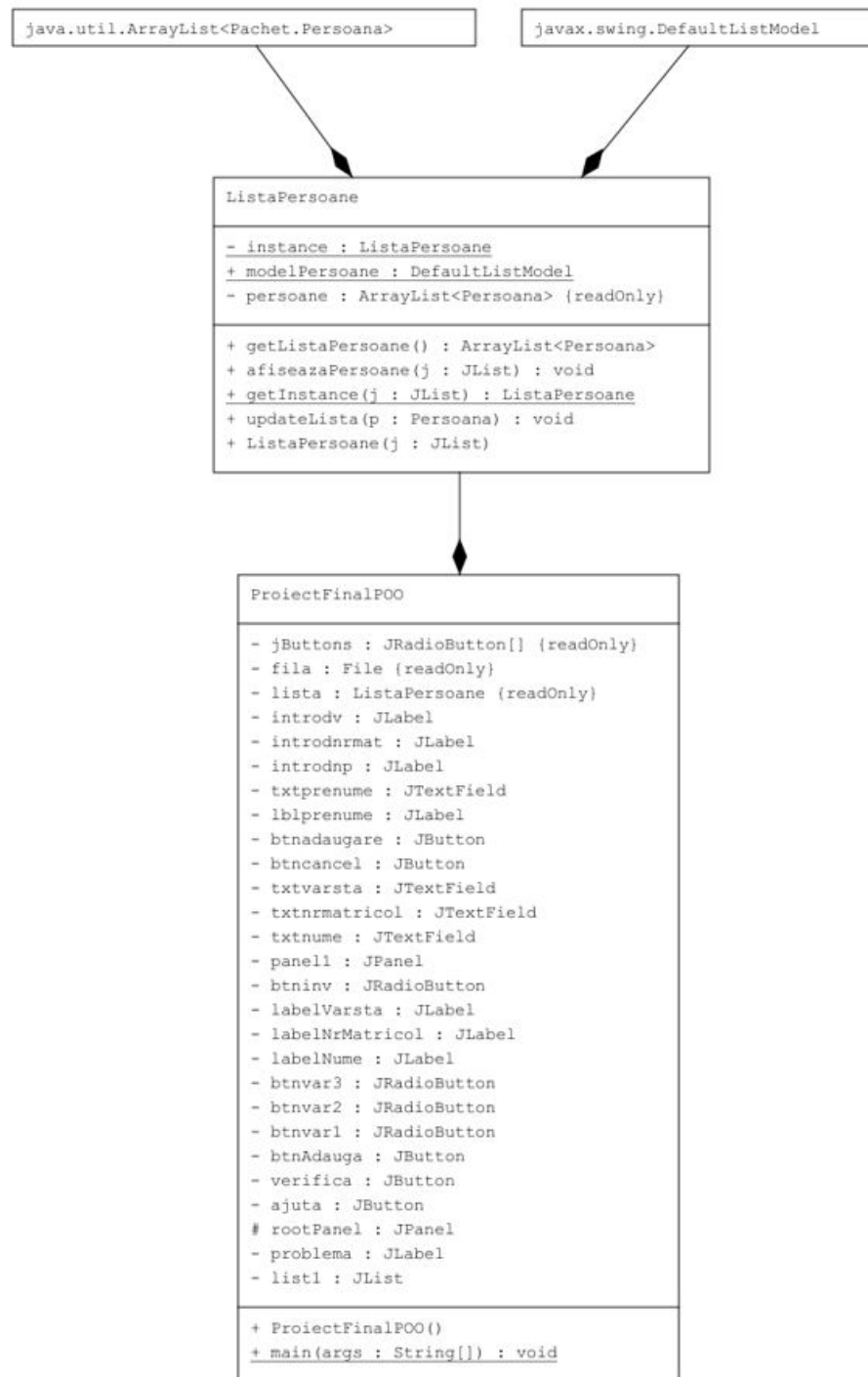
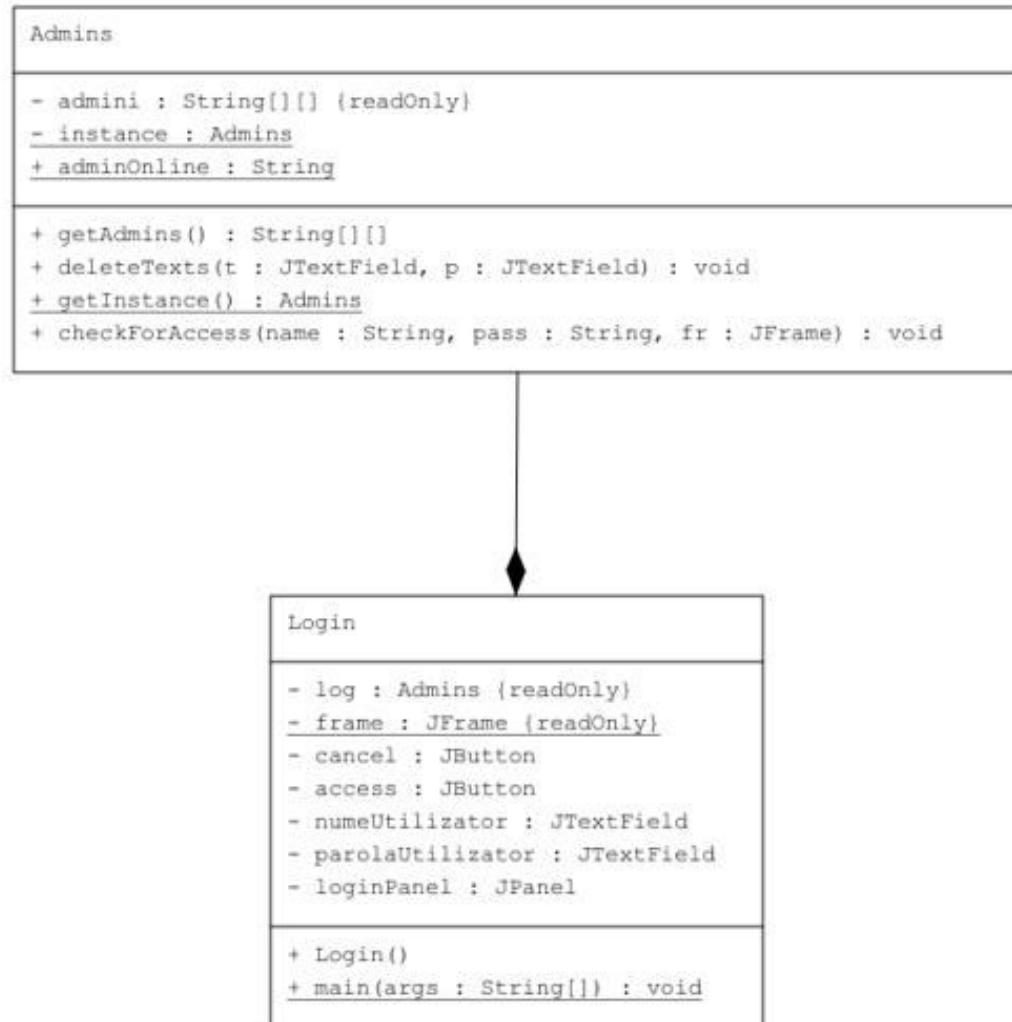
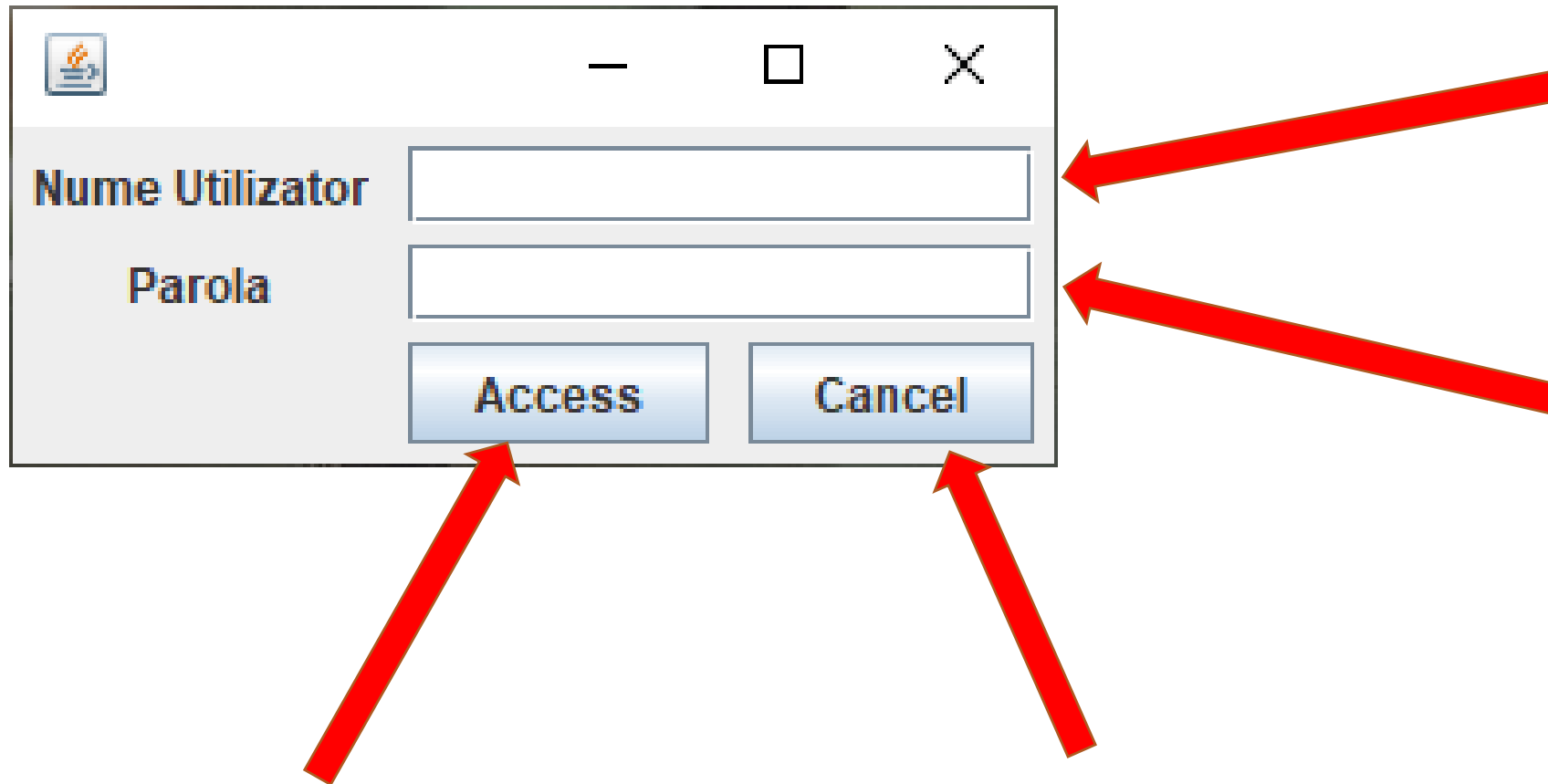


Diagrama UML



Fereastra de Logare



Fereastra Principală

The image shows a graphical user interface for a 'Fereastra Principală' (Main Window). It features a list of names on the left, a central form for entering person data, and three buttons at the bottom. Blue arrows point from descriptive text to each button.

Lista de persoane:

- Munteanu Mihaela
- Dumitru Raul
- Serban Cosmin
- Ursu Stefan
- Stan Cosmin
- Stan Paul
- Popescu Stefan
- Constantin Mihaela
- Popescu Marian
- Munteanu Cosmin
- Dumitru Pavel
- Ionescu Marian

Forma de date:

Date Persoana:
Nume:
Numar Matricol:
Varsta

Butonii de la fund:

- Verifica (Verifică starea persoanei)
- Ajuta (Se alege varianta de răspuns)
- Adauga persoana (Adăugarea unei persoane noi)

Butonul “Verifică”

Munteanu Mihaela
Dumitru Raul
Serban Cosmin
Ursu Stefan
Stan Cosmin
Stan Paul
Constantin Mihaela
Popescu Marian
Munteanu Cosmin
Dumitru Pavel
Ionescu Marian

Date Persoana:
Nume: Dumitru Pavel
Numar Matricol: 000000
Varsta: 21

Persoana a suferit un accident. Ce pozitie de asteptare este indicata pana la transportul victimei la spital?

☐ a) o pozitie comoda pentru transport;

☐ b) o pozitie in functie de leziunile pe care victima le prezinta;

☐ c) o pozitie cat mai confortabila

Verifica Ajuta Adauga persoana

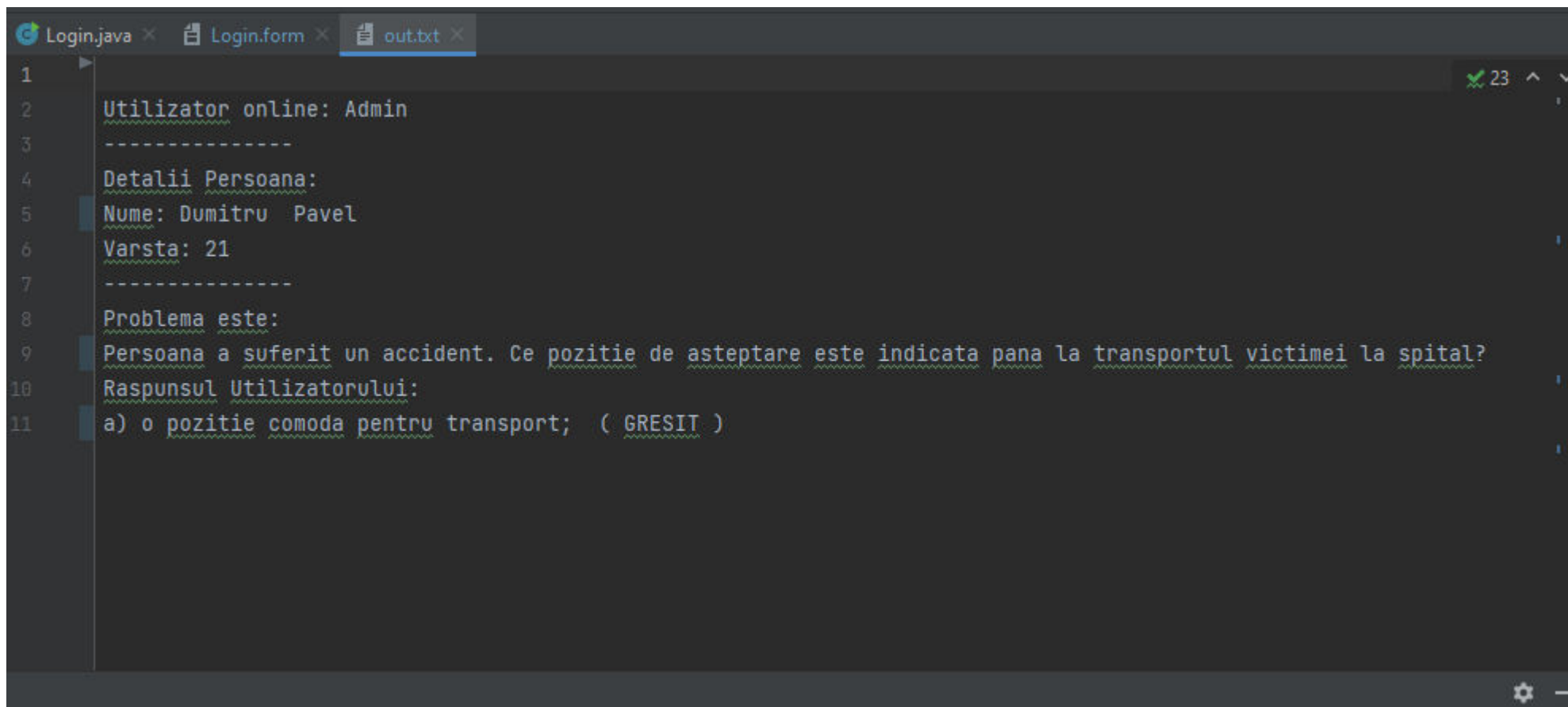
Butonul “Ajută”

Munteanu Mihaela
Dumitru Raul
Serban Cosmin
Ursu Stefan
Stan Cosmin
Stan Paul
Constantin Mihaela
Popescu Marian
Munteanu Cosmin
Ionescu Marian

Date Persoana:
Nume:
Numar matricol:
Varsta:

Verifica Ajuta Adauga persoana

Fisierul "Out.txt"

A screenshot of an IDE window with three tabs: 'Login.java', 'Login.form', and 'out.txt'. The 'out.txt' tab is active and shows a text file with the following content:

```
1
2  Utilizator online: Admin
3  -----
4  Detalii Persoana:
5  Nume: Dumitru Pavel
6  Varsta: 21
7  -----
8  Problema este:
9  Persoana a suferit un accident. Ce pozitie de asteptare este indicata pana la transportul victimei la spital?
10 Raspunsul Utilizatorului:
11 a) o pozitie comoda pentru transport; ( GRESIT )
```

The text is displayed in a dark-themed editor with line numbers on the left. A status bar at the bottom right shows a gear icon and a minus sign.

Butonul “Adauga Persoana”

The screenshot shows a software window with a title bar containing a small icon and standard Windows window controls (minimize, maximize, close). On the left side, there is a vertical list of names: Munteanu Mihaela, Dumitru Raul (highlighted with a blue background), Serban Cosmin, Ursu Stefan, Stan Cosmin, Stan Paul, Constantin Mihaela, Popescu Marian, Munteanu Cosmin, and Ionescu Marian. The main area of the window has a light green background. In the upper part of this area, there are labels for 'Date Persoana:', 'Nume:', 'Numar matricol:', and 'Varsta:'. In the lower part, there is a rounded rectangular box containing four input fields with labels: 'Introduceti numele persoanei:', 'Introduceti prenumele persoanei:', 'Introduceti numarul matricol:', and 'Introduceti varsta persoanei:'. Below these fields are two buttons: 'Cancel' and 'Adauga persoana in lista'. At the bottom of the window, there is a green bar with three buttons: 'Verifica', 'Ajuta', and 'Adauga persoana' (which is highlighted with a blue border).

Munteanu Mihaela
Dumitru Raul
Serban Cosmin
Ursu Stefan
Stan Cosmin
Stan Paul
Constantin Mihaela
Popescu Marian
Munteanu Cosmin
Ionescu Marian

Date Persoana:
Nume:
Numar matricol:
Varsta:

Introduceti numele persoanei:
Introduceti prenumele persoanei:
Introduceti numarul matricol:
Introduceti varsta persoanei:

Cancel Adauga persoana in lista

Verifica Ajuta Adauga persoana

Meniul “Adauga Persoana”

Introduceti numele persoanei:	<input type="text" value="Popescu"/>	←
Introduceti prenumele persoanei:	<input type="text" value="Ion"/>	←
Introduceti numarul matricol:	<input type="text" value="7243"/>	←
Introduceti varsta persoanei:	<input type="text" value="20"/>	←
<input type="button" value="Cancel"/>	<input type="button" value="Adauga persoana in lista"/>	

↗ ↖

Meniul “Adauga persoana”

The screenshot shows a software application window with a title bar containing a small icon and standard Windows window controls (minimize, maximize, close). The window is divided into three main sections:

- Left Panel:** A list of names: Munteanu Mihaela, Dumitru Raul, Serban Cosmin, Ursu Stefan, Stan Cosmin, Stan Paul, Constantin Mihaela, Popescu Marian, Munteanu Cosmin, Ionescu Marian, and Popescu Ion. The last item, "Popescu Ion", is highlighted with a blue background.
- Right Panel:** A large light green area containing the text "Date Persoana:" followed by labels for "Nume:", "Numar matricol:", and "Varsta:". Below this is a modal dialog box with four input fields and two buttons.
- Bottom Panel:** A green bar with three buttons: "Verifica", "Ajuta", and "Adauga persoana".

Modal Dialog Box:

- Introduceti numele persoanei:
- Introduceti prenumele persoanei:
- Introduceti numarul matricol:
- Introduceti varsta persoanei:
- Buttons: "Cancel" and "Adauga persoana in lista"

Butonul “Verifica”

The image shows a software application window. On the left is a list of names: Munteanu Mihaela, Dumitru Raul, Serban Cosmin, Ursu Stefan, Stan Cosmin, Stan Paul, Constantin Mihaela, Popescu Marian, Munteanu Cosmin, Ionescu Marian, and Popescu Ion. The name 'Popescu Ion' is highlighted. A blue rounded rectangle highlights a modal dialog box in the center. This dialog contains the text 'Date Persoana:' followed by 'Nume: Popescu Ion', 'Numar Matricol: 7243', and 'Varsta: 20'. Below this is a question: 'Persoana are caile respiratorii blocate in urma unui accident. Cum se pot debloca acestea?' with three radio button options: 'a) la locul accidentului prin interventii specifice;', 'b) numai in unitati medicale, folosindu-se instrumente speciale;', and 'c) indiferent unde, daca victima suporta aceasta interventie'. At the bottom of the dialog is a form with four input fields labeled 'Introduceti numele persoanei:', 'Introduceti prenumele persoanei:', 'Introduceti numarul matricol:', and 'Introduceti varsta persoanei:'. Below these fields are two buttons: 'Cancel' and 'Adauga persoana in lista'. At the bottom of the application window is a green bar with three buttons: 'Verifica', 'Ajuta', and 'Adauga persoana'. The 'Verifica' button is highlighted with a blue rounded rectangle.

Munteanu Mihaela
Dumitru Raul
Serban Cosmin
Ursu Stefan
Stan Cosmin
Stan Paul
Constantin Mihaela
Popescu Marian
Munteanu Cosmin
Ionescu Marian
Popescu Ion

Date Persoana:
Nume: Popescu Ion
Numar Matricol: 7243
Varsta: 20

Persoana are caile respiratorii blocate in urma unui accident. Cum se pot debloca acestea?

☐ a) la locul accidentului prin interventii specifice;
☐ b) numai in unitati medicale, folosindu-se instrumente speciale;
☐ c) indiferent unde, daca victima suporta aceasta interventie

Introduceti numele persoanei:
Introduceti prenumele persoanei:
Introduceti numarul matricol:
Introduceti varsta persoanei:

Cancel Adauga persoana in lista

Verifica Ajuta Adauga persoana

Vă mulțumim !