

FileHomeShareViewManage

Navigation pane

Preview paneDetails pane

Panes

Extra large iconsLarge iconsMedium iconsSmall iconsListDetailsTilesContent

Layout

Sort by

Group by

Add columns

Size all columns to fit

Current view

☐ Item check boxes

☒ File name extensions

☒ Hidden items

Hide selected items

Options

Show/hide


BackForwardUp

MizoramLocal Disk (D:)xampp7htdocspubpdf\_compositescreensjpg


Search jpg

FavoritesRecent placesDesktopDownloadsOneDriveHomegroupMizoramDesktopDocumentsDownloadsMusicPicturessrrbne@zoho.com (mizoram)VideosWindows PhoneLocal Disk (C:)Local Disk (D:)Local Disk (E:)Network


3 itemsState: Shared



1\_Perl.jpg




2\_Perl\_Foundation.jpg



3\_metacpan.jpg

3 items



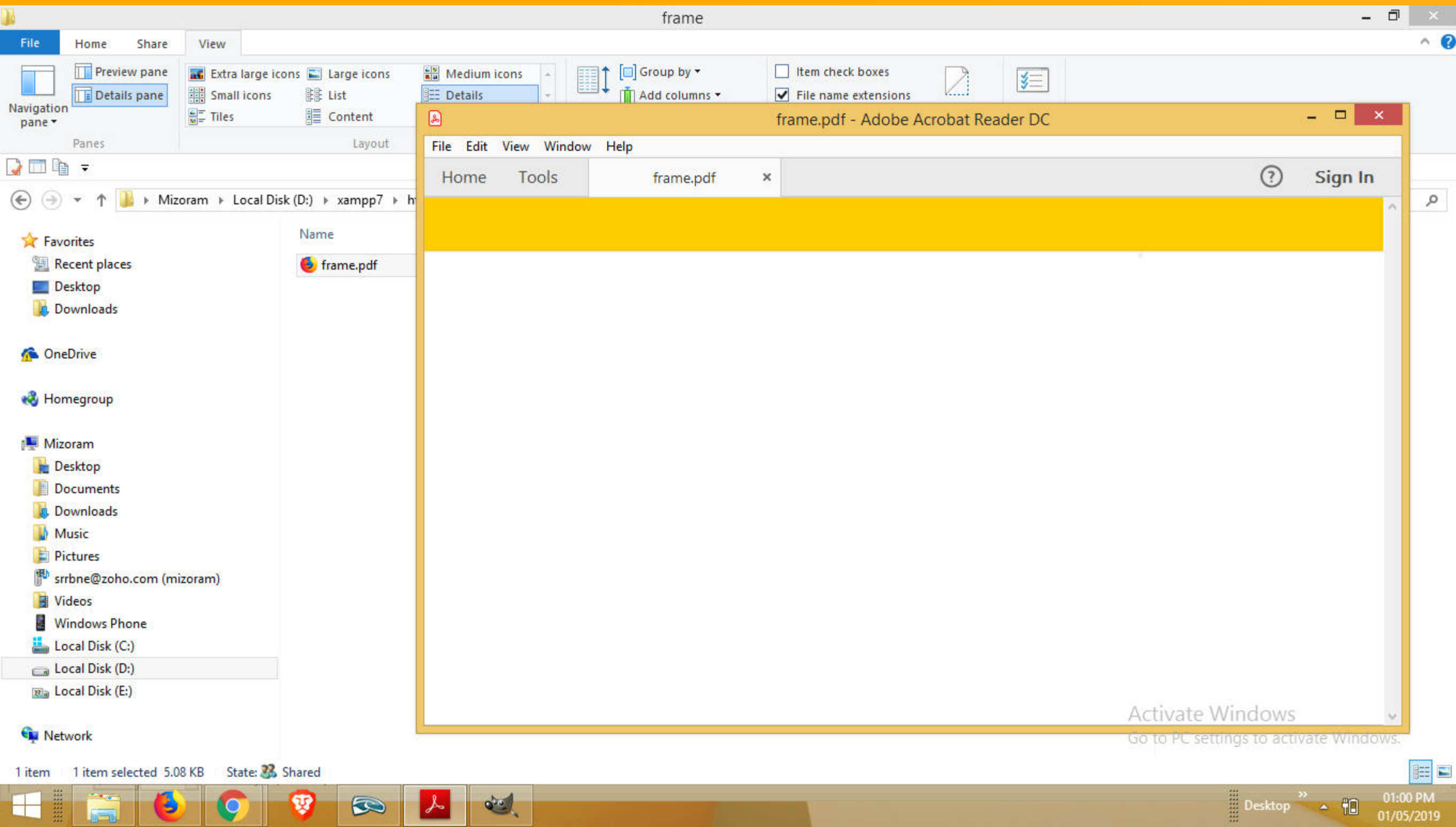
Availability: Available offline

Activate Windows

Go to PC settings to activate Windows.

Taskbar

System tray



D:\xampp7\htdocs\pub\pdf\_combine\demo\demo\_basic.pl - Notepad++

File Edit Search View Encoding Language Settings Tools Macro Run Plugins Window ?

index.html scrap.txt b\_combine\_img\_frame.pl b\_combine\_img.pl demo\_basic.pl

```
1  #!/usr/bin/perl -w
2
3      # set local lib path where PDF combine resides
4      BEGIN{ use lib '../lib'; }
5
6      use CGI::Carp qw/fatalsToBrowser/;
7
8      # include lib
9      use PDF::Combine;
10
11     print "Content-type:text/html\n\n";
12
13     # object instance with configuration
14     my $d = new PDF::Combine();
15
16     # set content dir where the images resides
17     $d->setContentDir("../content/jpg/demo");
18
19     # set output file name
20     $d->setFileOut("../pdf_out/composite_demo.pdf");
21
22     # file process
23     print (($d->process())?"Demo created with images &raquo; ".<a href=".$d->getFileOut().<_blank'>Open File</a><br>":"Error"
24     );
25     __END__
```

Activate Windows  
Go to PC settings to activate Windows.

File Successfully Created » [Open PDF](#)

Activate Windows  
Go to PC settings to activate Windows.



