


USER GUIDE

WELCOME TO HAL



SUMMARY

1. BEFORE PLAYING.....	2
1.2. ALLOW THE APP'S INSTALLATION ON YOUR PHONE.....	2
1.3. PAIRING YOUR DEVICE.....	3
1.4. DOWNLOADING THE APPLICATION.....	4
1.5. INSTALLING THE APPLICATION.....	4
1.6. USING HAL®.....	5
2. PLAYING.....	6
3. AFTER PLAYING.....	8
3.1. CHECKING YOUR SCORE.....	8
3.2. CHECKING THE BEST SCORES.....	10
4. FAQ HAL.....	11



1. BEFORE PLAYING

WITH YOUR HAL® IN HANDS, YOU MUST EDIT THE NECESSARY SETTINGS AND FOLLOW THE INSTRUCTIONS BELOW BEFORE PLAYING.



1.2. ALLOW THE APP'S INSTALLATION ON YOUR ANDROID® DEVICE
TO INSTALL THE HAL APPLICATION ON YOUR DEVICE, YOU MUST NAVIGATE TO SETTINGS → PERSONAL → SECURITY AND MAKE SURE THAT THE OPTION “UNKNOWN SOURCES” IS CHECKED (IMAGE 1).

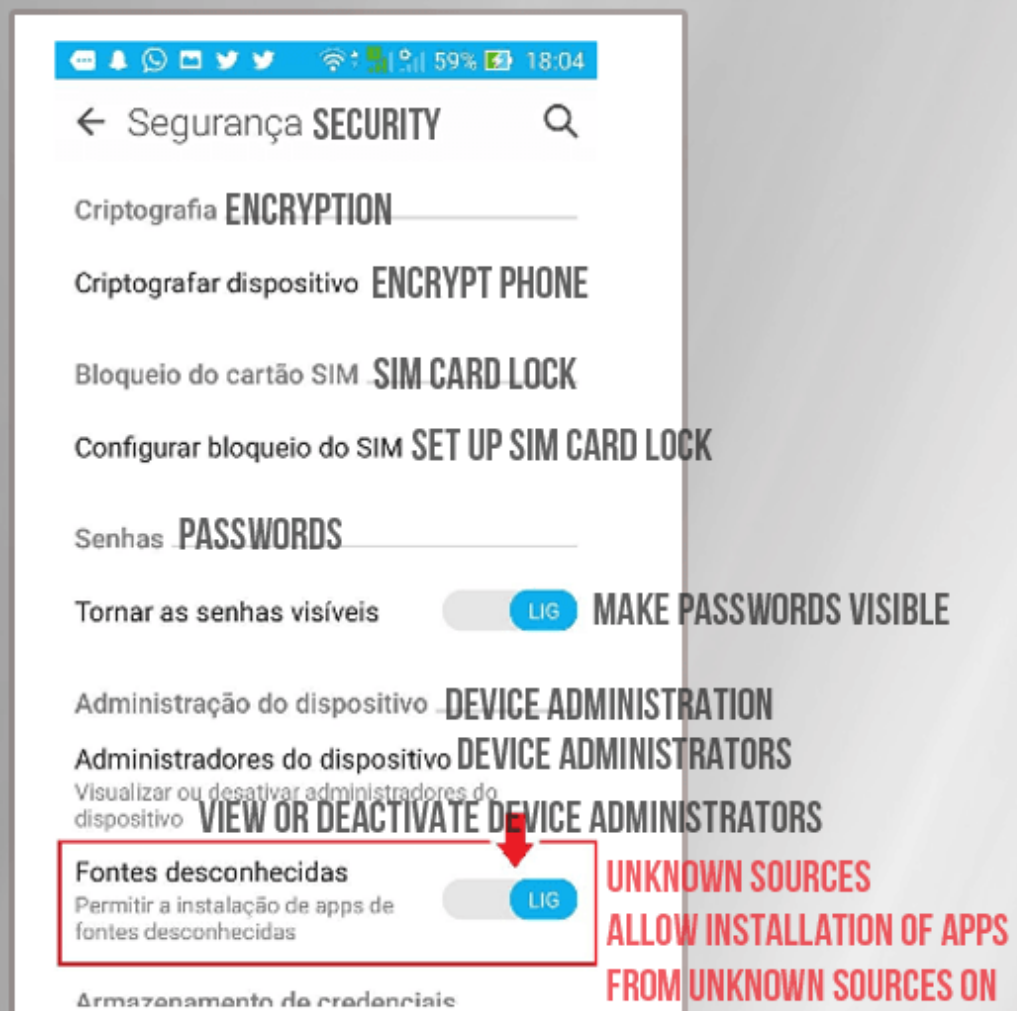


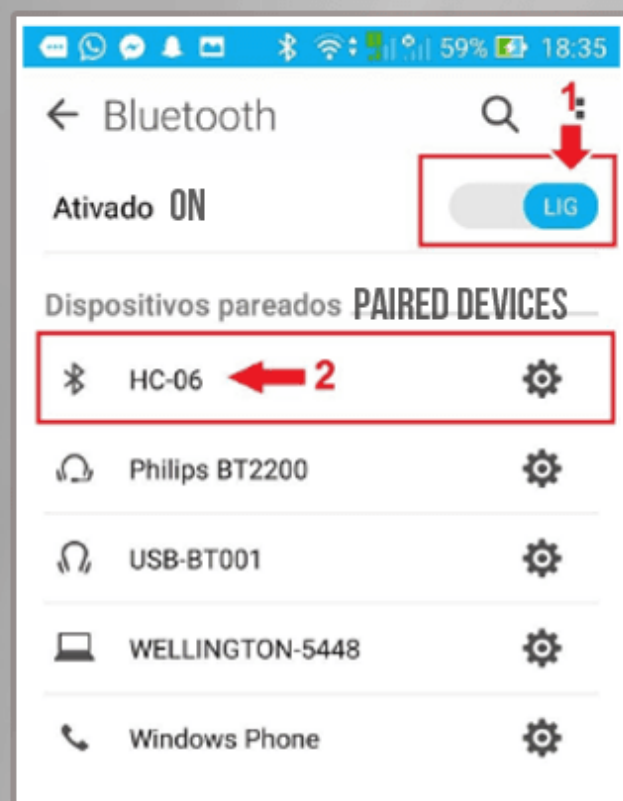
IMAGE 1. SETTINGS

1.3. PAIRING YOUR DEVICE

1. TURN ON YOUR HAL® ON THE BUTTON SHOWN ABOVE (IMAGE 2)



2. GO TO: SETTINGS → WIRELESS & NETWORKS → BLUETOOTH;
3. TURN ON YOUR BLUETOOTH;
4. FIND HC-06 ON THE AVAILABLE DEVICES LIST AND PAIR YOUR DEVICE WITH IT;
5. WHEN THE DEVICES REQUESTS A PASSWORD, TYPE "0000".
6. IF THE PAIRING IS FINISHED, YOUR PHONE SCREEN WILL BE SIMILAR TO THIS (IMAGE 3):



ON

IMAGE 3. BLUETOOTH

1.4. DOWNLOADING THE APPLICATION

TO DOWNLOAD THE APP, VISIT THIS WEBPAGE:
WWW.HAL.ESY.ES/DOWNLOAD/.

1.5. INSTALLING THE APPLICATION

ON YOUR MOBILE DEVICE, GO TO THE DOWNLOADS FOLDER
AND LOCATE THE FILE HAL.APK. TAP ON THIS FILE (LEFT IMAGE 4).
AN INSTALLATION WINDOW WILL OPEN UP.
TAP ON INSTALL (RIGHT IMAGE 5).

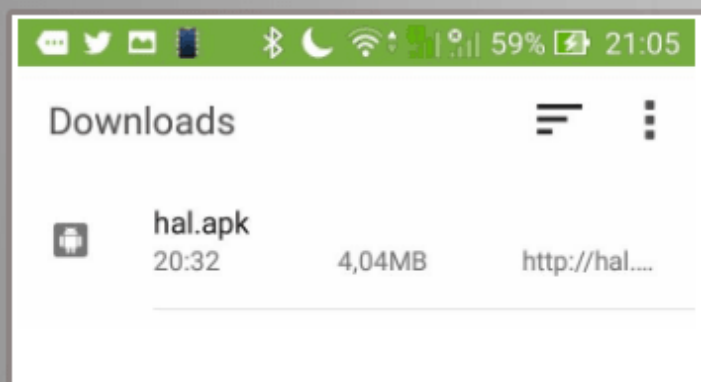


IMAGE 4. DOWNLOADS

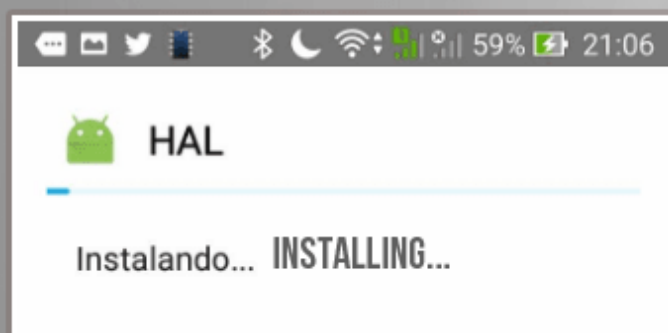


IMAGE 6. PROCESSING

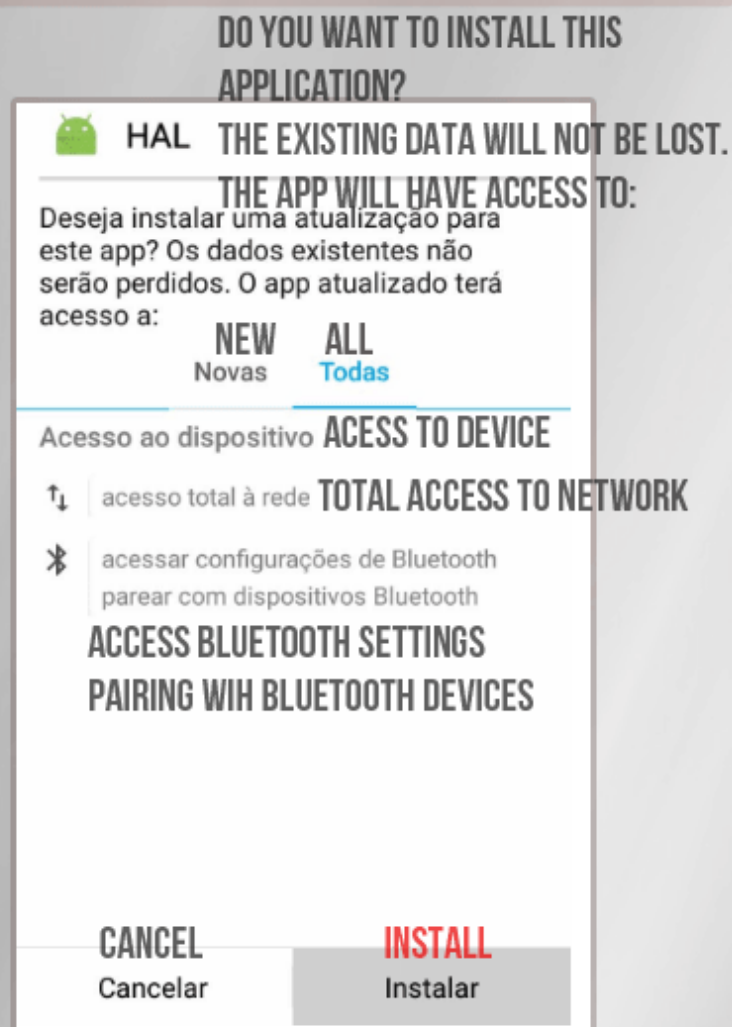


IMAGE 5. INSTALL

1.6 USING HAL®

AFTER THE INSTALLATION IS FINISHED, LOCATE THE APPLICATION NAMED HAL IN YOUR APP FOLDER AND PIN IT TO YOUR START MENU. TAP ON THE TILE ICON TO ENTER THE APP. IF YOU OPEN IT WITH YOUR BLUETOOTH OFF, THE DEVICE WILL REQUEST YOU TO TURN BLUETOOTH ON. AGREE TO THAT. NOW YOU CAN ENJOY THE GAME!

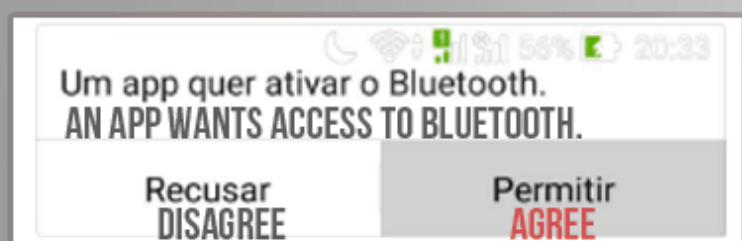


IMAGE 7. FINAL STEP

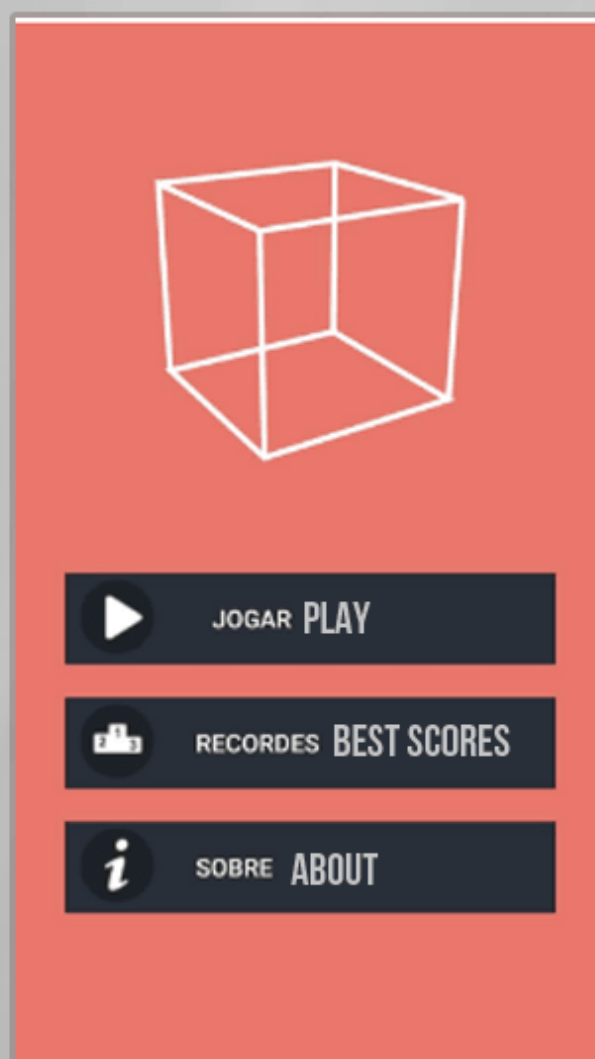


IMAGE 8. GAME ON!

2.PLAYING

TO PLAY THE GAME, FOLLOW THESE INSTRUCTIONS:



1. TURN ON YOUR HAL® ON THE BUTTON SHOWN ABOVE (IMAGE 9);



2. OPEN THE APPLICATION;

3. TAP ON “PLAY”;

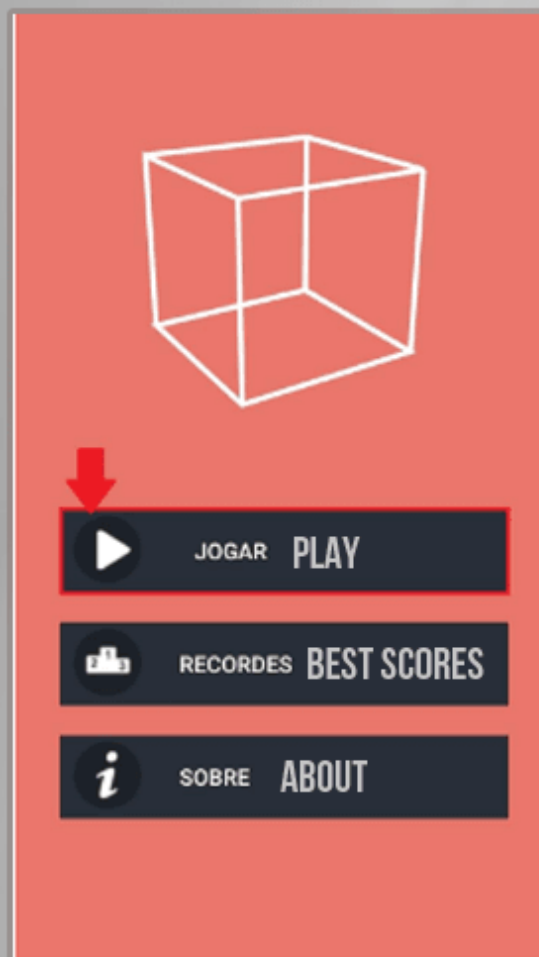


IMAGE 10. PLAYING THE GAME

4. WAIT UNTIL THE CONNECTION BETWEEN YOUR PHONE AND THE GAME DEVICE IS COMPLETED;

A. IF THE CONNECTION TAKES MORE THAN 1 (ONE) MINUTE OR THE APPLICATION STOPS WORKING, CHECK IF THE STEP 1.3 OF THIS USER GUIDE WAS COMPLETED AND IF THE GAME DEVICE IS ON (IMAGE 11).

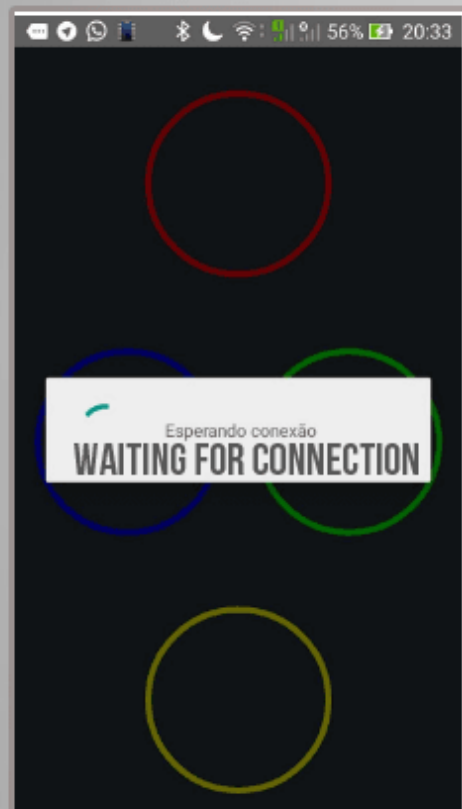


IMAGE 11. CONECTION

5. YOUR CUBE WILL EMIT A COLOR AND A SOUND. REPEAT THE COLOR SHOWN BY TAPPING ON THE CIRCLE WITH THE RESPECTIVE COLOR ON YOUR PHONE SCREEN;

6. THE GAME WILL ADD OTHER COLORS TO THE SEQUENCE. KEEP REPEATING THE SEQUENCE UNTIL YOU CAN;

7. GOOD LUCK!

3.AFTER PLAYING

3.1. CHECKING YOUR SCORE

AFTER PLAYING, THE GAME WILL SHOW YOUR SCORE (IMAGE 12);

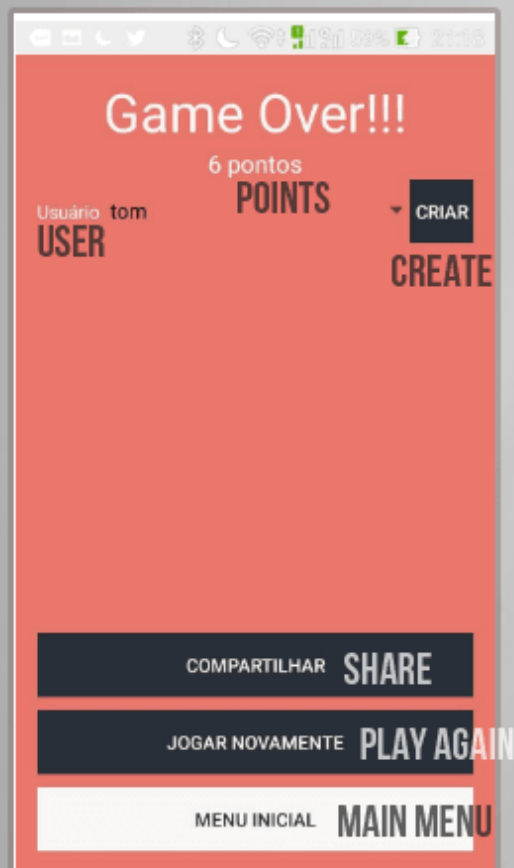


IMAGE 12. SCORE

YOU CAN:

1. CREATE AN USER BY TAPPING ON “CREATE” (IMAGE 13);

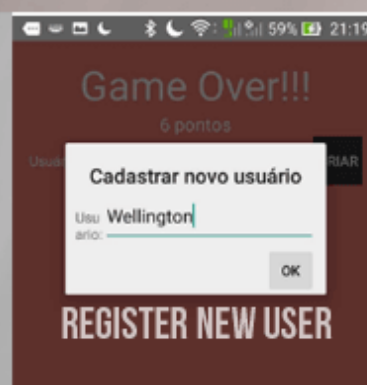


IMAGE 13. USERS

2. SHARE YOUR RESULT WITH YOUR FRIENDS:

A. TAP ON "SHARE";

B. CHOOSE THE APP TO SHARE YOUR SCORE (IMAGE 14);

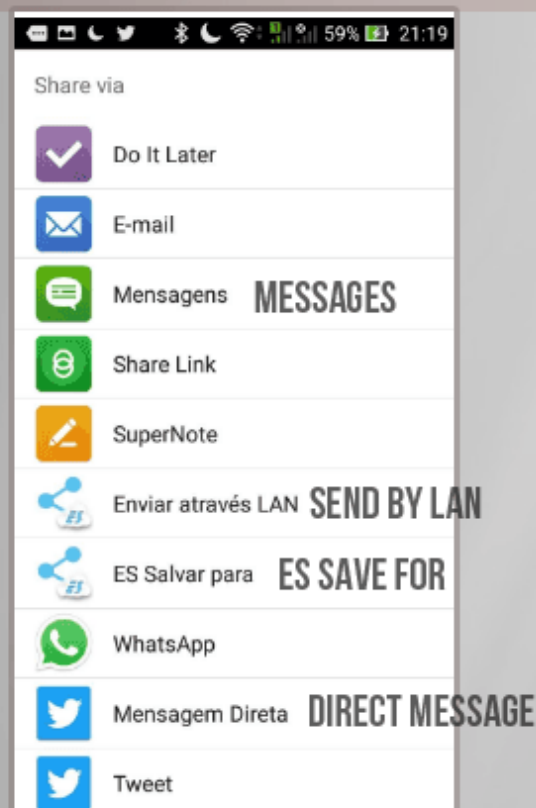


IMAGE 14. SHARING

C. SHOW HOW GOOD YOU ARE! (IMAGE 15);



IMAGE 15. SHARED!

3.2. CHECK THE BEST SCORES

RETURNING TO THE MAIN MENU, TAP ON “BEST SCORES” TO CHECK THEM (IMAGE 16);

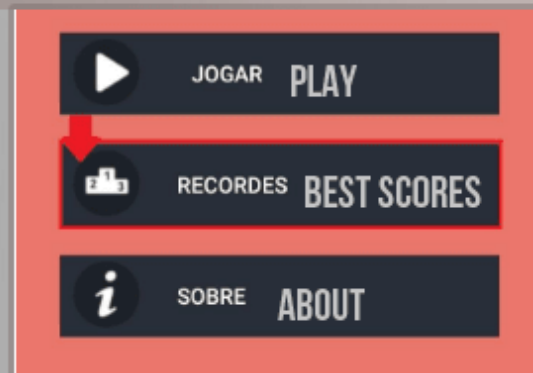


IMAGE 16. INTERFACE

1. LOCAL BEST SCORES: SHOWS THE BEST SCORES ACHIEVED ON THIS MOBILE DEVICE;

2. GLOBAL BEST SCORES: SHOWS THE BEST SCORES ACHIEVED BY ANY PLAYER AROUND THE WORLD (IMAGE 17);

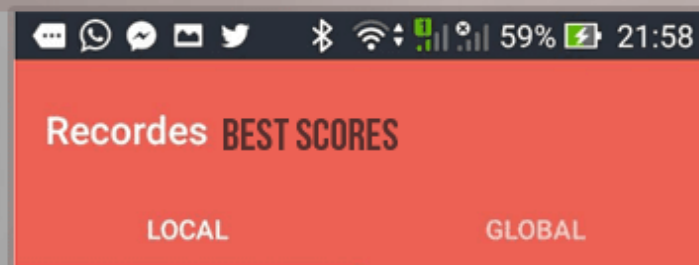


IMAGE 17. LOCAL AND GLOBAL

ALL THE USERS IN BOLD (AS THE EXAMPLE IN THE FIRST PLACE) ARE SCORES ACHIEVED ON YOUR MOBILE DEVICE (IMAGE 18).

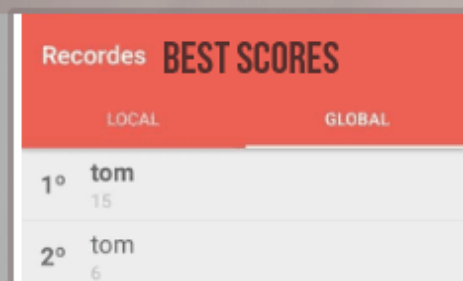


IMAGE 18. SCORES

4. FAQ (FREQUENTLY ASKED Q.)

1) HOW TO REPLACE HAL'S BATTERY?

UNSCREW THE LID ON THE BOTTOM OF THE CUBE; REMOVE THE LID AND THE 9V BATTERY CAREFULLY. PLACE THE NEW BATTERY ON THE ASSIGNED LOCATION, CLOSE AND SCREW THE LID.

2) HOW TO PAIR HAL WITH MY PHONE?

FOLLOW THE INSTRUCTIONS ON SECTION 1.3 OF THIS USER GUIDE.

3) I HAVE AN IPHONE, HOW CAN I PLAY HAL?

THERE IS NOT AN AVAILABLE VERSION OF HAL FOR IOS, BUT WE INTEND TO DEVELOP ONE IN THE FUTURE.

4) MY HAL STOPPED WORKING, WHAT SHOULD I DO?

CALL OUR CALL CENTER (+55 51 82 18 3769).

5) MY SCORE WAS NOT SAVED ON THE GLOBAL BEST SCORES RANKING, WHAT HAPPENED?

IF YOUR SCORE WAS NOT SAVED ON OUR SYSTEM, IT PROBABLY HAPPENED BECAUSE THERE WAS A CONNECTION ERROR, MOST LIKELY BECAUSE OF INTERNET UNAVAILABILITY.