

\$10.23M

Revenue

\$104.44

Average of adr

367.94K

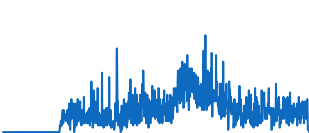
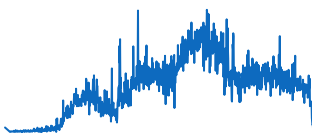
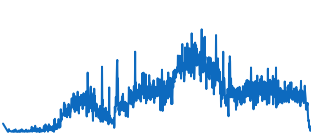
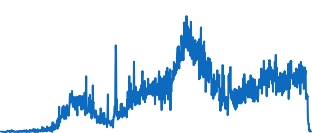
Total\_night

25.80%

Average of Discount

8.69K

Car Parking Space



country



All

hotel



All

reservation\_status\_date



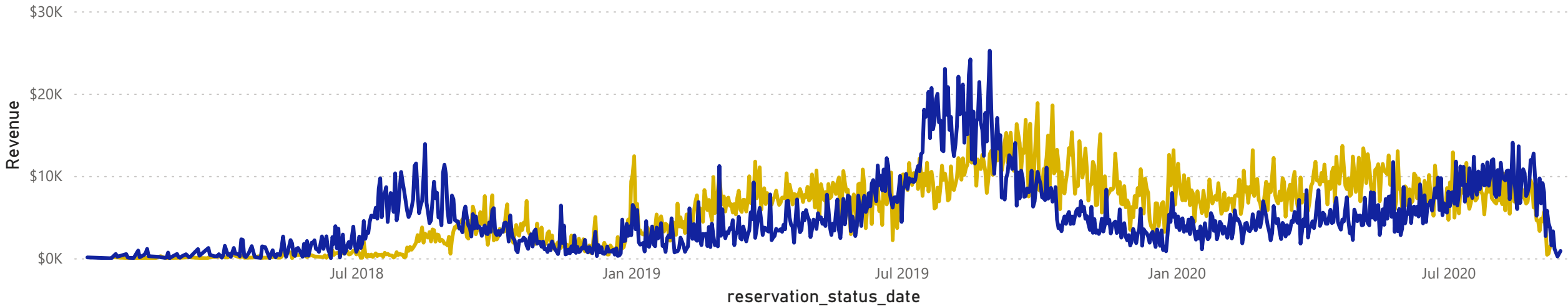
10/17/2014

9/14/2020



Revenue by reservation\_status\_date and hotel

hotel City Hotel Resort Hotel



Year	Revenue	required_car_parking_spaces	Parking Percentage
2014	\$276.32	0.00	0.00%
City Hotel	\$276.32	0.00	0.00%
Resort Hotel	\$0.00	0.00	0.00%
2018	\$1,228,662.34	1,283.00	2.49%
City Hotel	\$425,842.50	185.00	0.95%
Resort Hotel	\$802,819.84	1,098.00	3.43%
2019	\$5,490,161.46	5,161.00	2.50%
City Hotel	\$3,035,949.01	1,384.00	1.29%
Resort Hotel	\$2,454,212.44	3,777.00	3.80%
2020	\$3,512,222.13	2,248.00	2.05%
City Hotel	\$2,023,758.28	532.00	0.88%
Resort Hotel	\$1,488,463.84	1,716.00	2.51%
Total	\$10,231,322.24	8,692.00	2.36%

Revenue by hotel

