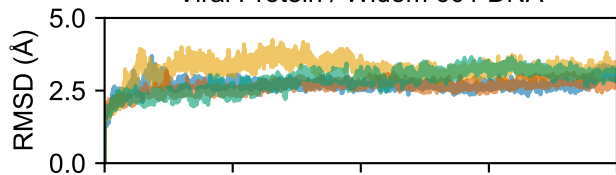


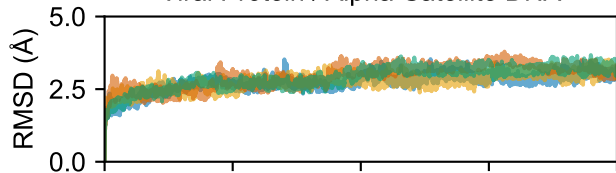
# Inter-Subunit RMSD Dynamics: Dimer–Tetramer Interface

## Dimer 1

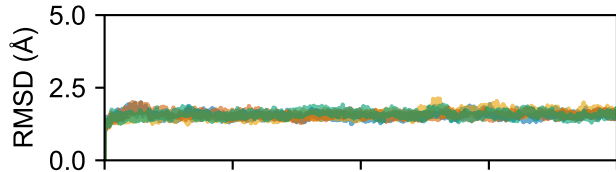
Viral Protein / Widom 601 DNA



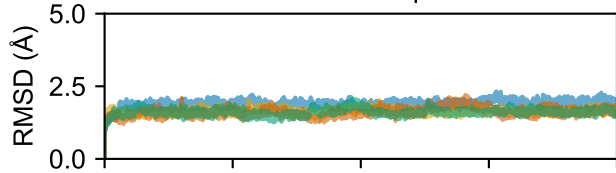
Viral Protein / Alpha-Satellite DNA



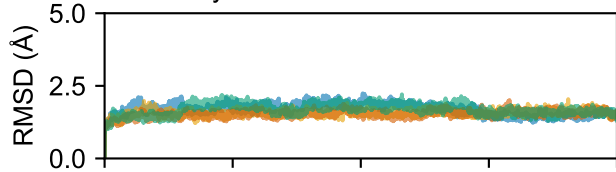
Truncated Euk. Protein / Widom 601 DNA



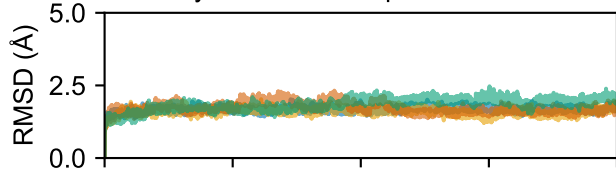
Truncated Euk. Protein / Alpha-Satellite DNA



Eukaryotic Protein / Widom 601 DNA

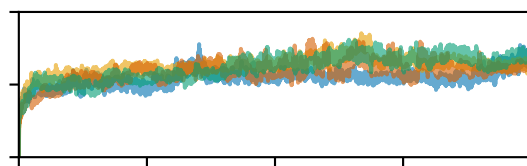


Eukaryotic Protein / Alpha-Satellite DNA

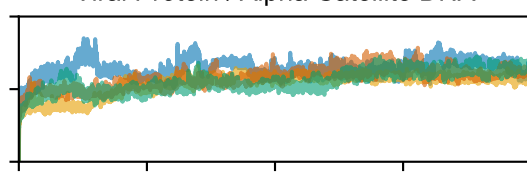


## Dimer 2

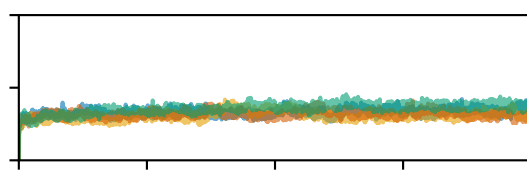
Viral Protein / Widom 601 DNA



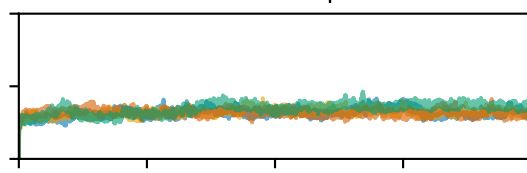
Viral Protein / Alpha-Satellite DNA



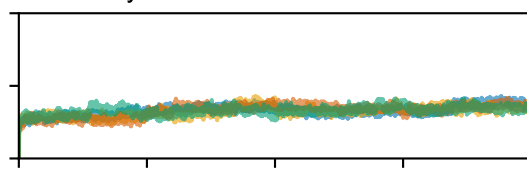
Truncated Euk. Protein / Widom 601 DNA



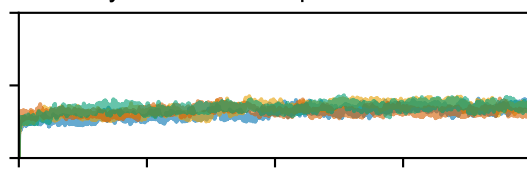
Truncated Euk. Protein / Alpha-Satellite DNA



Eukaryotic Protein / Widom 601 DNA



Eukaryotic Protein / Alpha-Satellite DNA



Time (μs)

Time (μs)

