

West Michigan Users Group



Slides:
bit.ly/BDI_2018

Agenda: 1st Session

What is R? What is WMRUG?

Announcements

Upcoming conferences, local R jobs, Current Events



What is R?

Paul Egeler, Spectrum Health




R for Report Automation

Aaron Clark, Advanced Radiology Services

Slides:
bit.ly/BDI_2018

Agenda: 2nd & 3rd Session



When Less is More: Picking your R (starter) Toolkit

Randall Pruim, Calvin College

9:20am - Grand Gallery B



Statistical Machine Learning with R

David Zeitler, Grand Valley State University

10:25am - Grand Gallery B

What is R?



what is R?



All

Videos

News

Shopping

Images

More

Settings


Tools

About 1,630,000,000 results (0.71 seconds)

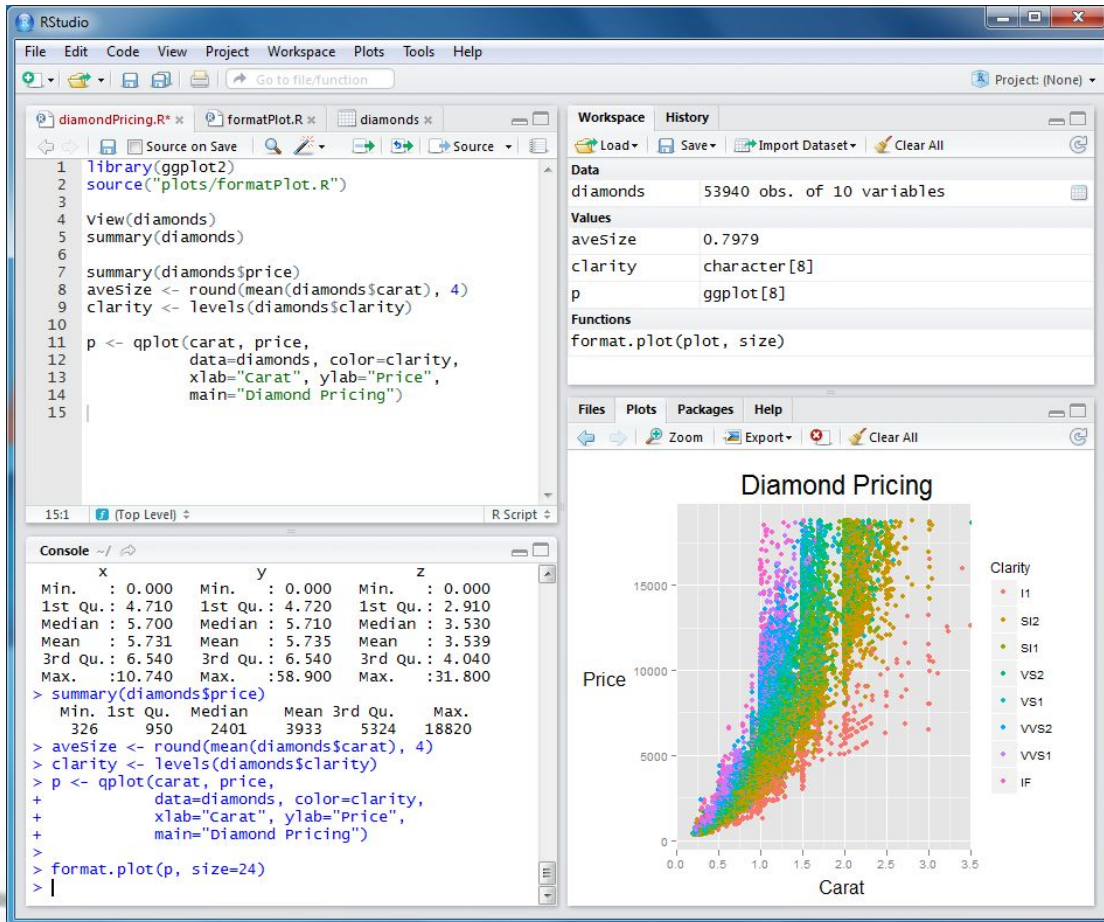
R is an open source programming language and software environment for statistical computing and graphics that is supported by the **R** Foundation for Statistical Computing. The **R** language is widely used among statisticians and data miners for developing statistical software and data analysis.

R (programming language) - Wikipedia

[https://en.wikipedia.org/wiki/R_\(programming_language\)](https://en.wikipedia.org/wiki/R_(programming_language))

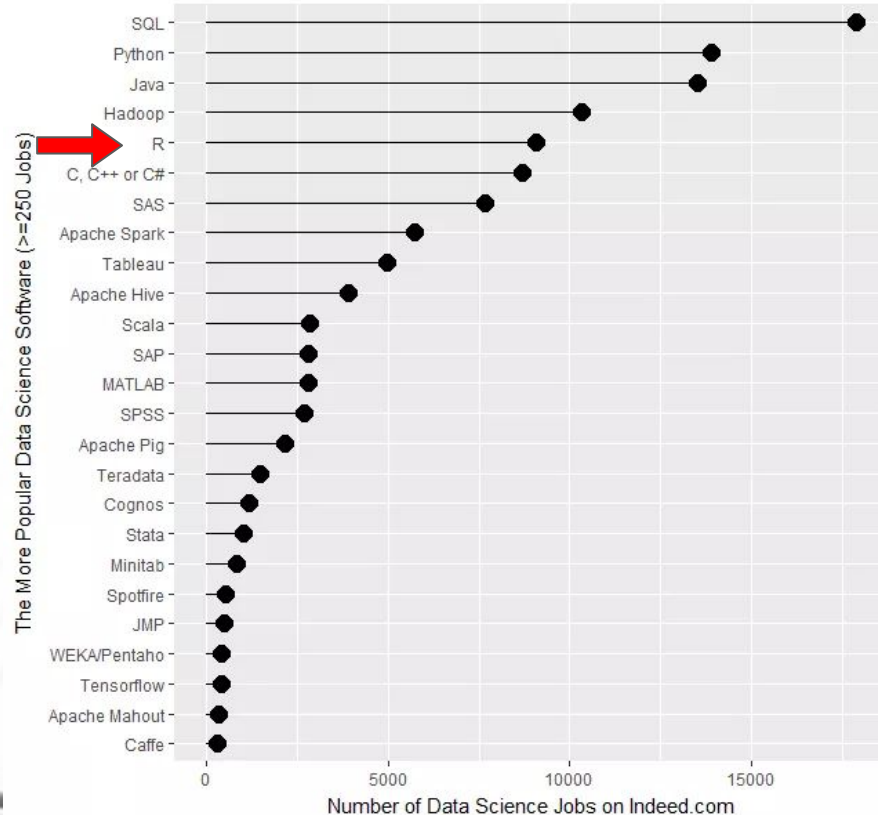


What is R?



What is R?

Data Science Jobs by Language/Software (Feb 2017)



IEEE 2018 Top Enterprise Programming Languages: Derived from search, social media, and job listing trends

Language Rank	Types	Spectrum Ranking
1. Python	Web, Mobile, Enterprise, Embedded	100.0
2. C++	Mobile, Enterprise, Embedded	99.7
3. Java	Web, Mobile, Enterprise	97.5
4. C	Mobile, Enterprise, Embedded	96.7
5. C#	Web, Mobile, Enterprise	89.4
6. PHP	Web	84.9
7. R	Enterprise	82.9
8. JavaScript	Web, Mobile	82.6
9. Go	Web, Enterprise	76.4
10. Assembly	Embedded	74.1

Language Types (click to hide)

☒ Web
 ☒ Mobile
 ☒ Enterprise
 ☒ Embedded

What is WMRUG?

<- 'West Michigan R Users Group'

A Community to

- Learn
- Share
- Innovate
- Troubleshoot
- Network




A Mini BDI: For R-Users, by R-users!

Meet Monthly on 3rd Tuesdays

Usually @ GVSU's Downtown Campus

bit.ly/BDI_2018



Call for Presenters!

Lightning Talks:

- 10 min talk with 5 minutes for questions
- Great opportunity for students

R Use-cases

- 30-50 min talk with time for questions

In Either case...

- Get R-swig
- Add presentation to Resume/CV
- Share your knowledge!



Next Meeting: Tues, Oct 16th



R for the Full Analytics Stack
Paul Egeler, Spectrum Health

6p - 8p
DEV 121E
Pew Campus
GVSU



Announcements

Upcoming Conferences/Talks with R Topics

Global Data Science Conference: Sep 25 - 27

Boston, MA

<http://globalbigdataconference.com/>



Open Data Science Conference: Oct 31 - Nov 3

San Francisco, CA

<https://odsc.com/>



Data Science Pop-up: Oct 30

Chicago, IL

<https://popup.dominodatalab.com/>



Rstudio Conf: Jan 15 - 18

Austin, TX

<https://www.rstudio.com/conference/>

rstudio::conf


from  R Studio

Announcements

New Remote R Jobs

In the last month... via r-users.com

Part-Time	Big Data Discovery Automation in Digital Health (5-10 hours per week)	Anywhere	7 Sep 2018
MedStar Institutes for Innovation – Posted by Praxiteles			

Full-Time	R&D Database Developer		10 Aug 2018
Crescendo Technology Ltd – Posted by Crescendo –  Anywhere			

Full-Time	Algorithm Developer		10 Aug 2018
Crescendo Technology Ltd – Posted by Crescendo –  Anywhere			

REMOTE Senior Data Scientist- Supply Chain Forecasting

Surge - No office location

Remote

[r](#) [python](#) [sql](#) [machine-learning](#)

Predictive Modeling & Data Analytics Lead

DW Simpson Global Actuarial Recruitment

United States

Announcements

New Local R Jobs

In the last month... via r-users.com

Senior Software Developer - new

Initech Global

Grand Rapids, MI 49546

Needs experience in object-oriented programming on Python, R, java or .Net

Research Associate - Cancer Metabolism

Van Andel Institute ★★★★★ 8 reviews

Grand Rapids, MI

R), and experience with the analysis of large data sets (i.e. Research Associate –

Bioinformatics Research Scientist

Van Andel Institute ★★★★★ 8 reviews

Grand Rapids, MI

Experience in R (Required) and at least one other programming/scripting language

Computational Biologist - Epigenetics in Metabolism

Van Andel Institute ★★★★★ 8 reviews - Grand Rapids, MI

Consulting Advanced Analytics Analyst - new

Steelcase ★★★★★ 436 reviews

Grand Rapids, MI 49508

Research Associate-Fixed Term - new

Michigan State University ★★★★★ 543 reviews

Grand Rapids, MI

The ideal candidate should have experience with eye-tracking methodology and analyses, programming knowledge, and experience using R, MATLAB, or Python

Senior Business Intell Analyst (Supply Chain)

Spectrum Health ★★★★★ 602 reviews - Walker, MI

Computational biologist - peds oncology program

Spectrum Health ★★★★★ 602 reviews

Grand Rapids, MI

Programming experience in R and Unix. Experience - Bioinformatics, especially DNA sequence analysis, R programming, and laboratory information management...

Biostatistician Lead Peds Oncology Research Program

Spectrum Health ★★★★★ 602 reviews

Grand Rapids, MI

Pricing Data Analyst

Meijer ★★★★★ 6,648 reviews - Grand Rapids, MI

1st Lightning Talk

What is R?

-Paul Egeler, Spectrum Health



Overview



R is a Statistical Programming Language

Free and Open Source Software (FOSS)

Highly Extensible

Domain Specific Language (DSL)

Popular

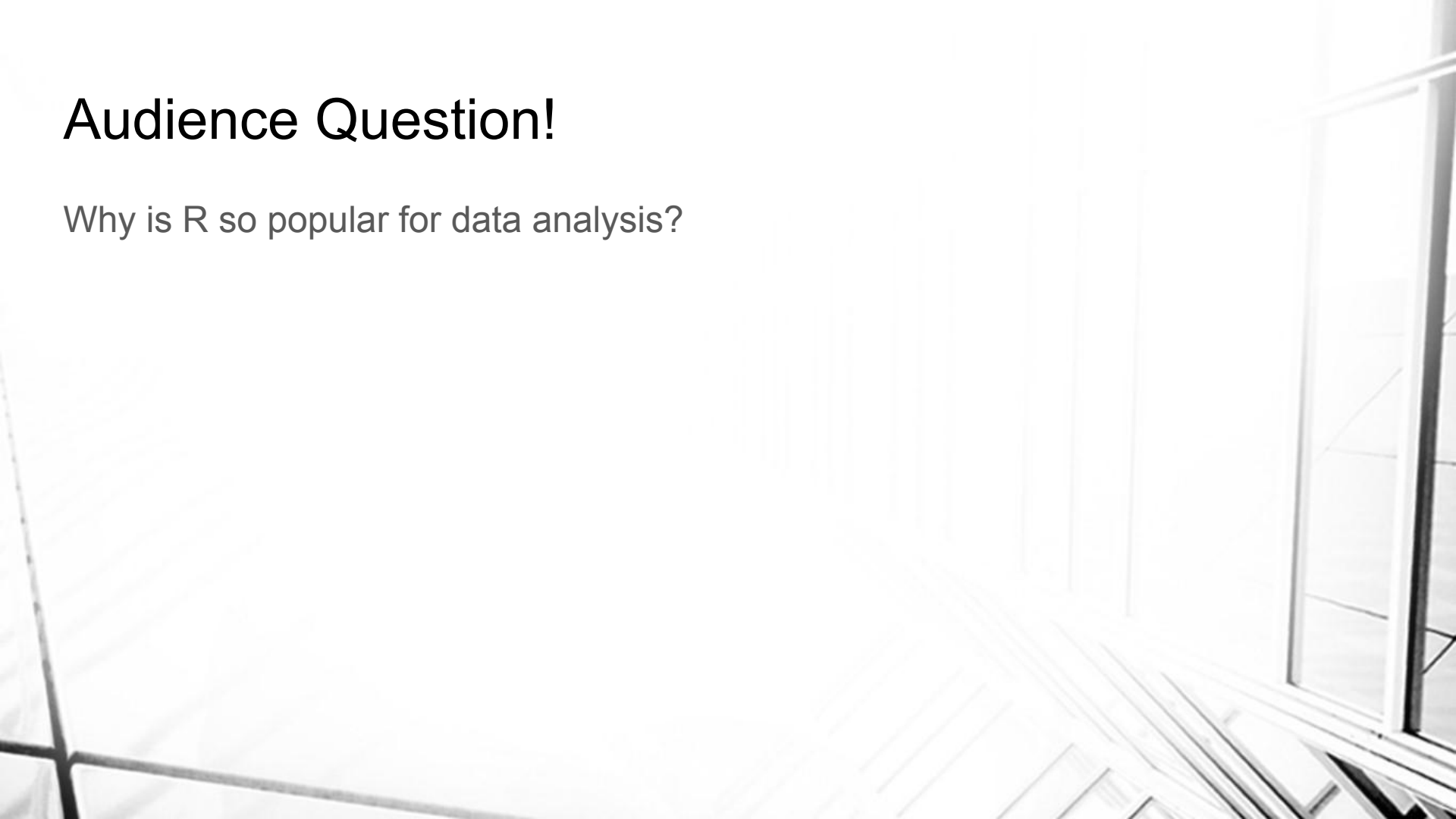
Dynamic Typing

Interpreted

Object-oriented

Audience Question!

Why is R so popular for data analysis?



How do you interact with R?

Command Line Interpreter

Batch

Inside other analytics and BI tools

Integrated Development Environment (IDE)

- **RStudio**
- ESS
- VS Code
- VIM
- Eclipse
- Sublime
- Many others!

Use Cases

- Statistics
- Data Mining / Machine Learning
- Plots and Visualization
- Bioinformatics (Bioconductor)
- ETL
- GIS
- Web
- Image manipulation
- Grab bag (Hex stickers, Image macros)

Mainstream

R Communities

RStudio and Tidyverse

Bioconductor

ROpenSci

Omegahat

R Ladies

Stack Overflow, GitHub, Twitter, etc.

Did I mention Meetup Groups!?!
➔

The background of the slide is a bright, overexposed photograph of an interior space. On the right side, a staircase with light-colored wooden steps and a glass railing is visible. A large window with a white frame is also present, showing a bright outdoor scene. The overall lighting is very bright, creating a high-key effect.

Demo

2nd Lightning Talk

R for Report Automation

-Aaron Clark, Advanced Radiology Services

A Typical “Old School” Reporting Process



Download/ Query Data. Plop into excel for cleaning, summarizing, & graphics



Copy and paste tables and graphics into Word. Perhaps add some notes/narration.



Print as PDF!



Compose and email and attach PDF.

Script the Process in R



Why Change?

- Weave together a narrative of text, graphics, and code, so everything's in one place file!
- Makes analysis very shareable/ reproducible
- You can Scale the process up! More reports != more work
- Use multiple languages, like Python & SQL
- Supports many output formats: HTML, Word, PDF, Slides, etc
- Fast
- Easy

~~A Real World~~ Example



x160+





x32

Demo!

Code: bit.ly/BDI_2018

Demo:



With Great Power Comes Great Responsibility

-Ben Parker



Mentee Shift Productivity Report Generator

Report Inputs

Date range:

07/01/2017 to 06/30/2018

Most Recent Available Data: 2018-09-10

Most Recent Completed Quarter: 2018 Q2

Select Physician(s)

Delivery Options

How do you want to receive the report(s)?

- ☒ Email Each Report, one at a time
☐ Download to folder on P-Drive

Send Email(s) to:

Generate Reports

Physicians Graduating the Mentee Program

Graduating Quarter:

2

Of Year:


2018

Hired during Quarter 2 of 2015

Last Name	First Name	Status	Hire Date
Humphrey	Kathryn	Full Time	2015-04-01



Shiny App Report Generator



Questions?

Next Meeting: Tues, Oct 16th



R for the Full Analytics Stack
Paul Egeler, Spectrum Health

6p - 8p
DEV 121E
Pew Campus
GVSU

