



Net ID: School




Main Page



Grades



Contacts



Preferences

### Announcements

~~~~~ 2 hours ago  
~~~~~ 8 hours ago  
~~~~~ 2 days ago  
~~~~~ 3 days ago

### Classes

CS 465 HW2 due 10/31  
CS 473 HW4 due 11/3  
CS 242 MP2 due 10/27  
CS 411 MP2 due 10/28

### Calendar

| Mon | Tues | Wed | Thurs | Fri | Sat | Sun |
|-----|------|-----|-------|-----|-----|-----|
| 1   | 2    | 3   | 4     | 5   | 6   | 7   |
| 8   | 9    | 10  | 11    | 12  | 13  | 14  |
| 15  | 16   | 17  | 18    | 19  | 20  | 21  |
| 22  | 23   | 24  | 25    | 26  | 27  | 28  |
| 29  | 30   | 31  |       |     |     |     |

### Messages/collaborations




Announcements: Shows current announcements and when they were posted.

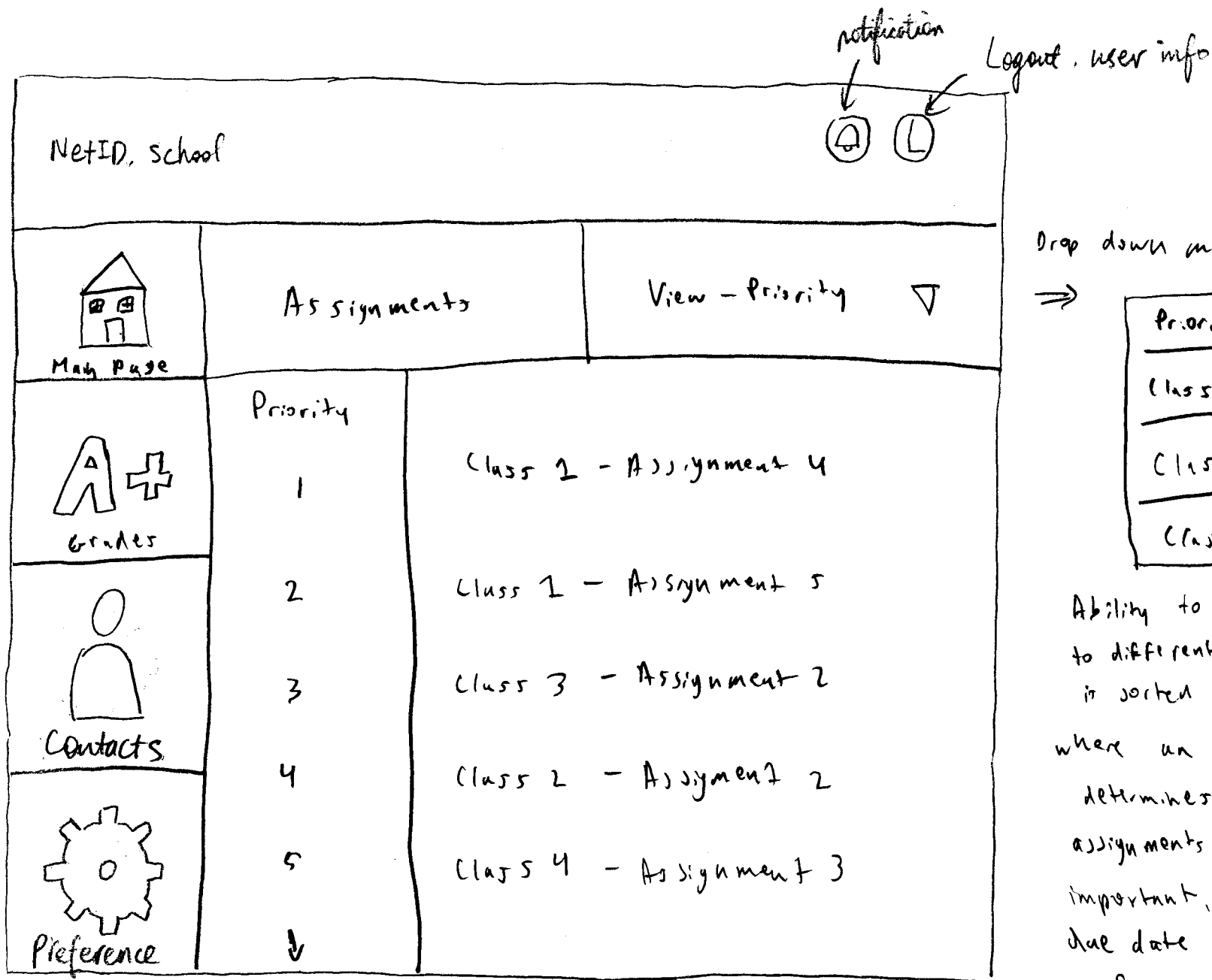
Classes: Shows the course name and the next homework assignment due date.

Calendar: Shows dates of class events (i.e., exam dates or project/homework due dates).

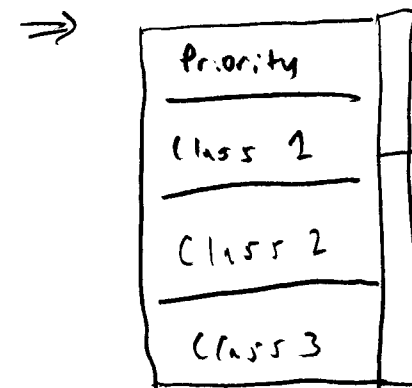
Messages: Any messages from TAs, instructors, or group members.

Overview: The buttons were made very big so that the user can immediately know what it is for without having to click on the button to find out.

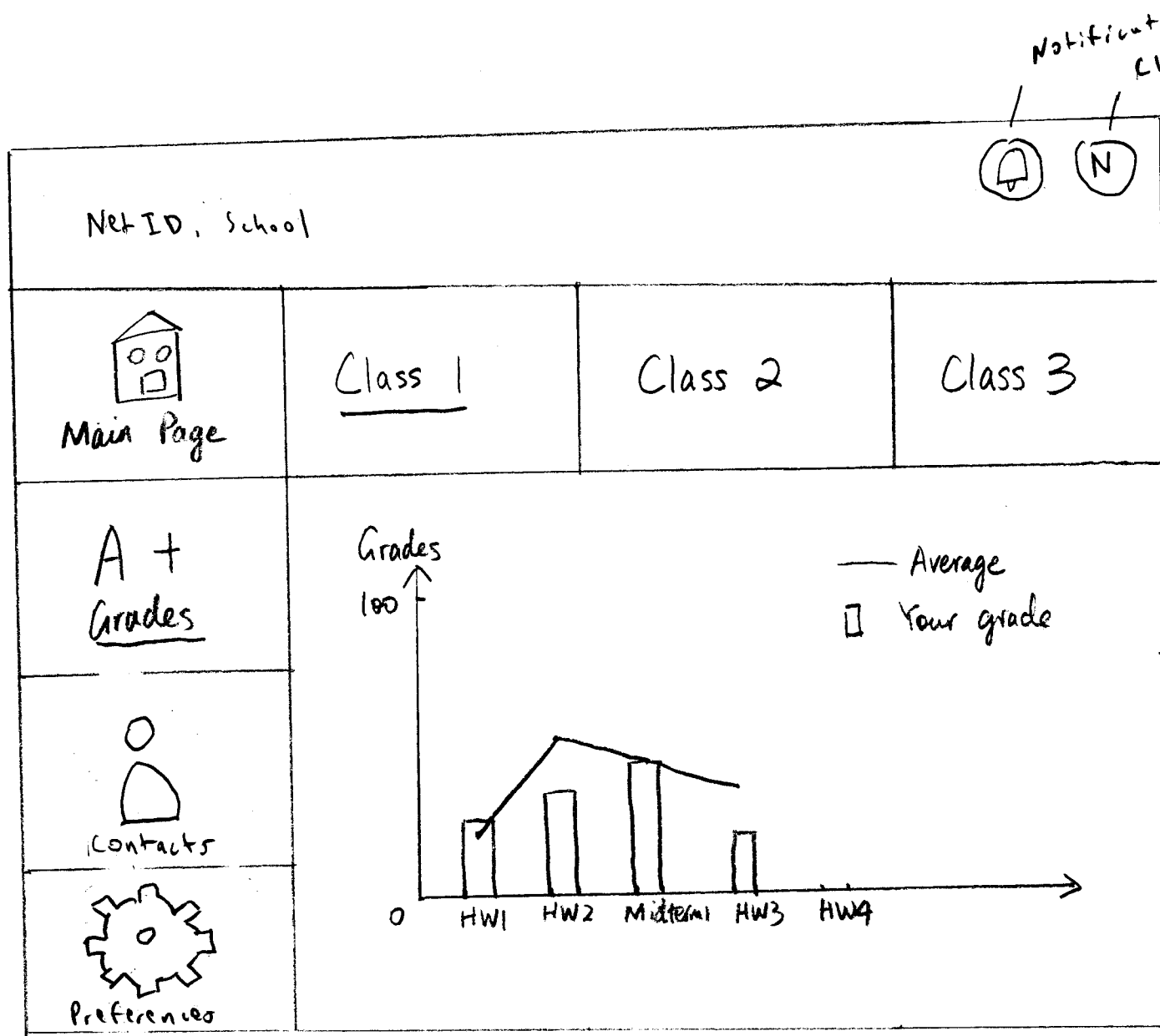




Drop down menu



Ability to switch to different views. Default is sorted by priority, where an algorithm determines what assignments are the most important, based on due date and class performance.



Explain:

Button:

Main Page: go to main page;

Grades: checking grades;

Preference: user settings;

Log out: log out.

Class x: whatever class you want to check.

Graph: the bar is your grades, and line represents the average grade.