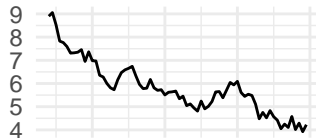
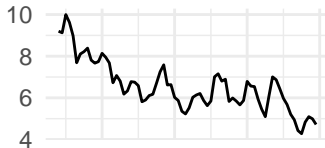


# Series simuladas (log)

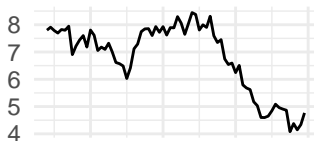
L\_GC



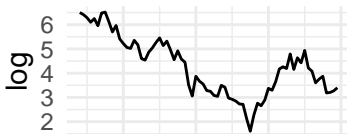
L\_GG



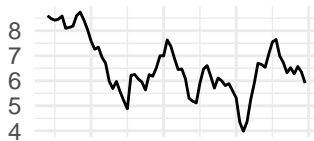
L\_GK



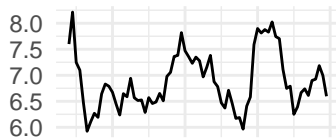
L\_ICE



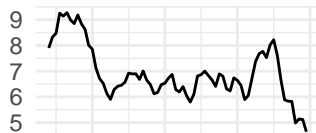
L\_IF



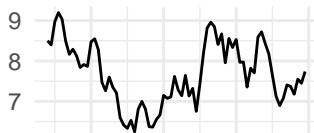
L\_IR



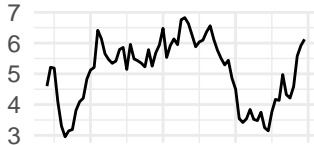
L\_IVA



L\_PIB



L\_PP



2010-2015-2020-2025-1

2010-2015-2020-2025-1

2010-2015-2020-2025-