

Manual BOOK POS-LARAVEL



PPKD JAKARTA PUSAT

-MUHAMMAD FACHRI FAHREZY-

29 APRIL 2025

DAFTAR ISI

1 PENDAHULUAN

Aplikasi Laravel POS merupakan sistem kasir berbasis web yang dikembangkan menggunakan framework Laravel. Aplikasi ini memfasilitasi pengguna dalam mengelola transaksi penjualan, produk, stok, dan laporan penjualan secara efisien. Sistem ini dirancang untuk digunakan oleh pelaku usaha kecil hingga menengah seperti toko retail, minimarket, dan usaha mandiri. Dengan antarmuka yang sederhana dan dukungan fitur multi-user (admin, kasir, dan pimpinan), aplikasi ini membantu mempercepat proses operasional penjualan di lokasi usaha secara langsung.

2. SPESIFIKASI

* PHP 8.2.12

* LARAVEL 12

* MySQL

* Composer 2.8.3

* XAMPP

* BOOTSRAP 5

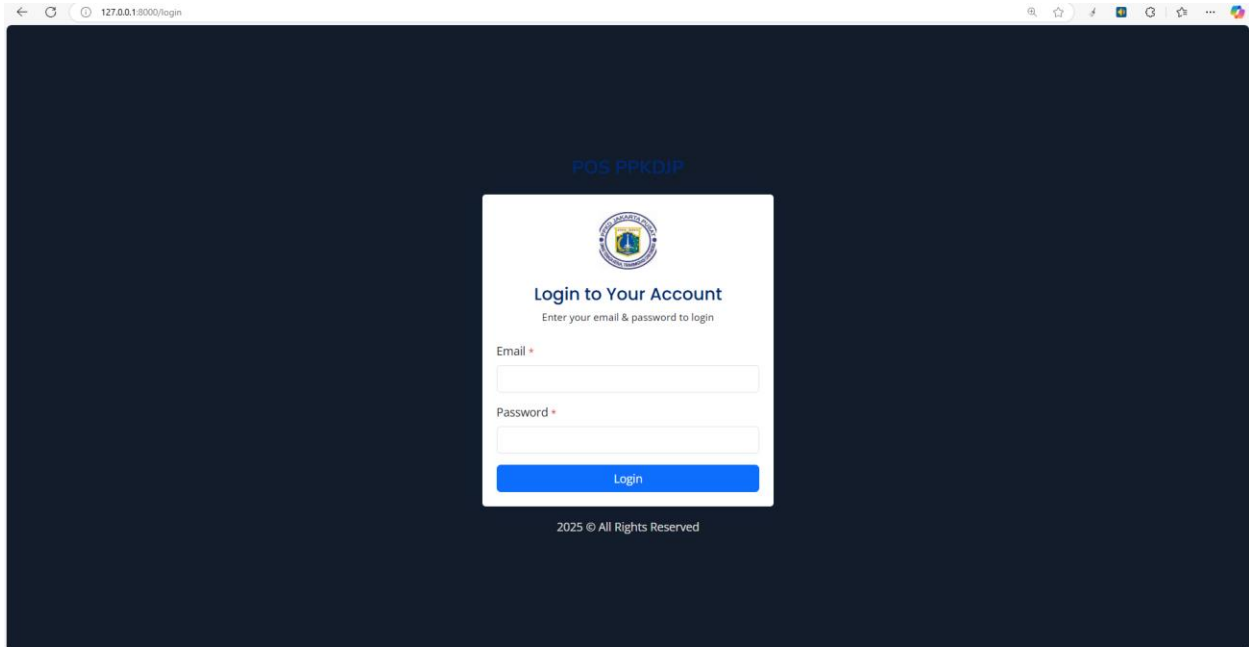
3. FITUR UTAMA

ROLE	FITUR	CRUD
ADMIN	Master Data	Mencakup produk, user, category
	Produk	Melihat, Membuat, menambah, menghapus
	user	Melihat, Membuat, menambah, menghapus
	category	Melihat, Membuat, menambah, menghapus
	Order	Melihat, mencetak, menseleksi data
	Dashboard	Dapat melihat hasil, penjualan, pendapatan, jumlah produk
Kasir	Menu kasir	Dapat melakukan transaksi produk
	Stock Product	Dapat melihat jumlah produk
	dashboard	Dapat melihat hasil, penjualan, pendapatan, jumlah produk

Pimpinan	Stock & Reports	Mencakup stock product dan report orders
	stock	Dapat melihat jumlah produk
	Order Report	Melihat, mencetak, menseleksi data

4. PENGUNAAN

Tampilan Login



POS PPKDIP

Login to Your Account
Enter your email & password to login

Email *

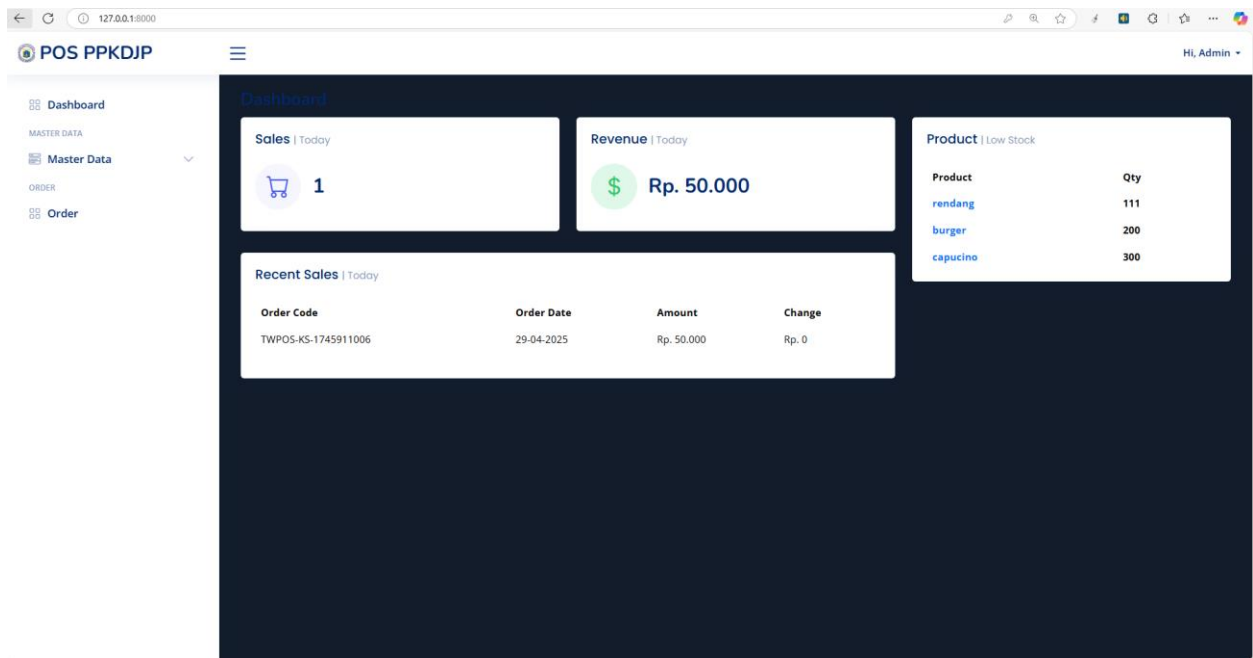
Password *

Login

2025 © All Rights Reserved

Disini yang dapat melakukan login adalah admin/kasir/pimpinan

Tampilan Dashboard Admin



Admin dapat melihat data penjualan

Tampilan Produk Data

The screenshot displays the 'PRODUCT DATA' section of the Admin Dashboard. It includes a table with columns: Image, Name, Category, Qty, Price, Status, and Actions. The table lists three products: rendang, burger, and capucino. The 'Status' column shows 'Active' for all products. The 'Actions' column contains edit and delete icons. A search bar and a pagination control are also visible.

Image	Name	Category	Qty	Price	Status	Actions
	rendang	nasi padang	111	Rp. 50.000	Active	
	burger	Fast Food	200	Rp. 20.000	Active	
	capucino	Minuman Panas	300	Rp. 25.000	Active	

Showing 1 to 3 of 3 entries

Admin dapat melihat dan menghapus data produk

Tampilan Add & Edit Produk

The screenshot shows the 'Add New Product' form in the POS PPKDJP application. The form is located in the main content area, with a sidebar on the left containing navigation links: Dashboard, MASTER DATA, Master Data (selected), ORDER, and Order. The form fields include: Category (dropdown), Product Name (text input), Product Photo (file upload), Product Qty (text input), Product Price (text input), and Product Description (text area). There is a checkbox for 'Mark this product as active.' and buttons for 'Cancel' and 'Create'.

POS PPKDJP

Hi, Admin

Add New Product

Category *
Select a category

Product Name *
Enter product name

Product Photo
Choose File No file chosen

Product Qty *
Enter product price

Product Price *
Enter product price

Product Description
Enter product description

☒ Mark this product as active.

Cancel Create

Admin dapat menambahkan dan edit data produk

Tampilan User Data

The screenshot shows the 'USER DATA' table in the POS PPKDJP application. The table is located in the main content area, with a sidebar on the left containing navigation links: Dashboard, MASTER DATA, Master Data (selected), ORDER, and Order. The table has columns for Name, Email, Role, and Actions. There are three rows of data: Admin, Kasir, and Pimpinan. The Actions column contains edit and delete icons for each user. There is a search bar and a table control bar at the bottom.

POS PPKDJP

Hi, Admin

USER DATA

Show 10 entries

Search:

Add User

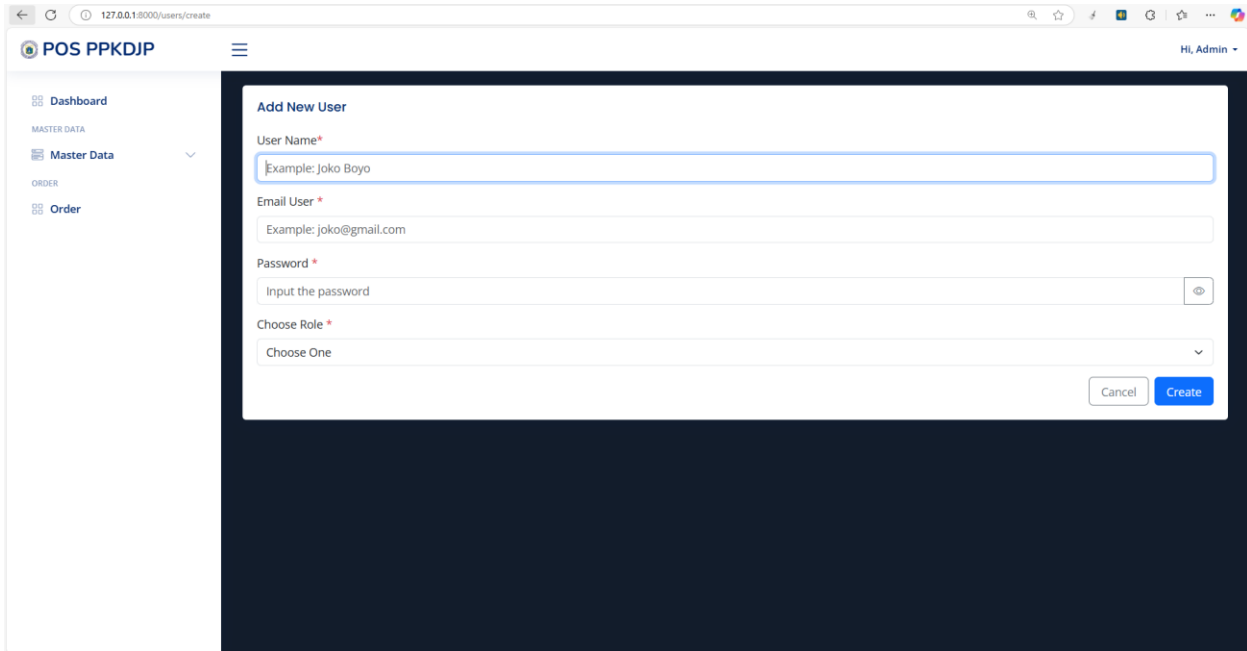
Name	Email	Role	Actions
Admin	admin@gmail.com	Administrator	
Kasir	kasir@gmail.com	Kasir	
Pimpinan	pimpinan@gmail.com	Pimpinan	

Showing 1 to 3 of 3 entries

Previous 1 Next

Admin dapat melihat dan hapus data user

Tampilan Add/Edit User Data



The screenshot displays the 'Add New User' form within the POS PPKDJP web application. The browser address bar shows the URL '127.0.0.1:8000/users/create'. The application header includes the logo 'POS PPKDJP' and a user profile 'Hi, Admin'. A sidebar on the left contains navigation links: 'Dashboard', 'MASTER DATA' (with a dropdown arrow), 'Master Data', 'ORDER', and 'Order'. The main content area features the 'Add New User' form with the following fields:

- User Name***: A text input field containing the placeholder text 'Example: Joko Boyo'.
- Email User ***: A text input field containing the placeholder text 'Example: joko@gmail.com'.
- Password ***: A password input field with the placeholder text 'Input the password' and a toggle icon for visibility.
- Choose Role ***: A dropdown menu with the selected option 'Choose One'.

At the bottom right of the form, there are two buttons: 'Cancel' and 'Create'.

Admin dapat menambahkan, dan edit data user

Tampilan Order Report

127.0.0.1:8000/report

POS PPKDJIP

Hi, Admin

Dashboard

MASTER DATA

Master Data

ORDER

Order

ORDER REPORT

Preset Filter: -- Select -- Start Date: End Date: [Reset Filter](#)

CSV Excel PDF Print Search:

Order Code	Amount	Order Date	Order Change
TWPOS-KS-091QJVCY	Rp. 422.465	2025-04-10	Rp. 4.031
TWPOS-KS-1745911006	Rp. 50.000	2025-04-29	Rp. 0
TWPOS-KS-1DCZKPHY	Rp. 304.894	2025-04-26	Rp. 3.549
TWPOS-KS-DDGBDYIQ	Rp. 66.876	2025-04-04	Rp. 8.708
TWPOS-KS-F0ZRUT1F	Rp. 439.502	2025-04-03	Rp. 4.346
TWPOS-KS-GCDEJR2Q	Rp. 390.479	2025-04-07	Rp. 4.044
TWPOS-KS-GJ0QLZM7	Rp. 280.050	2025-02-04	Rp. 2.743
TWPOS-KS-GS8TE2SH	Rp. 33.248	2025-04-12	Rp. 3.234
TWPOS-KS-MR4KJZK	Rp. 305.532	2025-03-10	Rp. 2.481
TWPOS-KS-N6HAWQ4H	Rp. 388.588	2025-02-16	Rp. 4.051

Showing 1 to 10 of 16 entries


Previous 1 2 Next

Admin dan pimpinan dapat melihat laporan


Tampilan Kasir

127.0.0.1:8000/kasir


Find products...




rendang Rp. 50.000



burger Rp. 20.000



capucino Rp. 25.000



CART EMPTY

TOTAL Rp. 0

CASH Rp

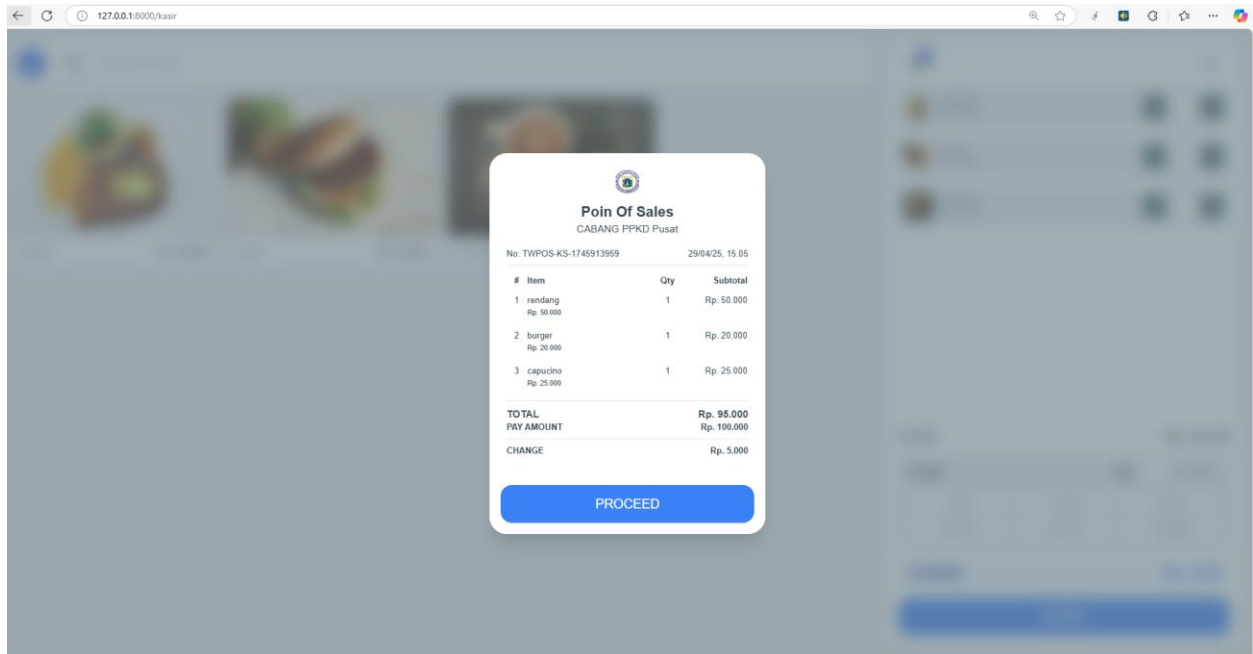
+2.000 +5.000 +10.000

+20.000 +50.000 +100.000

SUBMIT

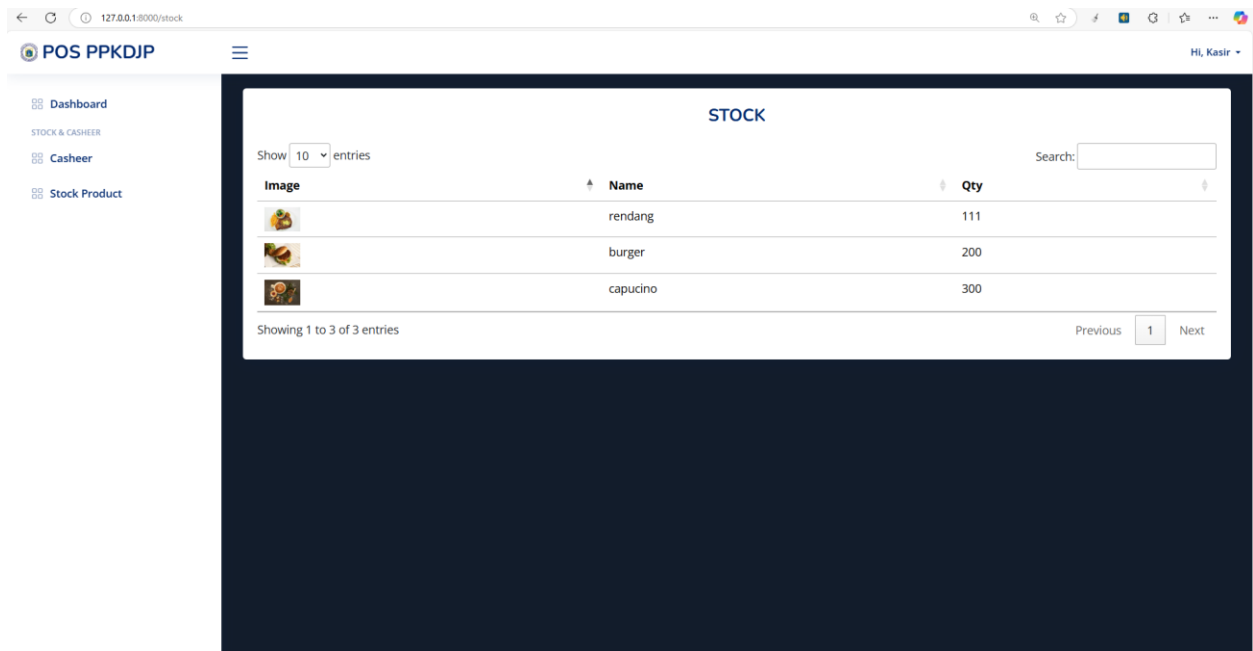
kasir dapat melihat, melakukan dan pembatalan pembayaran transaksi produk

Tampilan struk pembelian



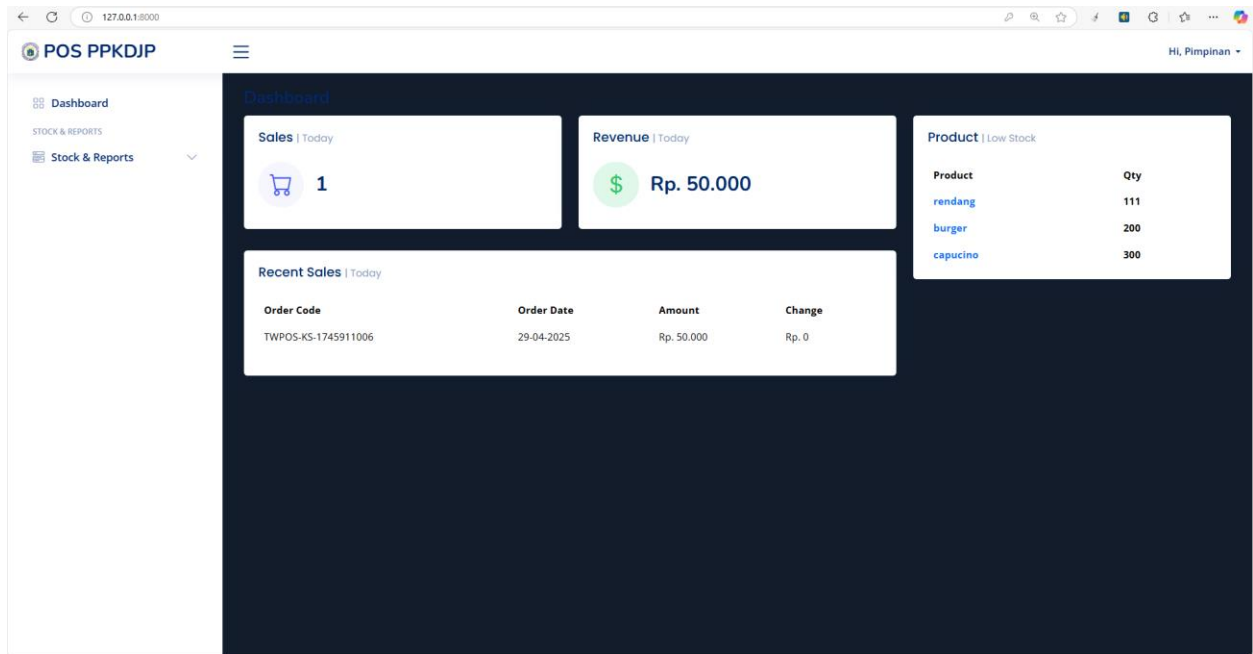
kasir dapat melihat dan melakukan pembayaran transaksi produk

Tampilan Stock



Kasir dan admin dapat melihat stok

Tampilan Dashboard Pimpinan



Pimpinan hanya dapat melihat penjualan