

WJP

Imagining and Creating

About


Hello, I'm Wilmer Perez, as a graphic & web designer, I understand the importance of presenting work that is not only visually appealing but also communicates effectively. This guide serves as a resource to help you achieve that balance, whether you're designing for print, digital, or branding projects.

Inside, you'll find a comprehensive approach to how i designed my logo, with insights on typography, color theory, layout strategies, and visual alignment. Each element has been carefully considered to foster consistency while allowing room for creativity to shine.






Color pallete




Green- Used for name and logo

RGB Hex #8a9c8c




Blue-Used for background

RGB Hex #a8deea




Brown-Used for second header

RGB Hex #a79d71




White-Highlight

RGB Hex #ffffff



Peach-used for background

RGB Hex #ffe9c5



Dark Blue-Used as a background

RGB Hex #6b8e97

Typography

Font-Cormorant Garamond

1 2 3 4 5 6 7 8 9 0

A B C D E F G H I J K L M N O P Q R S T U V W X Y Z
a b c d e f g h i j k l m n o p q r s t u v w x y z

Font Size:35

used for context, and paragraphs

Font-Josefin Sans

1 2 3 4 5 6 7 8 9 0

A B C D E F G H I J K L M N O P Q R S T U V W X Y Z
a b c d e f g h i j k l m n o p q r s t u v w x y z

Font Size:35

Used for headers, and for additional information

Font-Harlow Solid

1 2 3 4 5 6 7 8 9 0

A B C D E F G H I J K L M N O P Q R S T U V W X Y Z
a b c d e f g h i j k l m n o p q r s t u v w x y z

font Size:35

Used for Title