

OSMM-FINOS

Total records in survey : 32

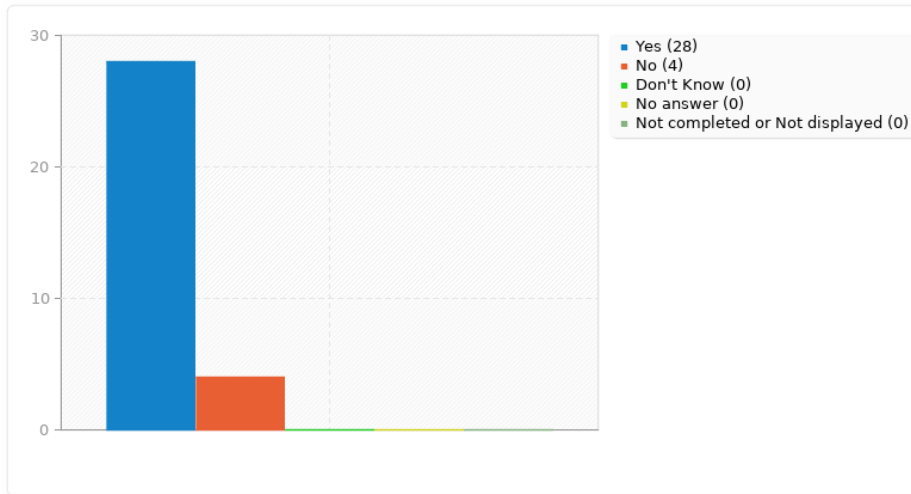
Results	
Number of records in this query:	32
Total records in survey:	32
Percentage of total:	100.00%

Summary for Q1		
Does your organization have an open source strategy?		
Answer	Count	Percentage
Yes (A1)	28	87.50%
No (A2)	4	12.50%
Don't Know (A3)	0	0.00%
No answer	0	0.00%
Not completed or Not displayed	0	0.00%

Summary for Q1

Does your organization have an open source strategy?

Answer	Count	Percentage
--------	-------	------------



Summary for Q2

Does your organization have a defined mission, vision and goals pertaining to open source?

Answer	Count	Percentage
--------	-------	------------

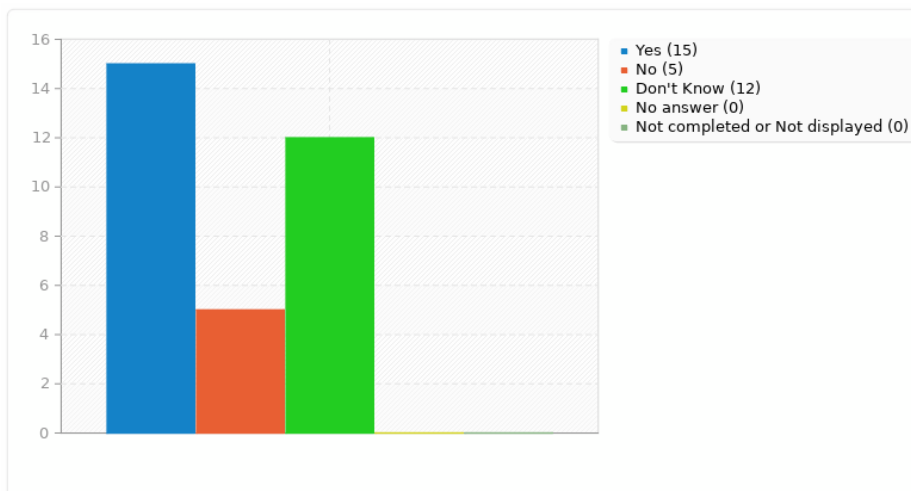
Yes (A1)	15	46.88%
----------	----	--------

No (A2)	5	15.62%
---------	---	--------

Don't Know (A3)	12	37.50%
-----------------	----	--------

No answer	0	0.00%
-----------	---	-------

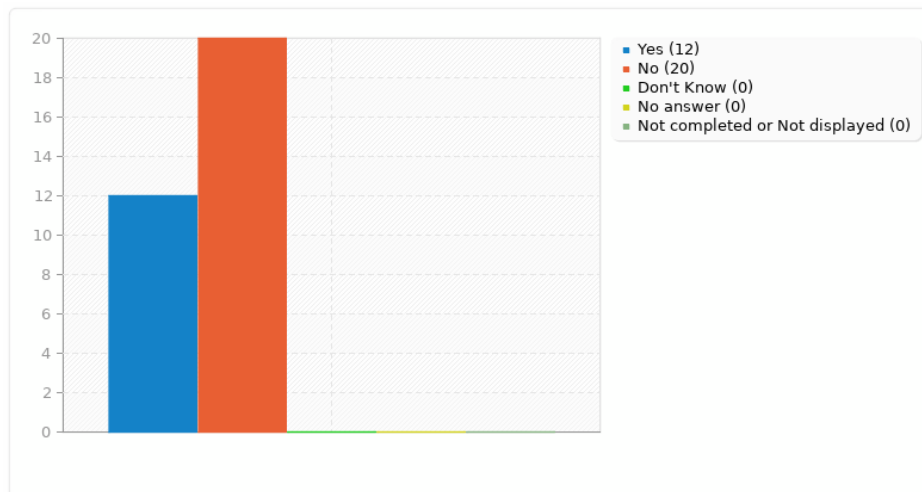
Not completed or Not displayed	0	0.00%
--------------------------------	---	-------



Summary for Q3

Do the open source goals have associated metrics and KPIs?

Answer	Count	Percentage
Yes (A1)	12	37.50%
No (A2)	20	62.50%
Don't Know (A3)	0	0.00%
No answer	0	0.00%
Not completed or Not displayed	0	0.00%



Summary for Q4

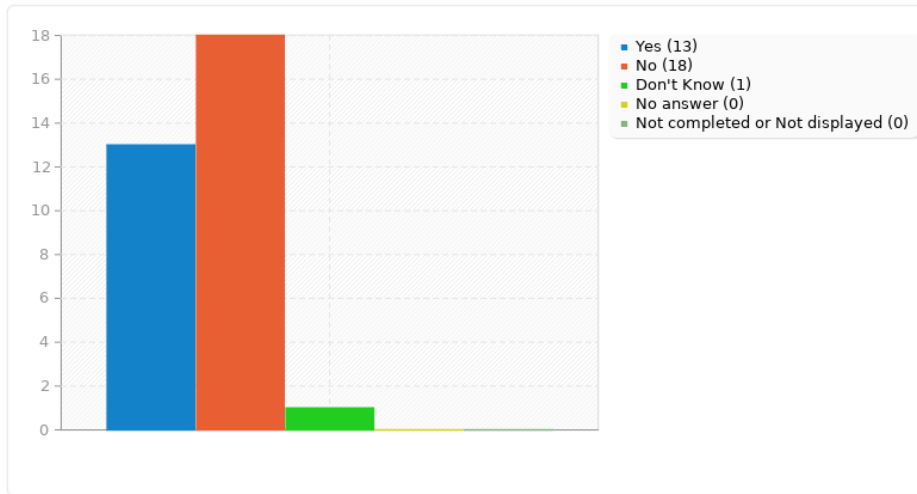
Is there a plan for open source implementation strategy with defined milestones?

Answer	Count	Percentage
Yes (A1)	13	40.62%
No (A2)	18	56.25%
Don't Know (A3)	1	3.12%
No answer	0	0.00%
Not completed or Not displayed	0	0.00%

Summary for Q4

Is there a plan for open source implementation strategy with defined milestones?

Answer	Count	Percentage
--------	-------	------------



Summary for Q5

Does your organization have a formal open source policy?

Answer	Count	Percentage
--------	-------	------------

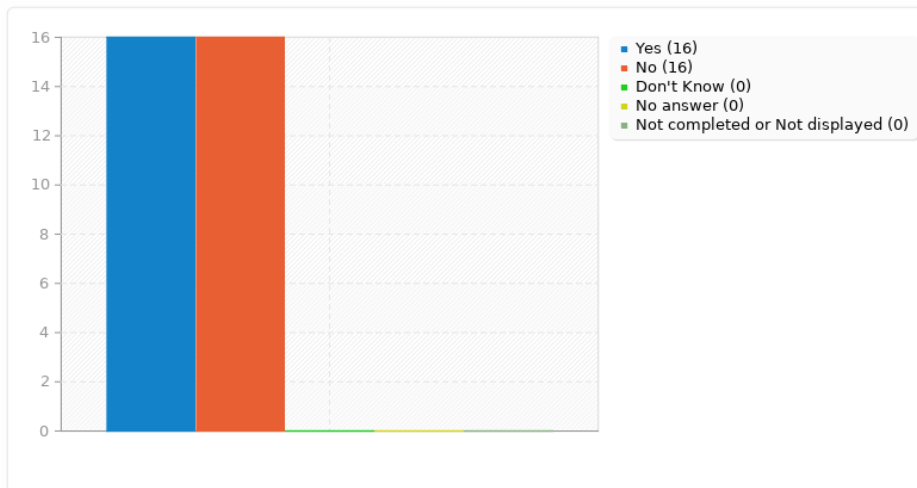
Yes (A1)	16	50.00%
----------	----	--------

No (A2)	16	50.00%
---------	----	--------

Don't Know (A3)	0	0.00%
-----------------	---	-------

No answer	0	0.00%
-----------	---	-------

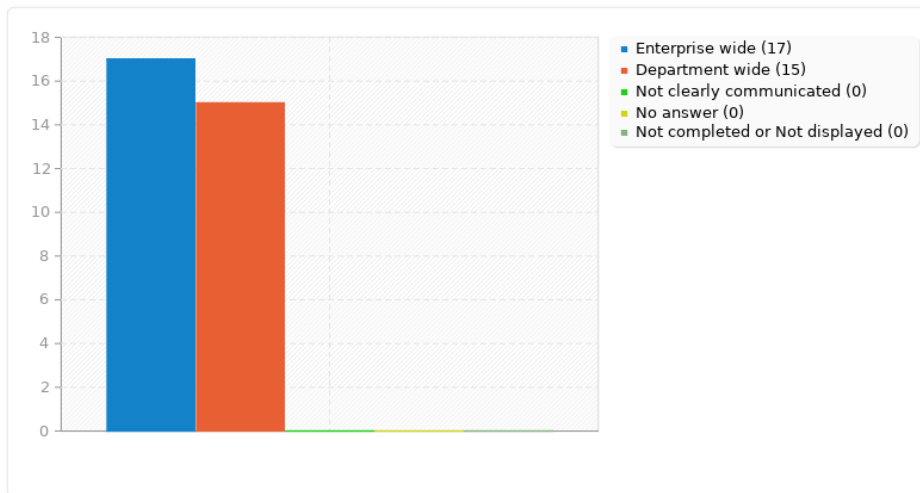
Not completed or Not displayed	0	0.00%
--------------------------------	---	-------



Summary for Q6

How widely is the open source strategy communicated within your organization?

Answer	Count	Percentage
Enterprise wide (A1)	17	53.12%
Department wide (A2)	15	46.88%
Not clearly communicated (A3)	0	0.00%
No answer	0	0.00%
Not completed or Not displayed	0	0.00%



Summary for Q7

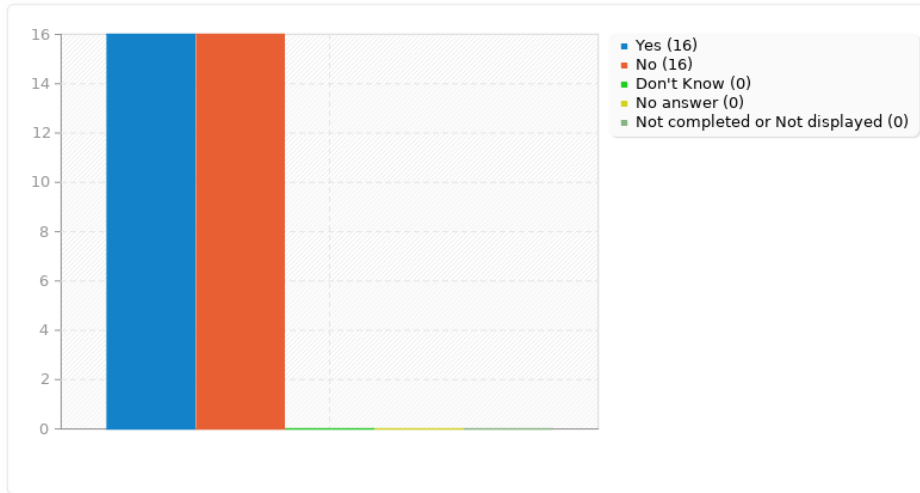
Does your corporate talent acquisition/retention strategy leverage your open source activities?

Answer	Count	Percentage
Yes (A1)	16	50.00%
No (A2)	16	50.00%
Don't Know (A3)	0	0.00%
No answer	0	0.00%
Not completed or Not displayed	0	0.00%

Summary for Q7

Does your corporate talent acquisition/retention strategy leverage your open source activities?

Answer	Count	Percentage
--------	-------	------------



Summary for Q8

Which department within your organization controls/manages the open source initiatives/activities?

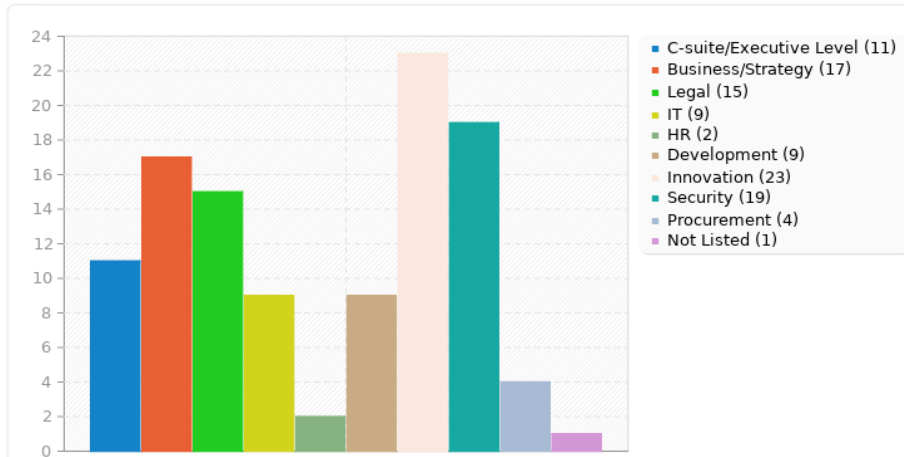
Answer	Count	Percentage
--------	-------	------------

C-suite/Executive Level (SQ001)	11	34.38%
Business/Strategy (SQ002)	17	53.12%
Legal (SQ003)	15	46.88%
IT (SQ004)	9	28.12%
HR (SQ005)	2	6.25%
Development (SQ006)	9	28.12%
Innovation (SQ007)	23	71.88%
Security (SQ008)	19	59.38%
Procurement (SQ009)	4	12.50%
Not Listed (SQ010)	1	3.12%

Summary for Q8

Which department within your organization controls/manages the open source initiatives/activities?

Answer	Count	Percentage
--------	-------	------------



Summary for Q9

What would you name as the main benefit of using open source?

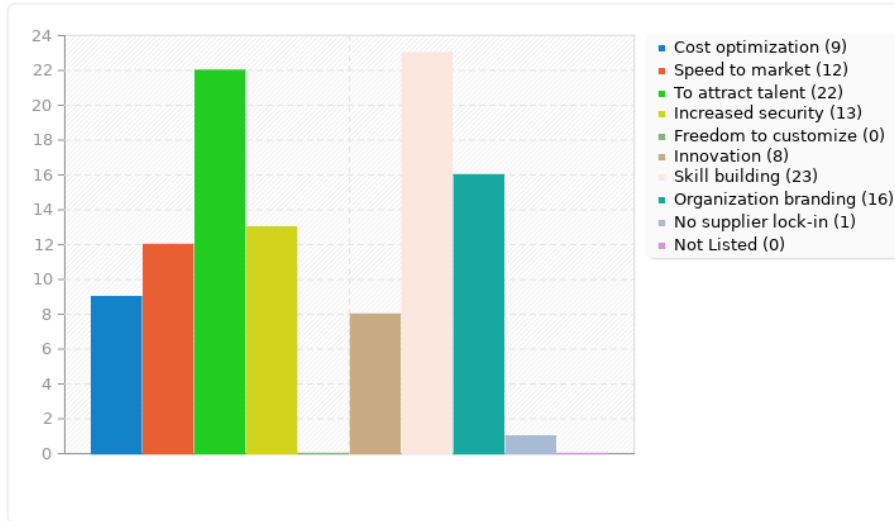
Answer	Count	Percentage
--------	-------	------------

Cost optimization (SQ001)	9	28.12%
Speed to market (SQ002)	12	37.50%
To attract talent (SQ003)	22	68.75%
Increased security (SQ004)	13	40.62%
Freedom to customize (SQ005)	0	0.00%
Innovation (SQ006)	8	25.00%
Skill building (SQ007)	23	71.88%
Organization branding (SQ008)	16	50.00%
No supplier lock-in (SQ009)	1	3.12%
Not Listed (SQ010)	0	0.00%

Summary for Q9

What would you name as the main benefit of using open source?

Answer	Count	Percentage
--------	-------	------------



Summary for Q10

Which of the below concerns are important about open source at your organization?

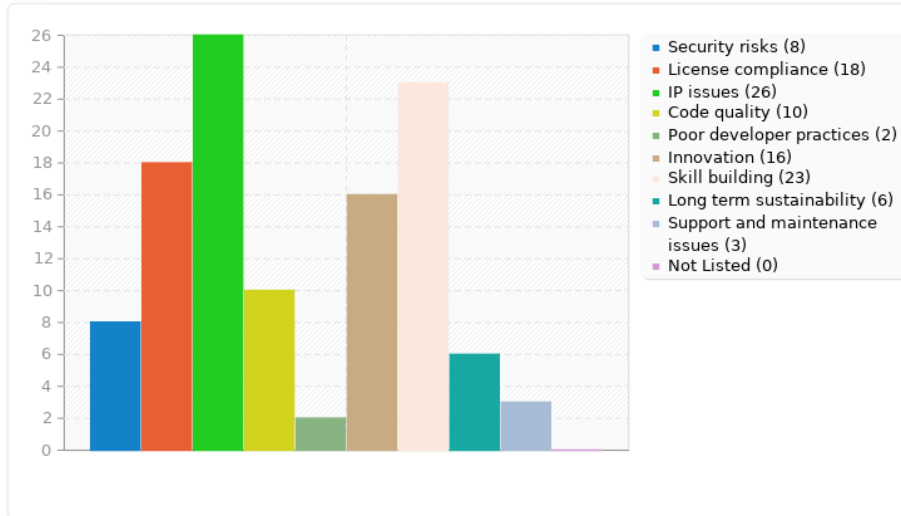
Answer	Count	Percentage
--------	-------	------------

Security risks (SQ001)	8	25.00%
License compliance (SQ002)	18	56.25%
IP issues (SQ003)	26	81.25%
Code quality (SQ004)	10	31.25%
Poor developer practices (SQ005)	2	6.25%
Innovation (SQ006)	16	50.00%
Skill building (SQ007)	23	71.88%
Long term sustainability (SQ008)	6	18.75%
Support and maintenance issues (SQ009)	3	9.38%
Not Listed (SQ010)	0	0.00%

Summary for Q10

Which of the below concerns are important about open source at your organization?

Answer	Count	Percentage
--------	-------	------------



Summary for Q11

Have you contributed to one or more open source projects?

Answer	Count	Percentage
--------	-------	------------

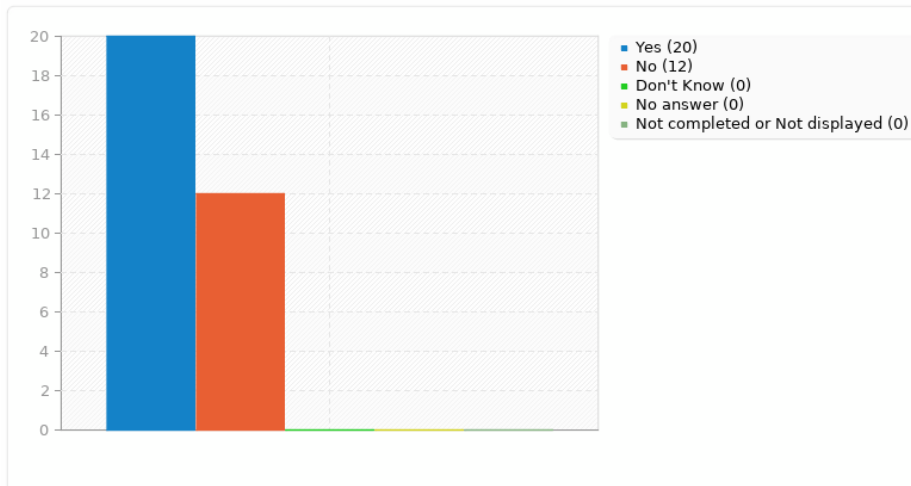
Yes (A1)	20	62.50%
----------	----	--------

No (A2)	12	37.50%
---------	----	--------

Don't Know (A3)	0	0.00%
-----------------	---	-------

No answer	0	0.00%
-----------	---	-------

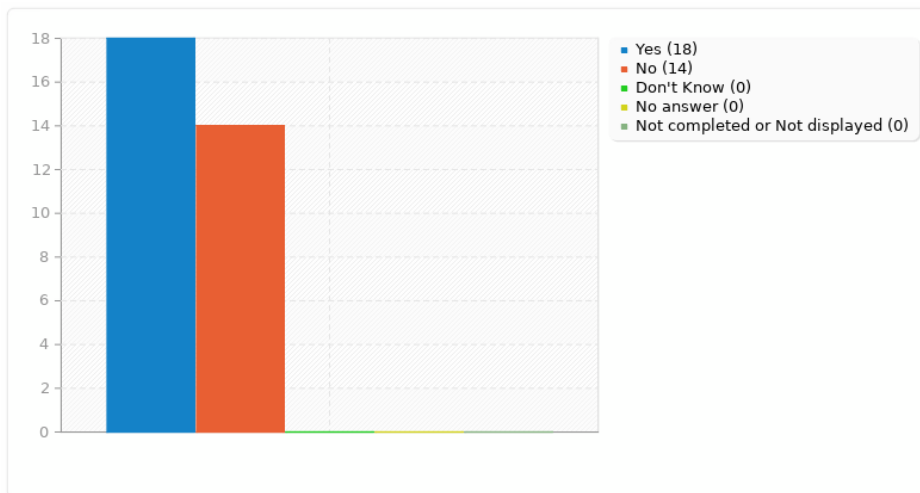
Not completed or Not displayed	0	0.00%
--------------------------------	---	-------



Summary for Q12

Is your organization a member of any open source industry foundations?

Answer	Count	Percentage
Yes (A1)	18	56.25%
No (A2)	14	43.75%
Don't Know (A3)	0	0.00%
No answer	0	0.00%
Not completed or Not displayed	0	0.00%



Summary for Q13

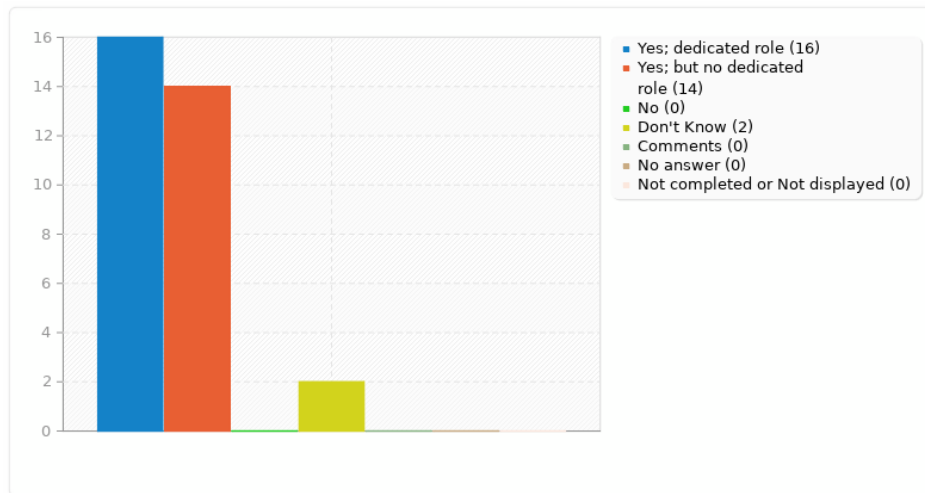
Does your organization an open source community manager function? Is that a dedicated role?

Answer	Count	Percentage
Yes; dedicated role (A1)	16	50.00%
Yes; but no dedicated role (A2)	14	43.75%
No (A3)	0	0.00%
Don't Know (A4)	2	6.25%
Comments	0	0.00%

Summary for Q13

Does your organization an open source community manager function? Is that a dedicated role?

Answer	Count	Percentage
No answer	0	0.00%
Not completed or Not displayed	0	0.00%



Summary for Q14

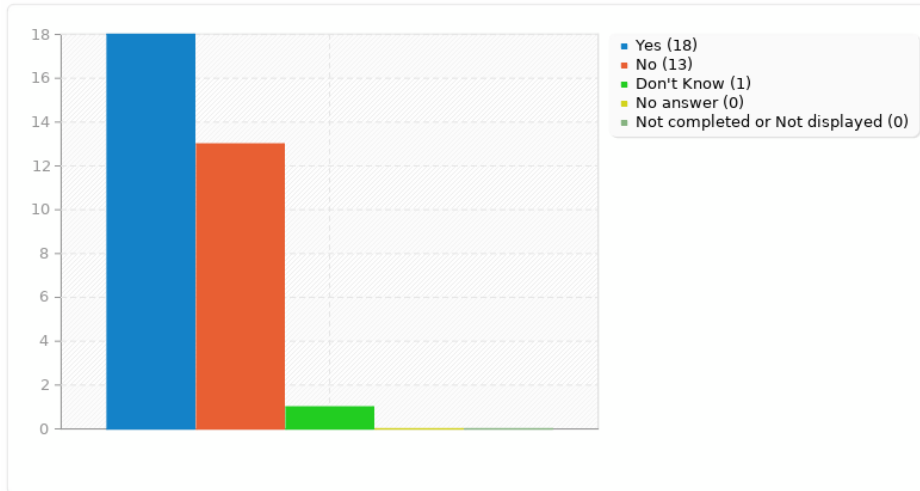
Do you leverage social media (Twitter, LinkedIn, Blogs or other) platform to generate visibility for your open source contribution/publications?

Answer	Count	Percentage
Yes (A1)	18	56.25%
No (A2)	13	40.62%
Don't Know (A3)	1	3.12%
No answer	0	0.00%
Not completed or Not displayed	0	0.00%

Summary for Q14

Do you leverage social media (Twitter, LinkedIn, Blogs or other) platform to generate visibility for your open source contribution/publications?

Answer	Count	Percentage
--------	-------	------------



Summary for Q15

Does your organization sponsor or actively contribute to any open source communities that are important to company strategy by providing developer resources, facilities or financial support?

Answer	Count	Percentage
--------	-------	------------

Yes (A1)	19	59.38%
----------	----	--------

No (A2)	12	37.50%
---------	----	--------

Don't Know (A3)	1	3.12%
-----------------	---	-------

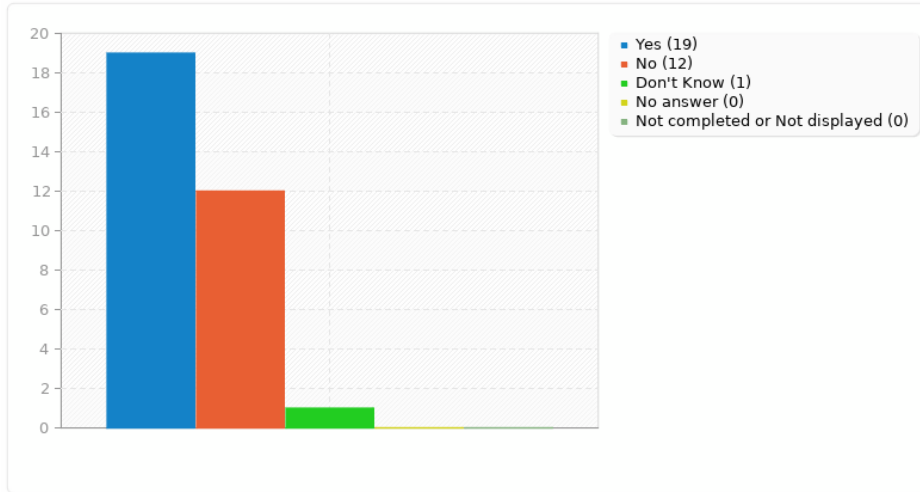
No answer	0	0.00%
-----------	---	-------

Not completed or Not displayed	0	0.00%
--------------------------------	---	-------

Summary for Q15

Does your organization sponsor or actively contribute to any open source communities that are important to company strategy by providing developer resources, facilities or financial support?

Answer	Count	Percentage
--------	-------	------------



Summary for Q16

Does your organization have an open source training program?

Answer	Count	Percentage
--------	-------	------------

Yes (AO01)	30	93.75%
------------	----	--------

No (AO02)	1	3.12%
-----------	---	-------

Don't Know (AO03)	1	3.12%
-------------------	---	-------

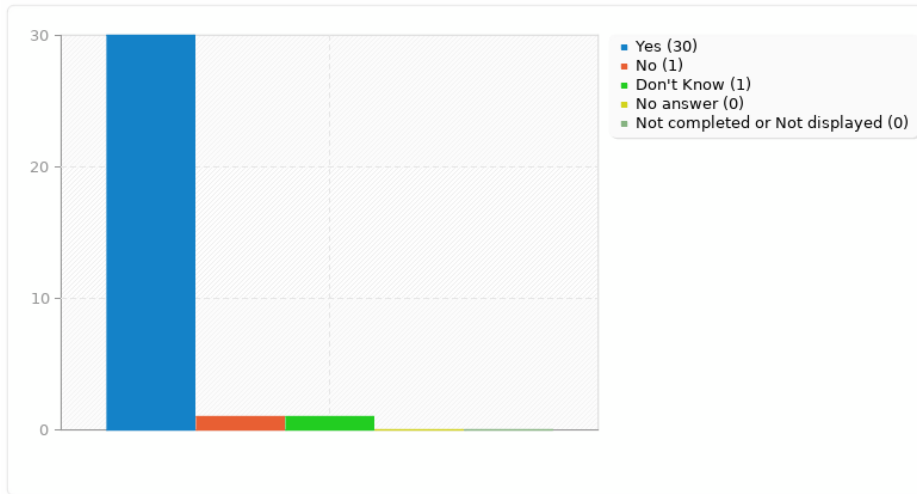
No answer	0	0.00%
-----------	---	-------

Not completed or Not displayed	0	0.00%
--------------------------------	---	-------

Summary for Q16

Does your organization have an open source training program?

Answer	Count	Percentage
--------	-------	------------



Summary for Q17

Do you leverage your open source activities(consumption, contribution, publication) as part of your innovation strategy?

Answer	Count	Percentage
--------	-------	------------

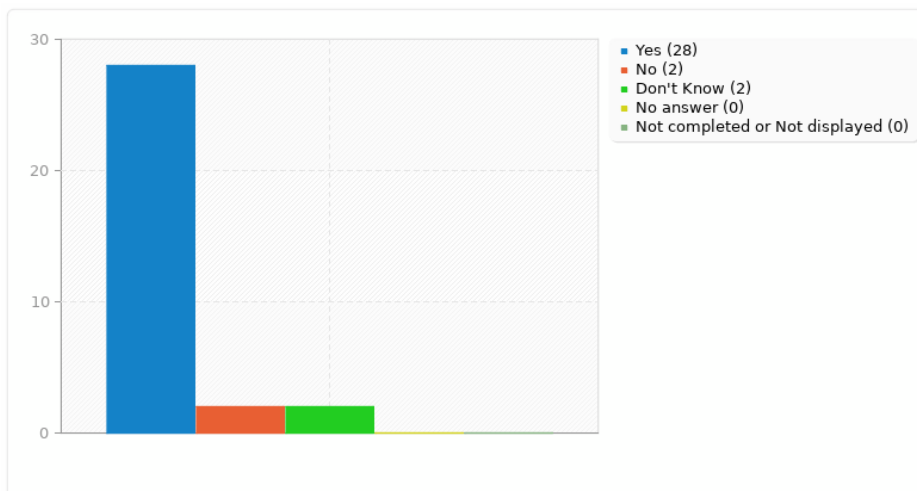
Yes (AO01)	28	87.50%
------------	----	--------

No (AO02)	2	6.25%
-----------	---	-------

Don't Know (AO03)	2	6.25%
-------------------	---	-------

No answer	0	0.00%
-----------	---	-------

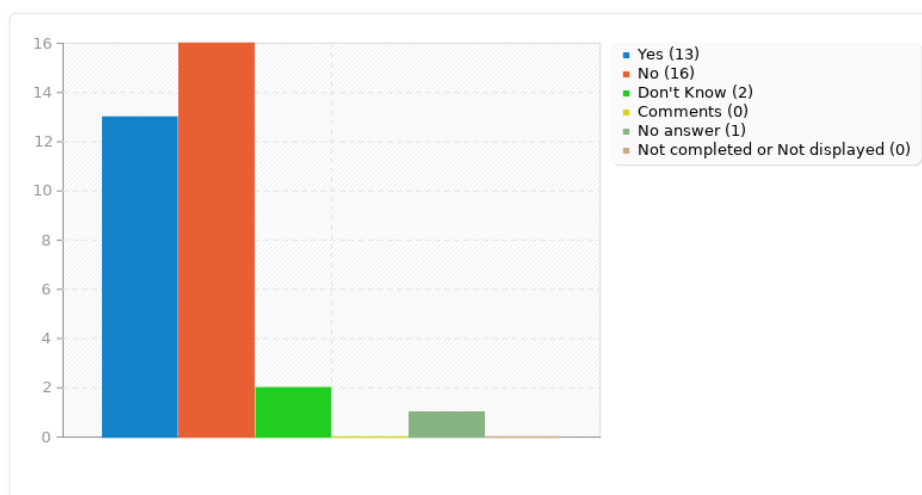
Not completed or Not displayed	0	0.00%
--------------------------------	---	-------



Summary for Q18

Do you operate an external open source repository (e.g. GitHub, other...)?

Answer	Count	Percentage
Yes (AO01)	13	40.62%
No (AO02)	16	50.00%
Don't Know (AO03)	2	6.25%
Comments	0	0.00%
No answer	1	3.12%
Not completed or Not displayed	0	0.00%



Summary for Q19

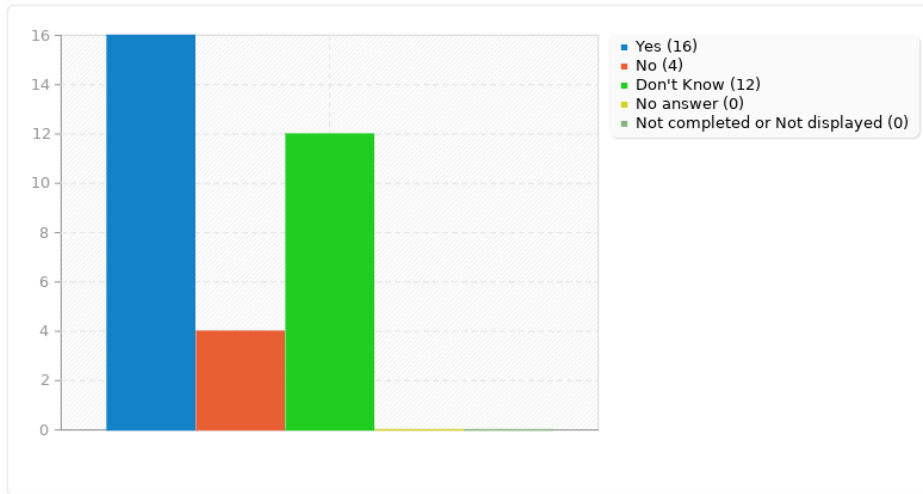
Does your organization use open source software components in thier products?

Answer	Count	Percentage
Yes (AO01)	16	50.00%
No (AO02)	4	12.50%
Don't Know (AO03)	12	37.50%
No answer	0	0.00%

Summary for Q19

Does your organization use open source software components in thier products?

Answer	Count	Percentage
Not completed or Not displayed	0	0.00%



Summary for Q20

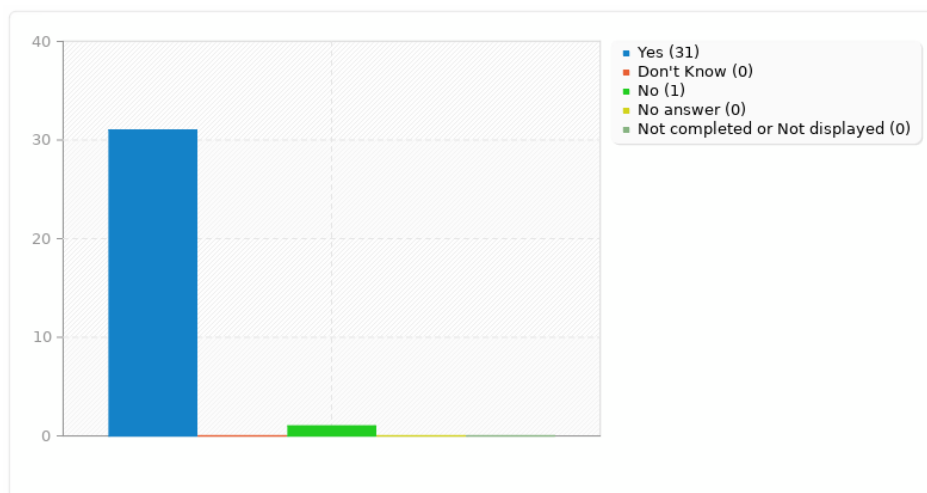
Are there governance programs and tools to support developers to use and/or contribute open source?

Answer	Count	Percentage
Yes (AO01)	31	96.88%
Don't Know (AO02)	0	0.00%
No (AO03)	1	3.12%
No answer	0	0.00%
Not completed or Not displayed	0	0.00%

Summary for Q20

Are there governance programs and tools to support developers to use and/or contribute open source?

Answer	Count	Percentage
--------	-------	------------



Summary for Q21

Is open source viewed positively by your management?

Answer	Count	Percentage
--------	-------	------------

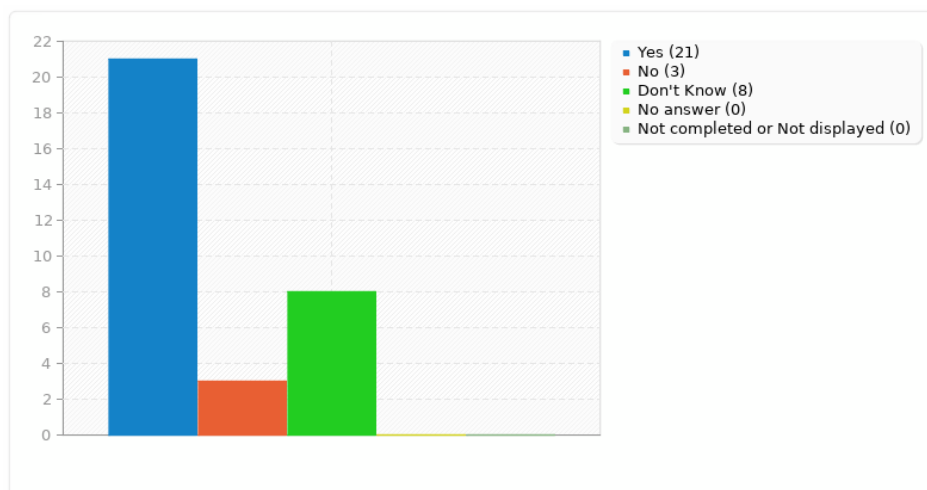
Yes (AO01)	21	65.62%
------------	----	--------

No (AO02)	3	9.38%
-----------	---	-------

Don't Know (AO03)	8	25.00%
-------------------	---	--------

No answer	0	0.00%
-----------	---	-------

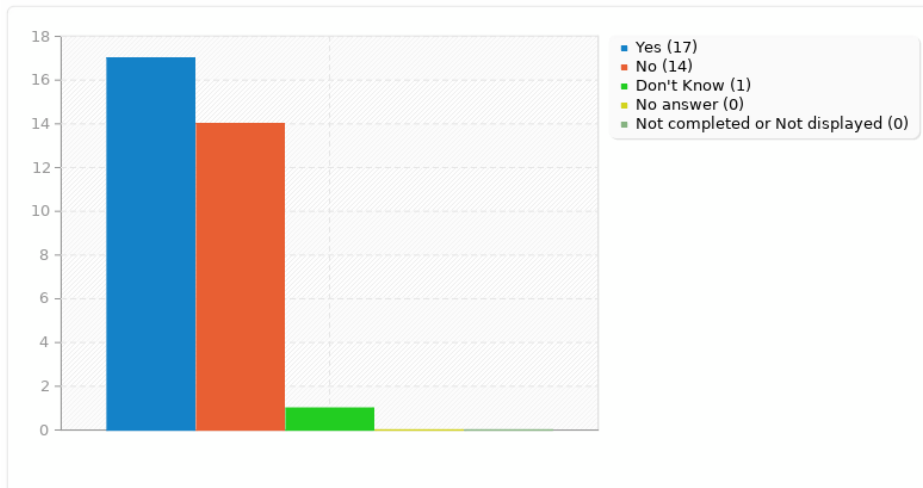
Not completed or Not displayed	0	0.00%
--------------------------------	---	-------



Summary for Q22

Do developers understand the benefits of participating in open source activities, internally as well as externally?

Answer	Count	Percentage
Yes (AO01)	17	53.12%
No (AO02)	14	43.75%
Don't Know (AO03)	1	3.12%
No answer	0	0.00%
Not completed or Not displayed	0	0.00%



Summary for Q23

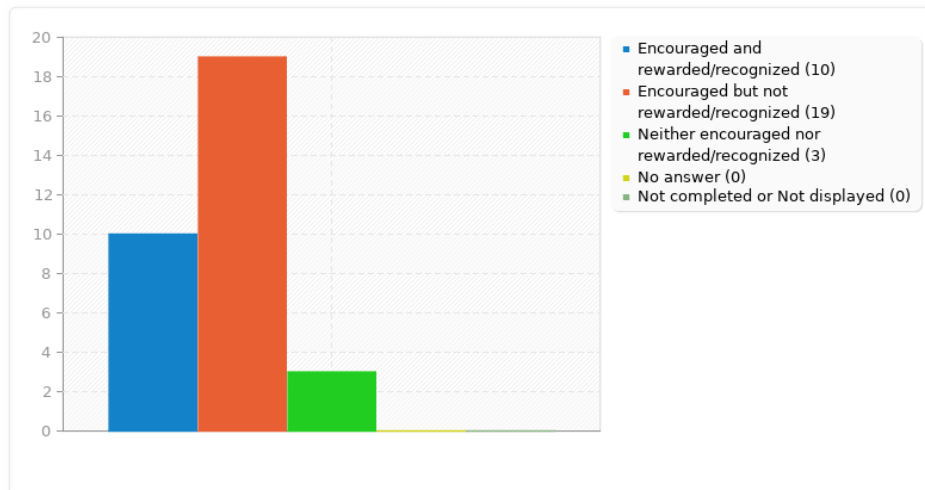
Are employees in your organization encouraged to participate in open source projects? Are they rewarded/recognized for participation?

Answer	Count	Percentage
Encouraged and rewarded/recognized (AO01)	10	31.25%
Encouraged but not rewarded/recognized (AO02)	19	59.38%
Neither encouraged nor rewarded/recognized (AO03)	3	9.38%

Summary for Q23

Are employees in your organization encouraged to participate in open source projects? Are they rewarded/recognized for participation?

Answer	Count	Percentage
No answer	0	0.00%
Not completed or Not displayed	0	0.00%



Summary for Q24

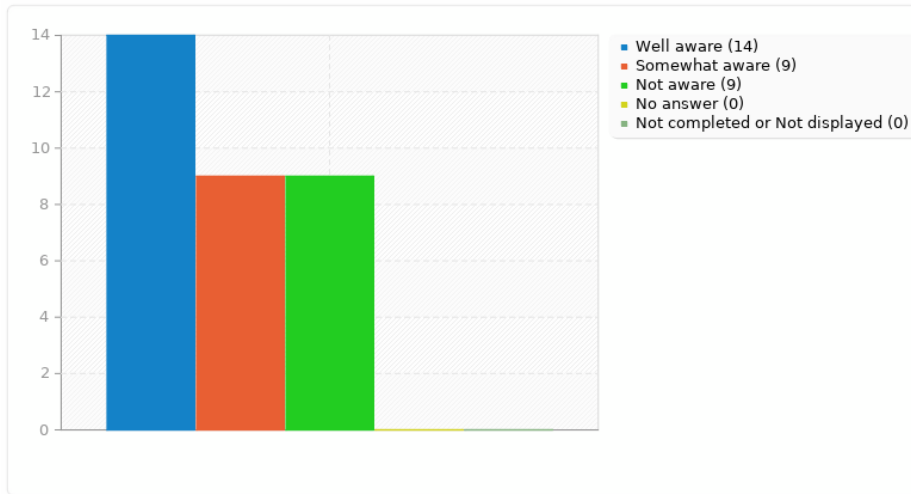
Are employees aware of how to engage with OSPO?

Answer	Count	Percentage
Well aware (AO01)	14	43.75%
Somewhat aware (AO02)	9	28.12%
Not aware (AO03)	9	28.12%
No answer	0	0.00%
Not completed or Not displayed	0	0.00%

Summary for Q24

Are employees aware of how to engage with OSPO?

Answer	Count	Percentage
--------	-------	------------



Summary for Q25

Does your organization regularly communiacte about open source activities and norms?

Answer	Count	Percentage
--------	-------	------------

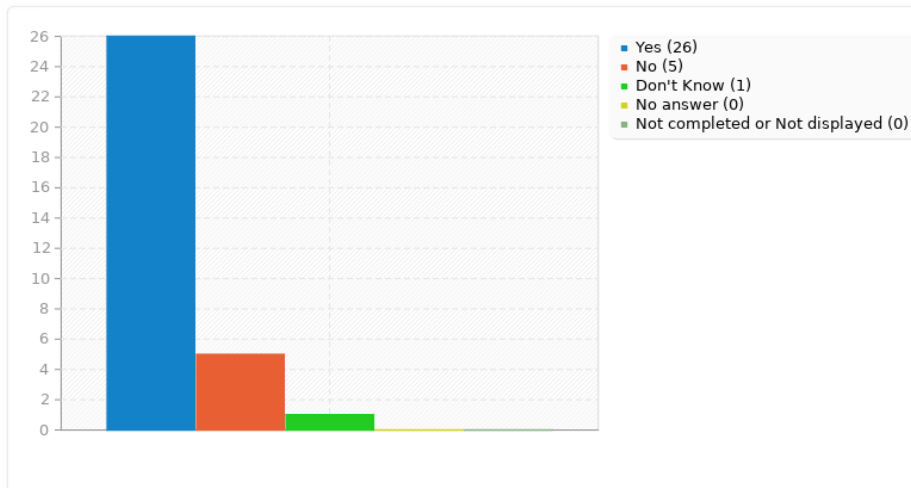
Yes (AO01)	26	81.25%
------------	----	--------

No (AO02)	5	15.62%
-----------	---	--------

Don't Know (AO03)	1	3.12%
-------------------	---	-------

No answer	0	0.00%
-----------	---	-------

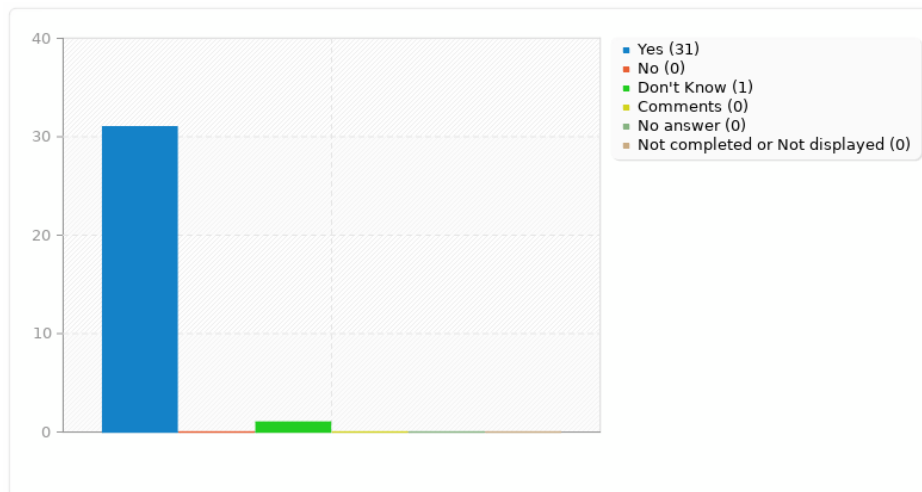
Not completed or Not displayed	0	0.00%
--------------------------------	---	-------



Summary for Q26

Does your organization use scanning and component lifecycle management tools? if so, which ones?

Answer	Count	Percentage
Yes (AO01)	31	96.88%
No (AO02)	0	0.00%
Don't Know (AO03)	1	3.12%
Comments	0	0.00%
No answer	0	0.00%
Not completed or Not displayed	0	0.00%



Summary for Q27

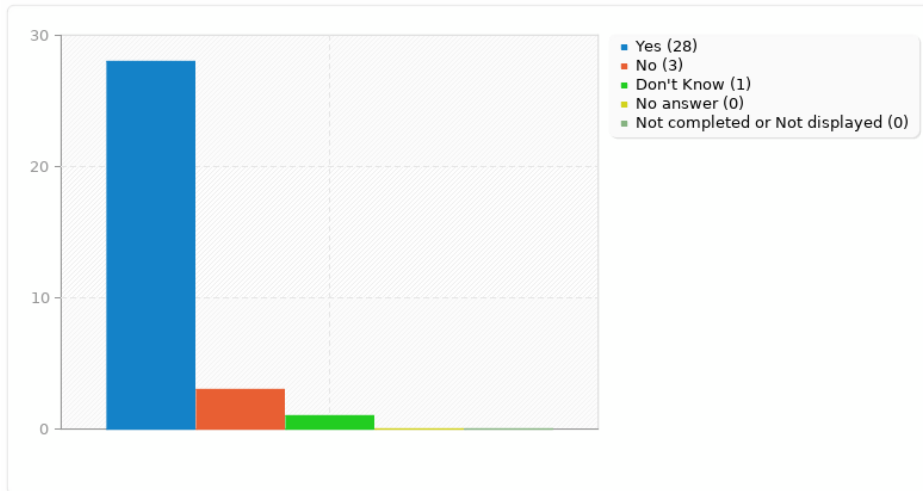
Does your organization have an automated process to track issues, fixes, versions and compatibility requirements for each third party/OSS components?

Answer	Count	Percentage
Yes (AO01)	28	87.50%
No (AO02)	3	9.38%
Don't Know (AO03)	1	3.12%

Summary for Q27

Does your organization have an automated process to track issues, fixes, versions and compatibility requirements for each third party/OSS components?

Answer	Count	Percentage
No answer	0	0.00%
Not completed or Not displayed	0	0.00%



Summary for Q28

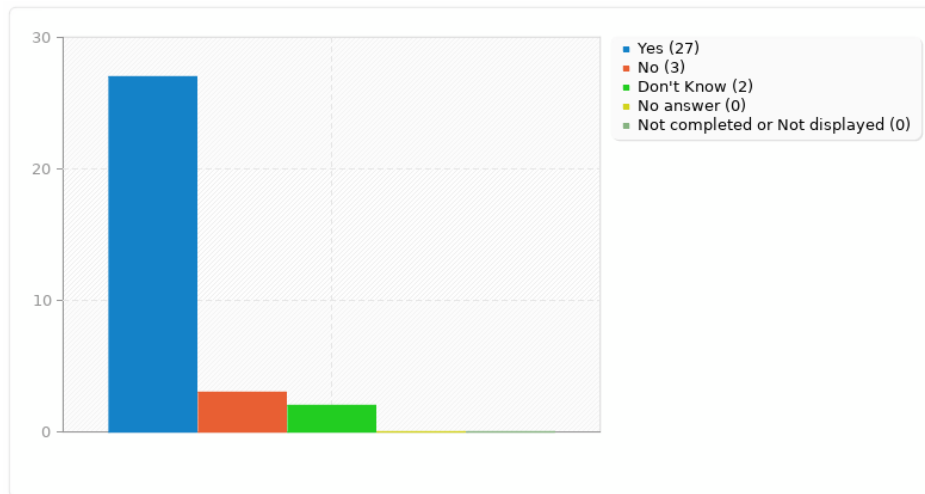
Does your organization have a plan to support open source components in production??

Answer	Count	Percentage
Yes (AO01)	27	84.38%
No (AO02)	3	9.38%
Don't Know (AO03)	2	6.25%
No answer	0	0.00%
Not completed or Not displayed	0	0.00%

Summary for Q28

Does your organization have a plan to support open source components in production??

Answer	Count	Percentage
--------	-------	------------



Summary for Q29

Does your organization have component owners for open source components in production?

Answer	Count	Percentage
--------	-------	------------

Yes (AO01)	13	40.62%
------------	----	--------

No (AO02)	5	15.62%
-----------	---	--------

Don't Know (AO03)	14	43.75%
-------------------	----	--------

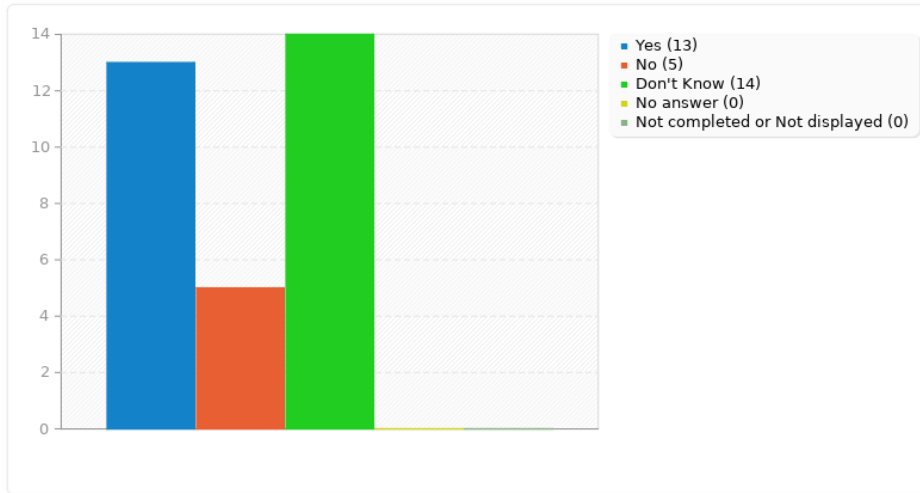
No answer	0	0.00%
-----------	---	-------

Not completed or Not displayed	0	0.00%
--------------------------------	---	-------

Summary for Q29

Does your organization have component owners for open source components in production?

Answer	Count	Percentage
--------	-------	------------



Summary for Q30

Does your organization have a process defining how open source components are managed from ingestion through EOL?

Answer	Count	Percentage
--------	-------	------------

Yes (AO01)	32	100.00%
------------	----	---------

No (AO02)	0	0.00%
-----------	---	-------

Don't Know (AO03)	0	0.00%
-------------------	---	-------

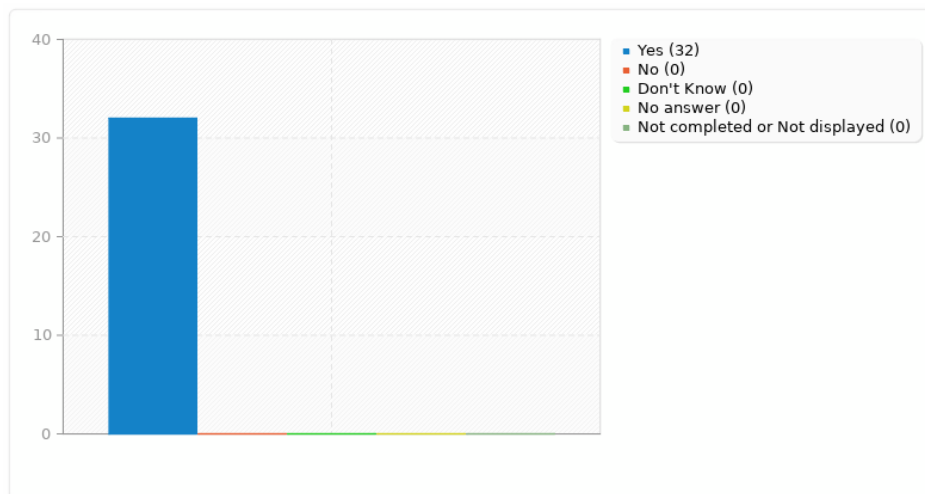
No answer	0	0.00%
-----------	---	-------

Not completed or Not displayed	0	0.00%
--------------------------------	---	-------

Summary for Q30

Does your organization have a process defining how open source components are managed from ingestion through EOL?

Answer	Count	Percentage
--------	-------	------------



Summary for Q31

Does your organization have an open source software risk management strategy?

Answer	Count	Percentage
--------	-------	------------

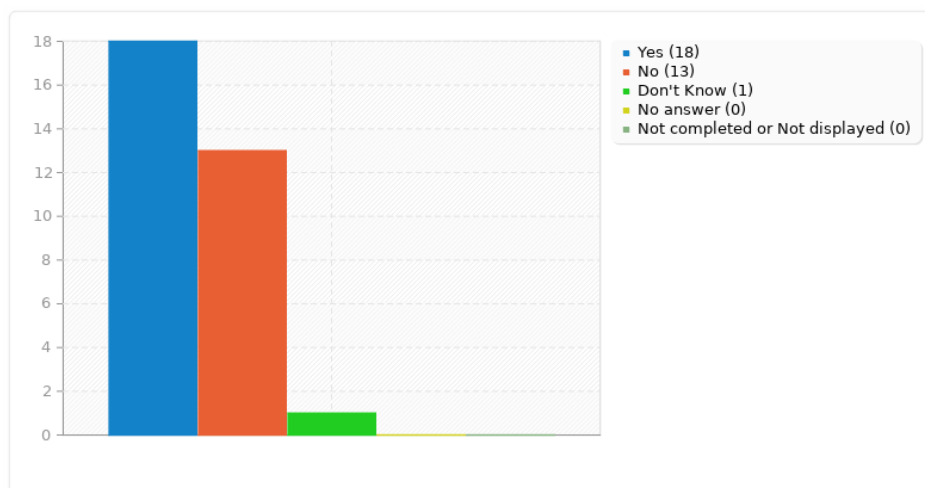
Yes (AO01)	18	56.25%
------------	----	--------

No (AO02)	13	40.62%
-----------	----	--------

Don't Know (AO03)	1	3.12%
-------------------	---	-------

No answer	0	0.00%
-----------	---	-------

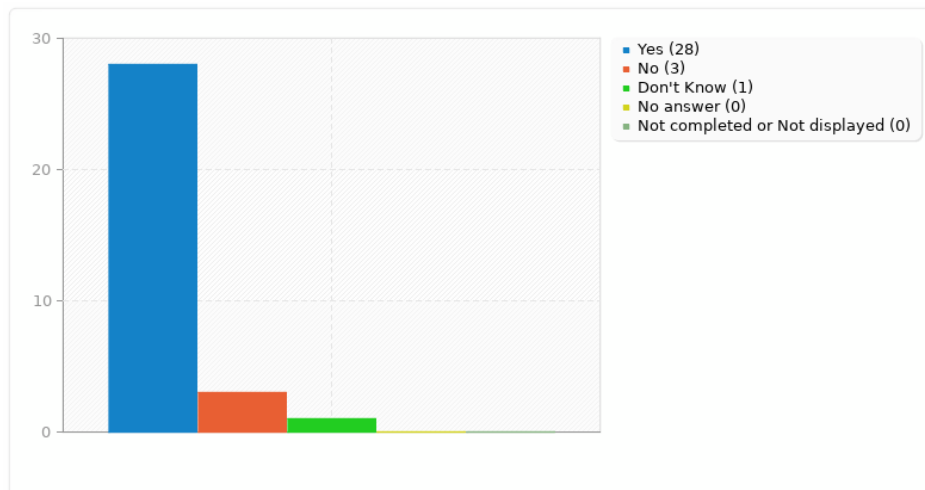
Not completed or Not displayed	0	0.00%
--------------------------------	---	-------



Summary for Q32

Does your organization policy establish owners for each open source component and the code management responsibility of that owner?

Answer	Count	Percentage
Yes (AO01)	28	87.50%
No (AO02)	3	9.38%
Don't Know (AO03)	1	3.12%
No answer	0	0.00%
Not completed or Not displayed	0	0.00%



Summary for Q33

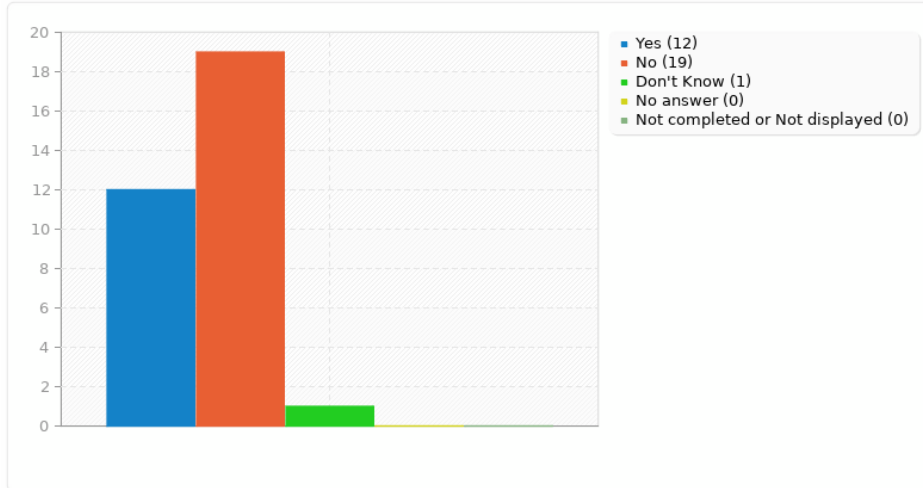
Does your organization's risk management activities incorporate third-party and supply chain risk the overall organizational compliance policy?

Answer	Count	Percentage
Yes (AO01)	12	37.50%
No (AO02)	19	59.38%
Don't Know (AO03)	1	3.12%
No answer	0	0.00%

Summary for Q33

Does your organization's risk management activities incorporate third-party and supply chain risk the overall organizational compliance policy?

Answer	Count	Percentage
Not completed or Not displayed	0	0.00%



Summary for Q34

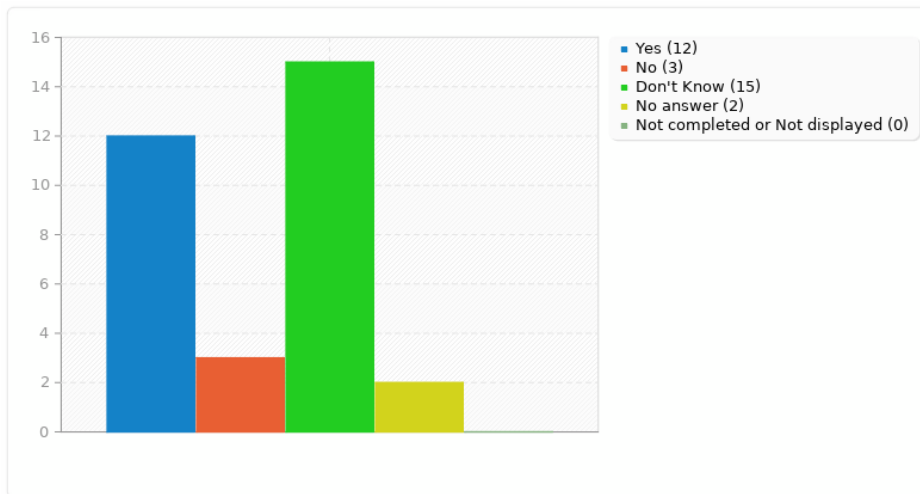
Does open source risk management activities provide IT control mapping, metrics, indicators, the internal RACI for each control, thest plans and automation?

Answer	Count	Percentage
Yes (AO01)	12	37.50%
No (AO02)	3	9.38%
Don't Know (AO03)	15	46.88%
No answer	2	6.25%
Not completed or Not displayed	0	0.00%

Summary for Q34

Does open source risk management activities provide IT control mapping, metrics, indicators, the internal RACI for each control, thest plans and automation?

Answer	Count	Percentage
--------	-------	------------



Summary for Q35

Are your organizations's open source risk management activities aligned with the overall organizational compliance policy?

Answer	Count	Percentage
--------	-------	------------

Yes (AO01)	30	93.75%
------------	----	--------

No (AO02)	1	3.12%
-----------	---	-------

Don't Know (AO03)	1	3.12%
-------------------	---	-------

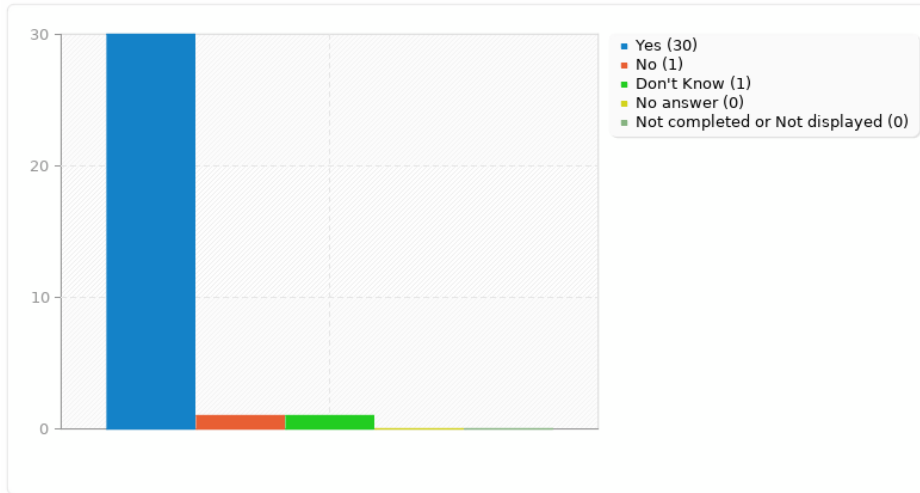
No answer	0	0.00%
-----------	---	-------

Not completed or Not displayed	0	0.00%
--------------------------------	---	-------

Summary for Q35

Are your organizations's open source risk management activities aligned with the overall organizational compliance policy?

Answer	Count	Percentage
--------	-------	------------



Summary for Q36

Does your organization have a review board providing oversight and decisions on third party component requests that do not meet existing policy requirements?

Answer	Count	Percentage
--------	-------	------------

Yes (AO01)	30	93.75%
------------	----	--------

No (AO02)	1	3.12%
-----------	---	-------

Don't Know (AO03)	1	3.12%
-------------------	---	-------

Comments	0	0.00%
----------	---	-------

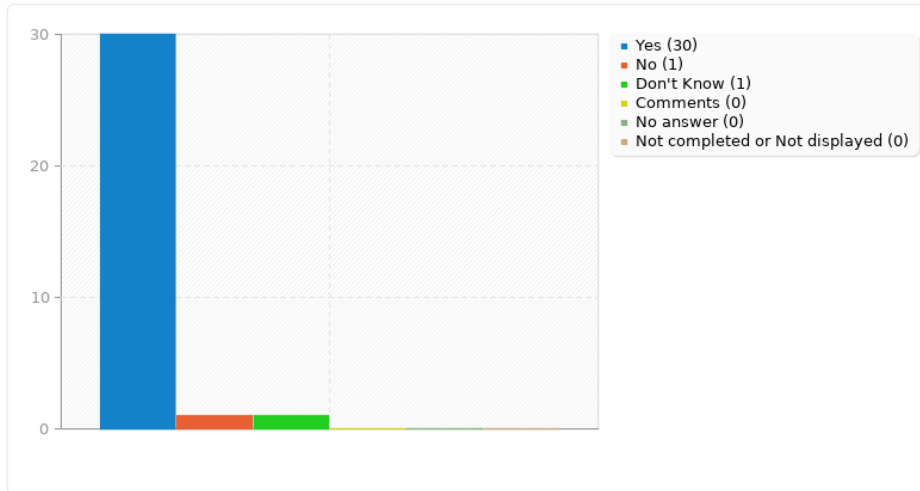
No answer	0	0.00%
-----------	---	-------

Not completed or Not displayed	0	0.00%
--------------------------------	---	-------

Summary for Q36

Does your organization have a review board providing oversight and decisions on third party component requests that do not meet existing policy requirements?

Answer	Count	Percentage
--------	-------	------------



Summary for Q37

Does your organization ensure compliance with the following?

Answer	Count	Percentage
--------	-------	------------

License of third party (SQ001)	23	71.88%
--------------------------------	----	--------

OSS included in internal software base (SQ002)	31	96.88%
--	----	--------

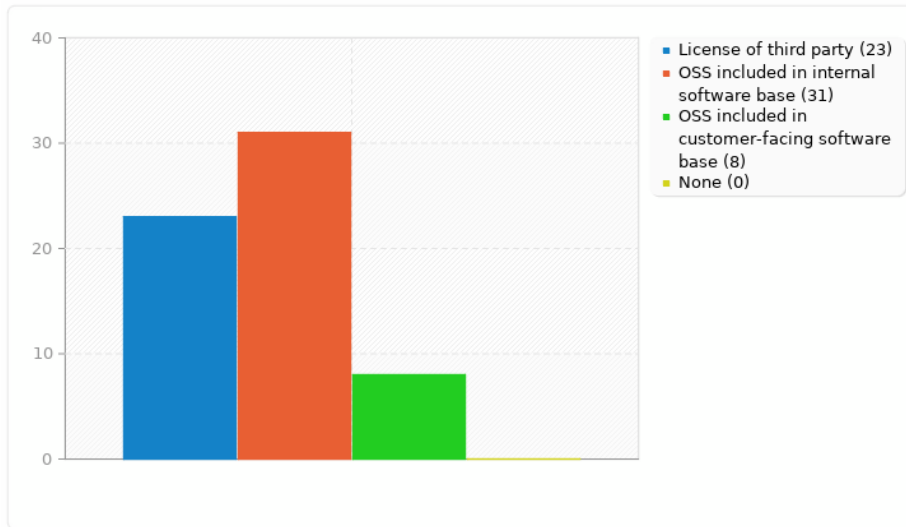
OSS included in customer-facing software base (SQ003)	8	25.00%
---	---	--------

None (SQ004)	0	0.00%
--------------	---	-------

Summary for Q37

Does your organization ensure compliance with the following?

Answer	Count	Percentage
--------	-------	------------



Summary for Q38

Do you require software suppliers to report OSS code incorporated in their deliverables and/or to provide code scans of BoM's?

Answer	Count	Percentage
--------	-------	------------

Yes (AO01)	16	50.00%
------------	----	--------

No (AO02)	15	46.88%
-----------	----	--------

Don't Know (AO03)	1	3.12%
-------------------	---	-------

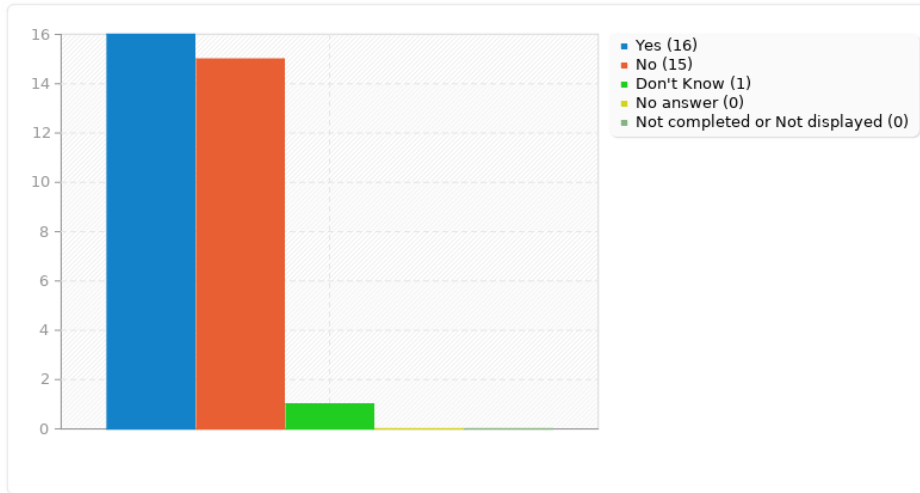
No answer	0	0.00%
-----------	---	-------

Not completed or Not displayed	0	0.00%
--------------------------------	---	-------

Summary for Q38

Do you require software suppliers to report OSS code incorporated in their deliverables and/or to provide code scans of BoM's?

Answer	Count	Percentage
--------	-------	------------



Summary for Q39

Does your organization have an open source software audit program?

Answer	Count	Percentage
--------	-------	------------

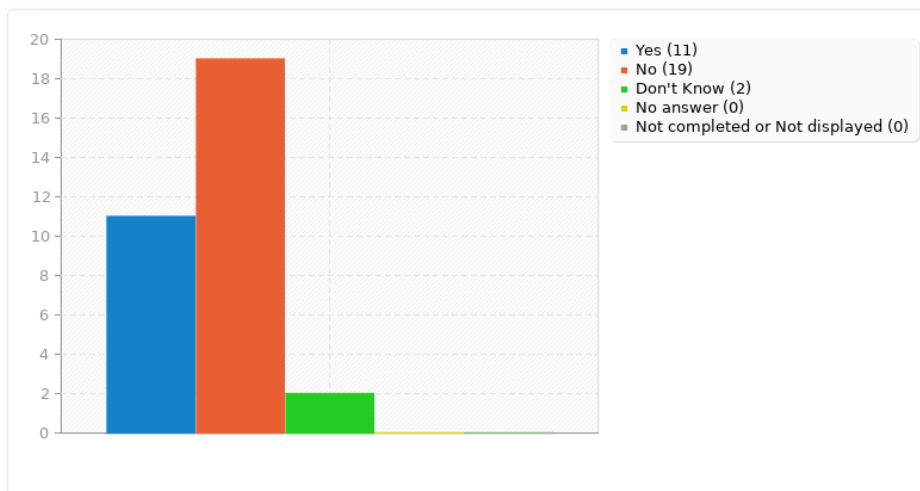
Yes (AO01)	11	34.38%
------------	----	--------

No (AO02)	19	59.38%
-----------	----	--------

Don't Know (AO03)	2	6.25%
-------------------	---	-------

No answer	0	0.00%
-----------	---	-------

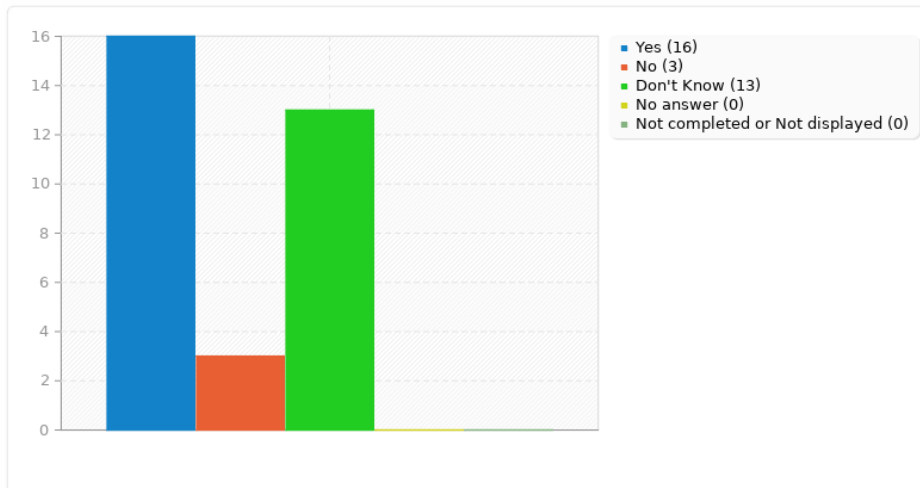
Not completed or Not displayed	0	0.00%
--------------------------------	---	-------



Summary for Q40

Does your organization have a specific open source wider regulatory compliance alignment? (i.e. SOX, GDPR, PCI-DSS, etc,)

Answer	Count	Percentage
Yes (AO01)	16	50.00%
No (AO02)	3	9.38%
Don't Know (AO03)	13	40.62%
No answer	0	0.00%
Not completed or Not displayed	0	0.00%



Summary for Q41

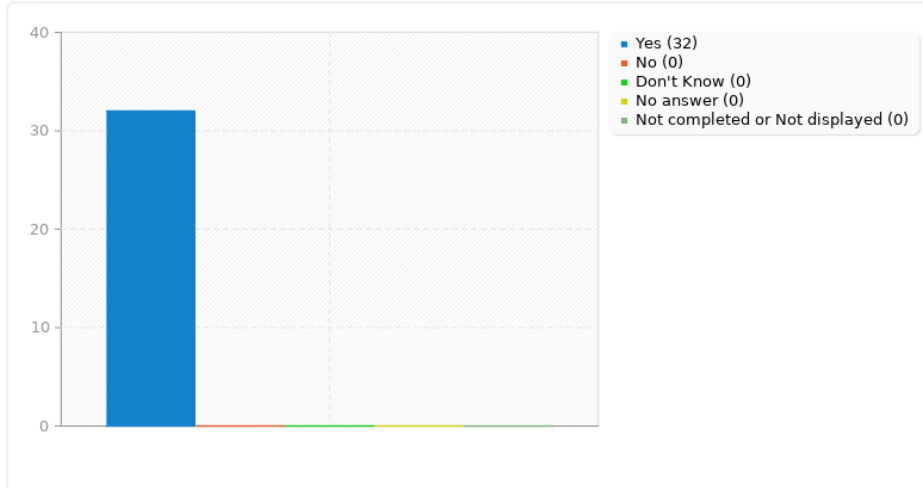
Does your organization carry out OSS secure development life cycle (OSS/SDLC) process?

Answer	Count	Percentage
Yes (AO01)	32	100.00%
No (AO02)	0	0.00%
Don't Know (AO03)	0	0.00%
No answer	0	0.00%

Summary for Q41

Does your organization carry out OSS secure development life cycle (OSS/SDLC) process?

Answer	Count	Percentage
Not completed or Not displayed	0	0.00%



Summary for Q42

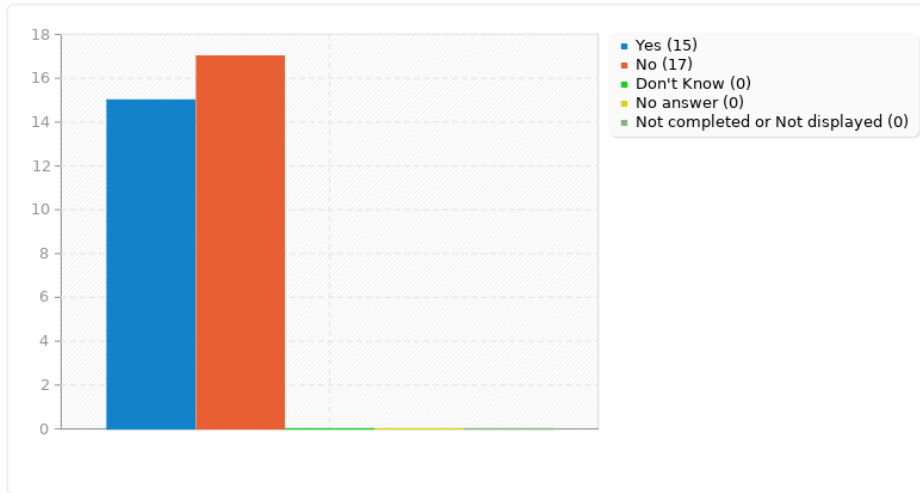
Does your organization have data security policies and procedures regarding the use of OSS in critical applications and services?

Answer	Count	Percentage
Yes (AO01)	15	46.88%
No (AO02)	17	53.12%
Don't Know (AO03)	0	0.00%
No answer	0	0.00%
Not completed or Not displayed	0	0.00%

Summary for Q42

Does your organization have data security policies and procedures regarding the use of OSS in critical applications and services?

Answer	Count	Percentage
--------	-------	------------



Summary for Q43

Are your organization's open source security procedures aligned with the vulnerability and threat management policies?

Answer	Count	Percentage
--------	-------	------------

Yes (AO01)	16	50.00%
------------	----	--------

No (AO02)	16	50.00%
-----------	----	--------

Don't Know (AO03)	0	0.00%
-------------------	---	-------

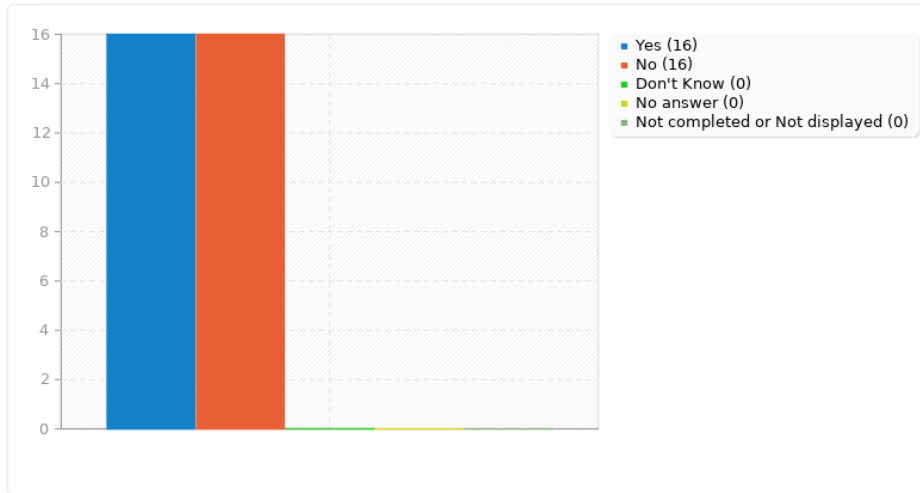
No answer	0	0.00%
-----------	---	-------

Not completed or Not displayed	0	0.00%
--------------------------------	---	-------

Summary for Q43

Are your organization's open source security procedures aligned with the vulnerability and threat management policies?

Answer	Count	Percentage
--------	-------	------------



Summary for Q44

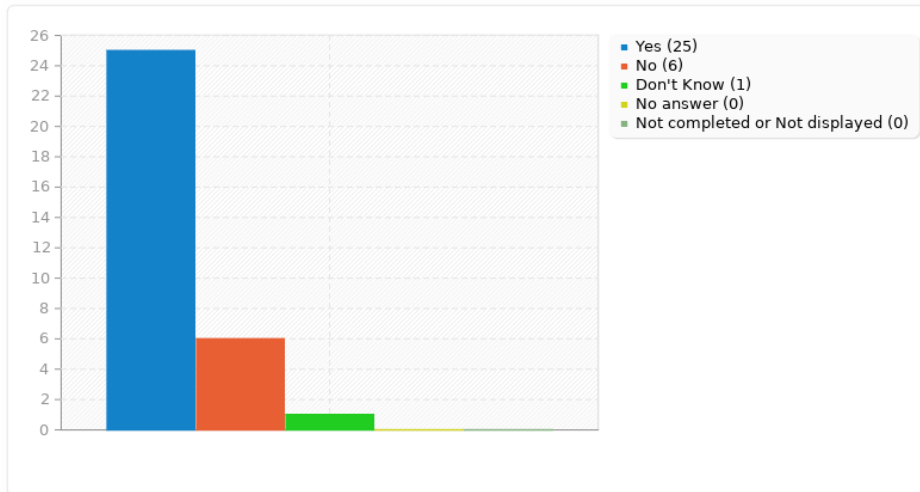
Does your organization's open source security procedures cover SAST, SCA, DAST, IAST scanning methods, to ensure that source code vulnerabilities are identified in applications?

Answer	Count	Percentage
Yes (AO01)	25	78.12%
No (AO02)	6	18.75%
Don't Know (AO03)	1	3.12%
No answer	0	0.00%
Not completed or Not displayed	0	0.00%

Summary for Q44

Does your organization's open source security procedures cover SAST, SCA, DAST, IAST scanning methods, to ensure that source code vulnerabilities are identified in applications?

Answer	Count	Percentage
--------	-------	------------



Summary for Q45

Does your organization use any scanning methods?

Answer	Count	Percentage
--------	-------	------------

Yes (AO01)	28	87.50%
------------	----	--------

No (AO02)	2	6.25%
-----------	---	-------

Don't Know (AO03)	2	6.25%
-------------------	---	-------

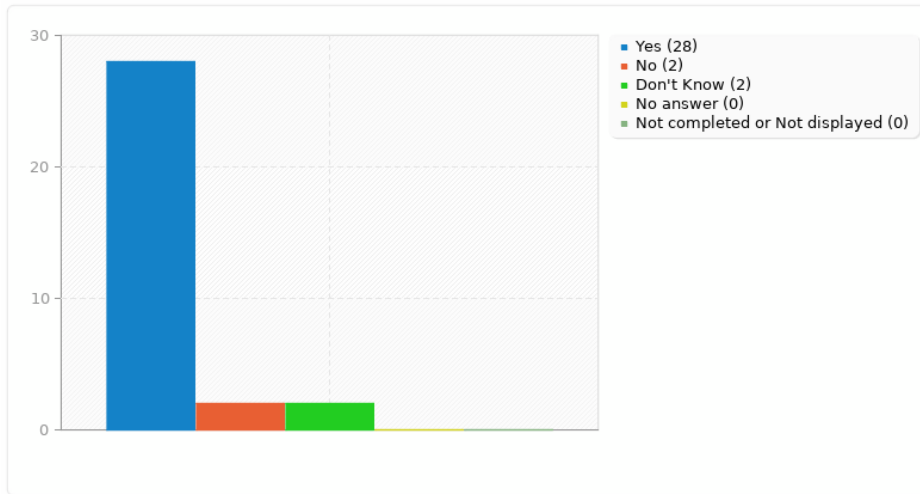
No answer	0	0.00%
-----------	---	-------

Not completed or Not displayed	0	0.00%
--------------------------------	---	-------

Summary for Q45

Does your organization use any scanning methods?

Answer	Count	Percentage
--------	-------	------------



Summary for Q46

Does your organization have an allow-list of open source projects that require no additional approval ?

Answer	Count	Percentage
--------	-------	------------

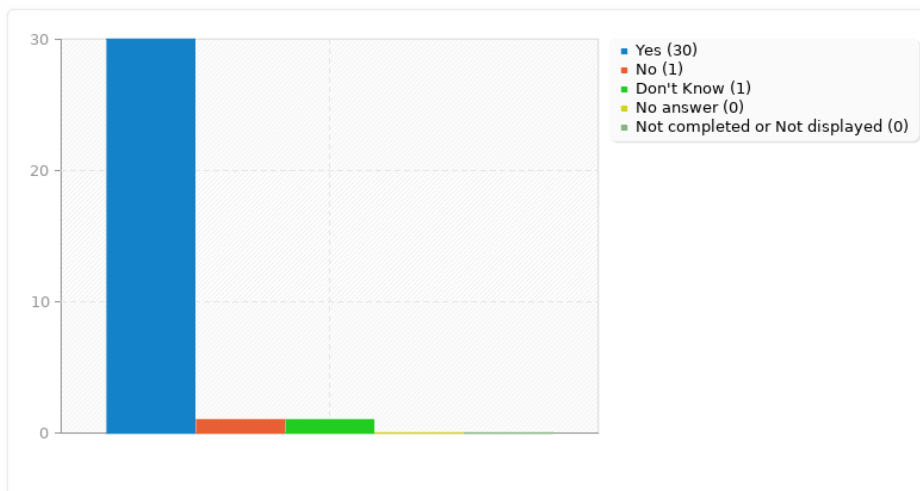
Yes (AO01)	30	93.75%
------------	----	--------

No (AO02)	1	3.12%
-----------	---	-------

Don't Know (AO03)	1	3.12%
-------------------	---	-------

No answer	0	0.00%
-----------	---	-------

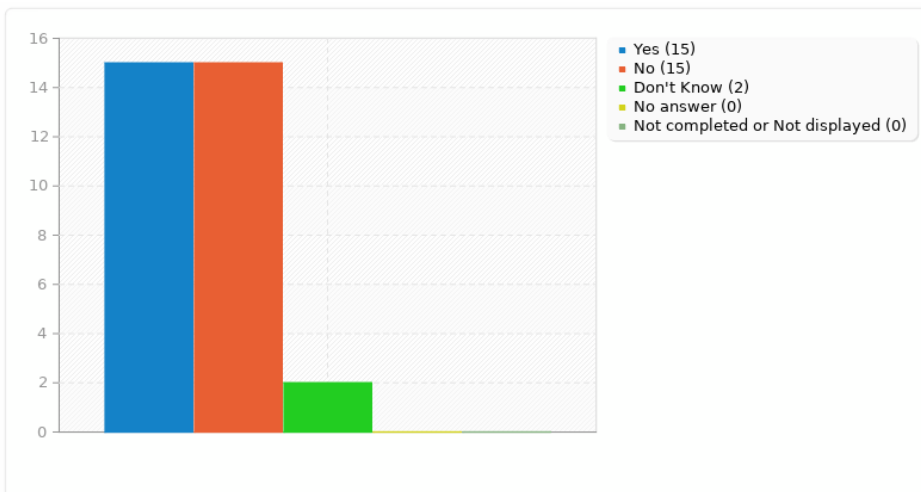
Not completed or Not displayed	0	0.00%
--------------------------------	---	-------



Summary for Q47

Does your organization have a perform open source scans during software builds?

Answer	Count	Percentage
Yes (AO01)	15	46.88%
No (AO02)	15	46.88%
Don't Know (AO03)	2	6.25%
No answer	0	0.00%
Not completed or Not displayed	0	0.00%



Summary for Q48

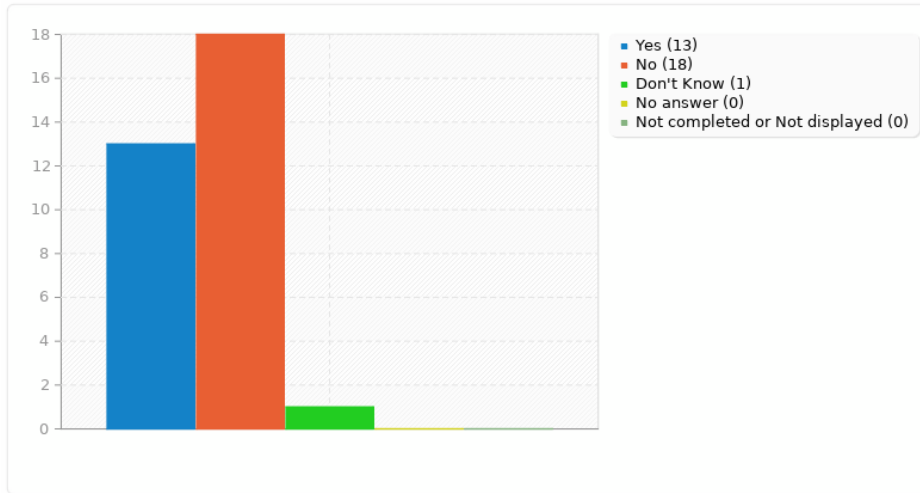
Does your organization have a single party or team responsible for overall open source consumption and related policies (Open Source Program Office/OSPO)?

Answer	Count	Percentage
Yes (AO01)	13	40.62%
No (AO02)	18	56.25%
Don't Know (AO03)	1	3.12%
No answer	0	0.00%
Not completed or Not displayed	0	0.00%

Summary for Q48

Does your organization have a single party or team responsible for overall open source consumption and related policies (Open Source Program Office/OSPO)?

Answer	Count	Percentage
--------	-------	------------



Summary for Q49

Does your organization have internally-published documentation about its open source consumption policies and procedures?

Answer	Count	Percentage
--------	-------	------------

Yes (AO01)	28	87.50%
------------	----	--------

No (AO02)	3	9.38%
-----------	---	-------

Don't Know (AO03)	1	3.12%
-------------------	---	-------

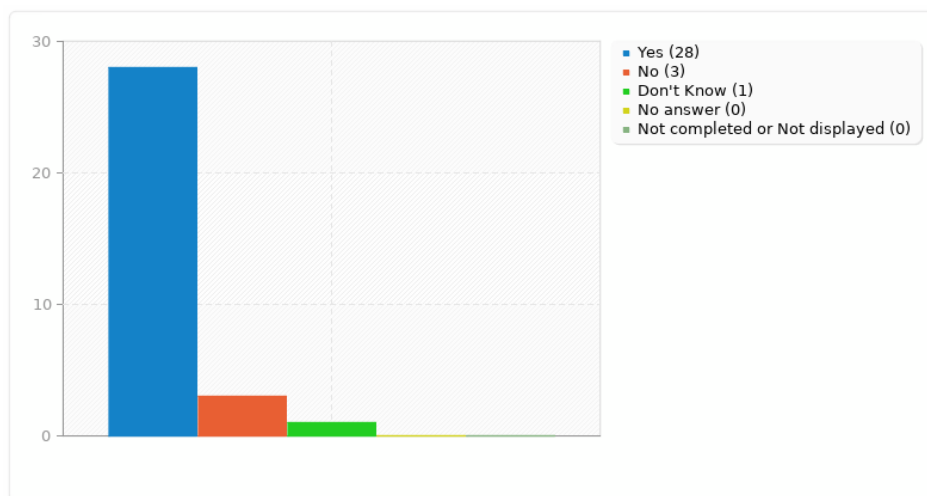
No answer	0	0.00%
-----------	---	-------

Not completed or Not displayed	0	0.00%
--------------------------------	---	-------

Summary for Q49

Does your organization have internally-published documentation about its open source consumption policies and procedures?

Answer	Count	Percentage
--------	-------	------------



Summary for Q50

Does your organization provide internal training on its open source consumption policies and procedures?

Answer	Count	Percentage
--------	-------	------------

Yes (AO01)	28	87.50%
------------	----	--------

No (AO02)	2	6.25%
-----------	---	-------

Don't Know (AO03)	2	6.25%
-------------------	---	-------

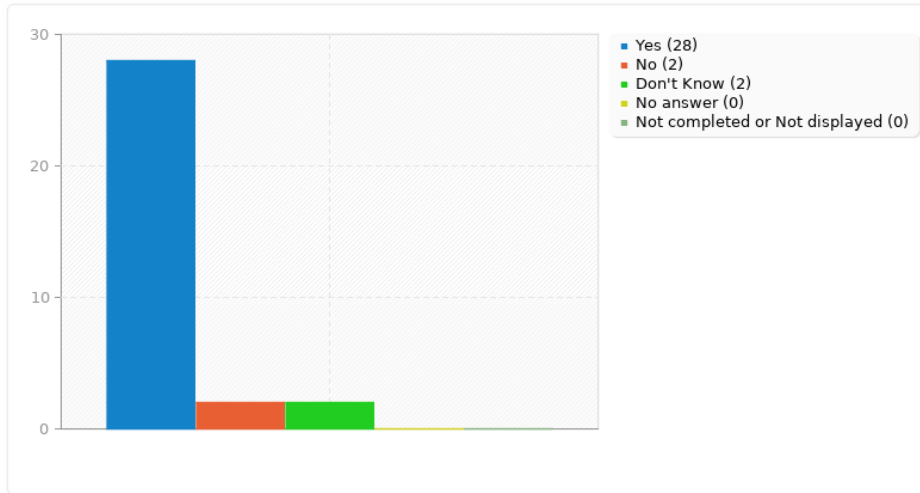
No answer	0	0.00%
-----------	---	-------

Not completed or Not displayed	0	0.00%
--------------------------------	---	-------

Summary for Q50

Does your organization provide internal training on its open source consumption policies and procedures?

Answer	Count	Percentage
--------	-------	------------



Summary for Q51

Does your organization contribute to open source projects?

Answer	Count	Percentage
--------	-------	------------

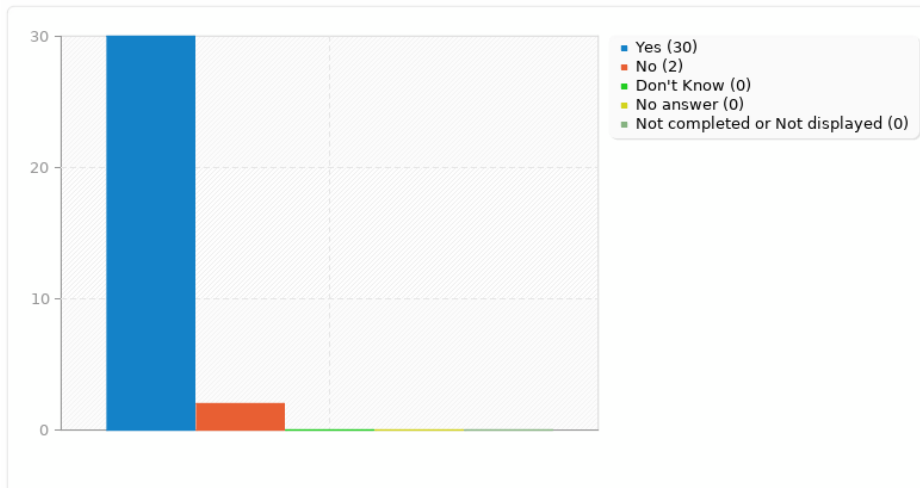
Yes (AO01)	30	93.75%
------------	----	--------

No (AO02)	2	6.25%
-----------	---	-------

Don't Know (AO03)	0	0.00%
-------------------	---	-------

No answer	0	0.00%
-----------	---	-------

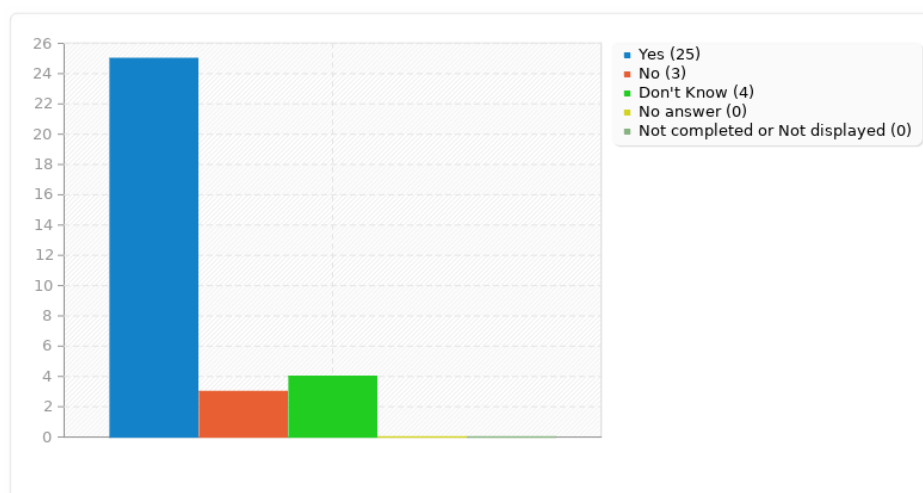
Not completed or Not displayed	0	0.00%
--------------------------------	---	-------



Summary for Q52

Does anyone review the code prior to contribution?

Answer	Count	Percentage
Yes (AO01)	25	78.12%
No (AO02)	3	9.38%
Don't Know (AO03)	4	12.50%
No answer	0	0.00%
Not completed or Not displayed	0	0.00%



Summary for Q53

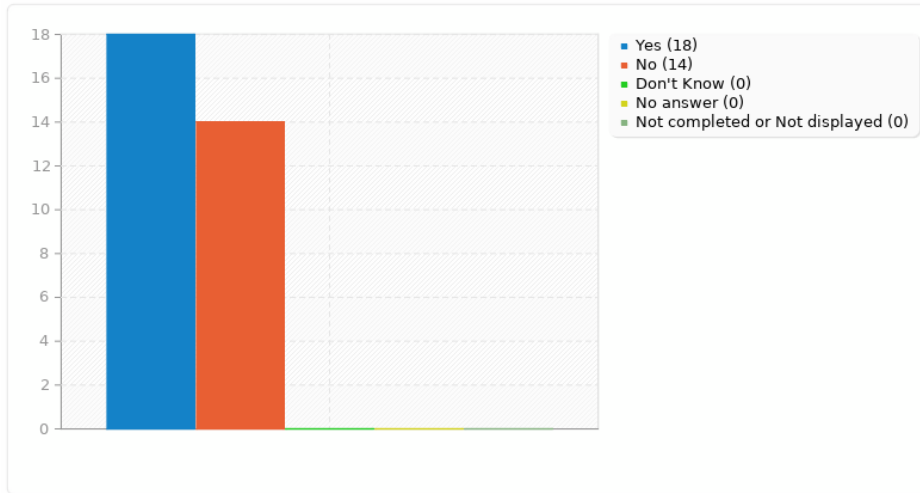
Does your organization contribute non-code (documentation, project management etc.) to existing open source projects?

Answer	Count	Percentage
Yes (AO01)	18	56.25%
No (AO02)	14	43.75%
Don't Know (AO03)	0	0.00%
No answer	0	0.00%
Not completed or Not displayed	0	0.00%

Summary for Q53

Does your organization contribute non-code (documentation, project management etc.) to existing open source projects?

Answer	Count	Percentage
--------	-------	------------



Summary for Q54

Does your organization have a policy around Contributor Licensing Agreements/Developer Certificate of Origin?

Answer	Count	Percentage
--------	-------	------------

Yes (AO01)	9	28.12%
------------	---	--------

No (AO02)	19	59.38%
-----------	----	--------

Don't Know (AO03)	4	12.50%
-------------------	---	--------

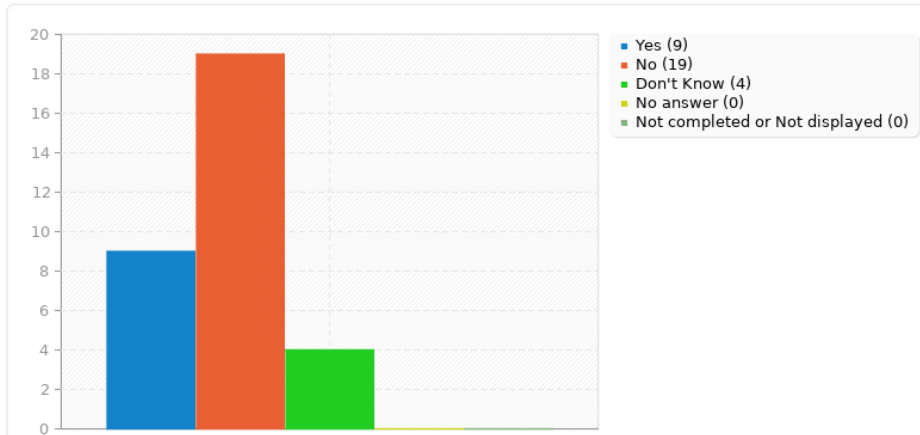
No answer	0	0.00%
-----------	---	-------

Not completed or Not displayed	0	0.00%
--------------------------------	---	-------

Summary for Q54

Does your organization have a policy around Contributor Licensing Agreements/Developer Certificate of Origin?

Answer	Count	Percentage
--------	-------	------------



Summary for Q55

Are open source contributions a part of your or your team's goals and/or performance review process?

Answer	Count	Percentage
--------	-------	------------

Yes (AO01)	17	53.12%
------------	----	--------

No (AO02)	4	12.50%
-----------	---	--------

Don't Know (AO03)	11	34.38%
-------------------	----	--------

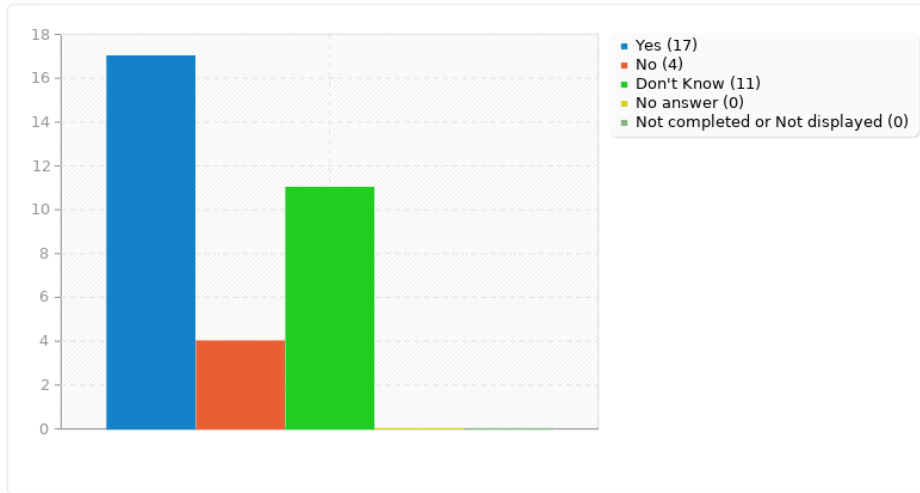
No answer	0	0.00%
-----------	---	-------

Not completed or Not displayed	0	0.00%
--------------------------------	---	-------

Summary for Q55

Are open source contributions a part of your or your team's goals and/or performance review process?

Answer	Count	Percentage
--------	-------	------------



Summary for Q56

Does your organization open source your own software?

Answer	Count	Percentage
--------	-------	------------

Yes (AO01)	31	96.88%
------------	----	--------

No (AO02)	1	3.12%
-----------	---	-------

Don't Know (AO03)	0	0.00%
-------------------	---	-------

Comments	0	0.00%
----------	---	-------

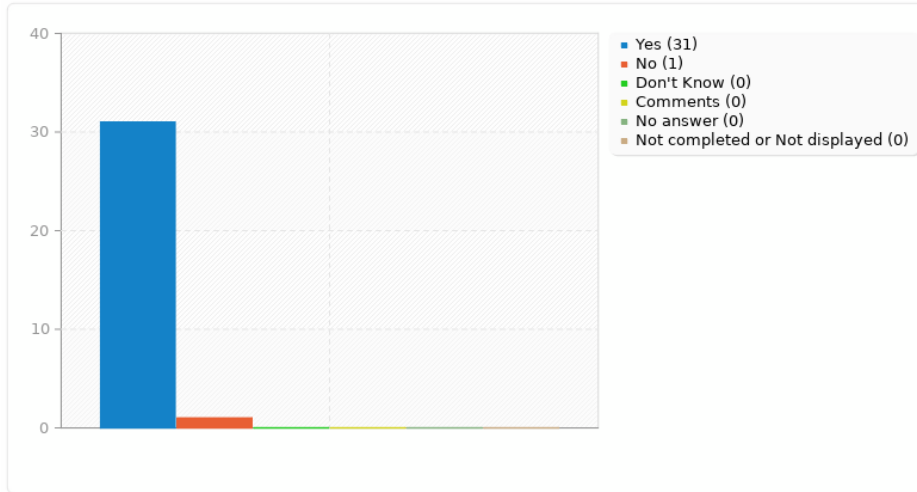
No answer	0	0.00%
-----------	---	-------

Not completed or Not displayed	0	0.00%
--------------------------------	---	-------

Summary for Q56

Does your organization open source your own software?

Answer	Count	Percentage
--------	-------	------------



Summary for Q57

What is the primary reasons for open sourcing your organization's software?

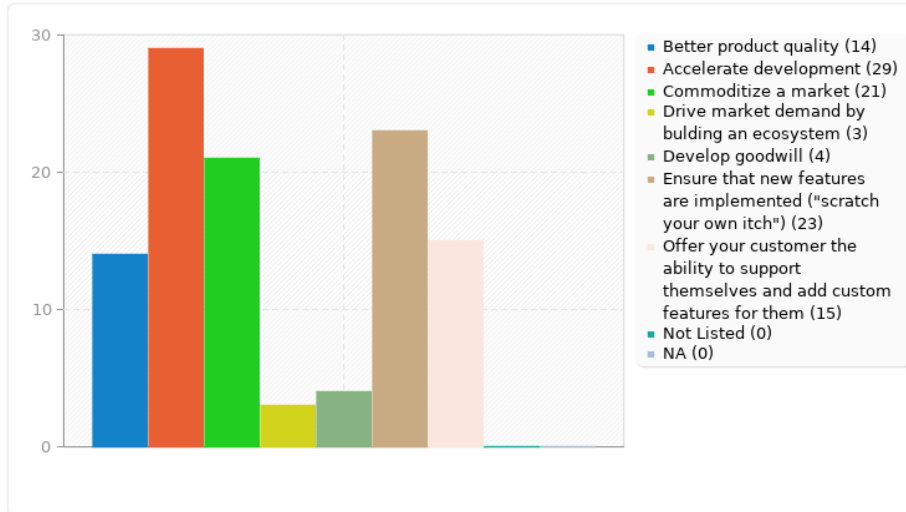
Answer	Count	Percentage
--------	-------	------------

Better product quality (SQ001)	14	43.75%
Accelerate development (SQ002)	29	90.62%
Commoditize a market (SQ003)	21	65.62%
Drive market demand by bulding an ecosys-tem (SQ004)	3	9.38%
Develop goodwill (SQ005)	4	12.50%
Ensure that new features are implemented ("scratch your own itch") (SQ006)	23	71.88%
Offer your customer the ability to support themselves and add custom features for them (SQ007)	15	46.88%
Not Listed (SQ008)	0	0.00%
NA (SQ009)	0	0.00%

Summary for Q57

What is the primary reasons for open sourcing your organization's software?

Answer	Count	Percentage
--------	-------	------------



Summary for Q58

Has your organization donated a project to an open source foundation (CNCF, FINOS, Apache, Eclipse)?

Answer	Count	Percentage
--------	-------	------------

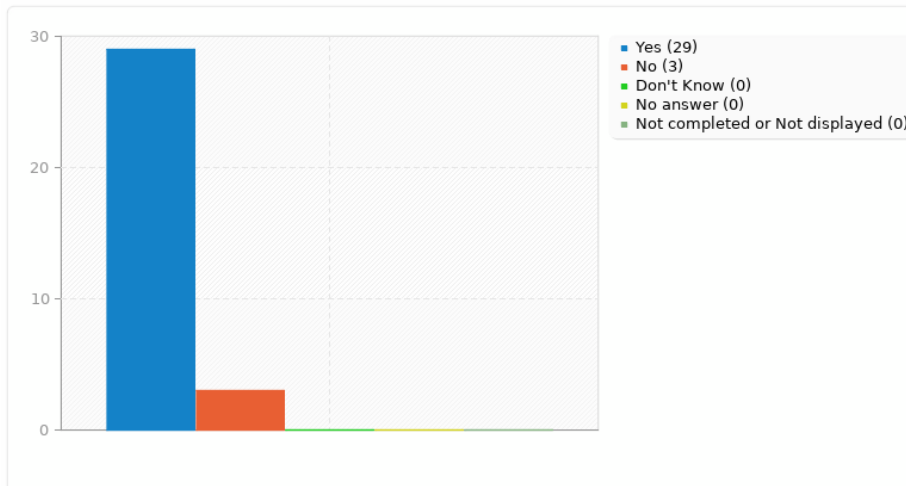
Yes (AO01)	29	90.62%
------------	----	--------

No (AO02)	3	9.38%
-----------	---	-------

Don't Know (AO03)	0	0.00%
-------------------	---	-------

No answer	0	0.00%
-----------	---	-------

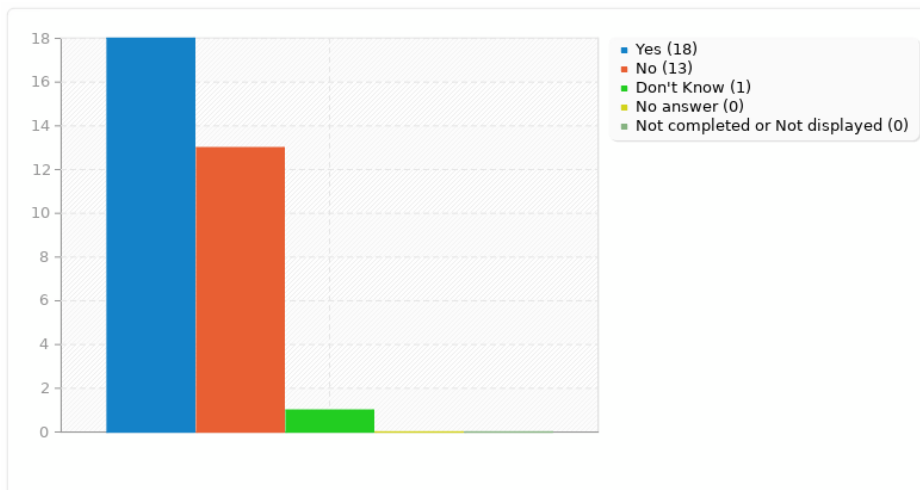
Not completed or Not displayed	0	0.00%
--------------------------------	---	-------



Summary for Q59

Does your organization have a framework for releasing open source projects?

Answer	Count	Percentage
Yes (AO01)	18	56.25%
No (AO02)	13	40.62%
Don't Know (AO03)	1	3.12%
No answer	0	0.00%
Not completed or Not displayed	0	0.00%



Summary for Q60

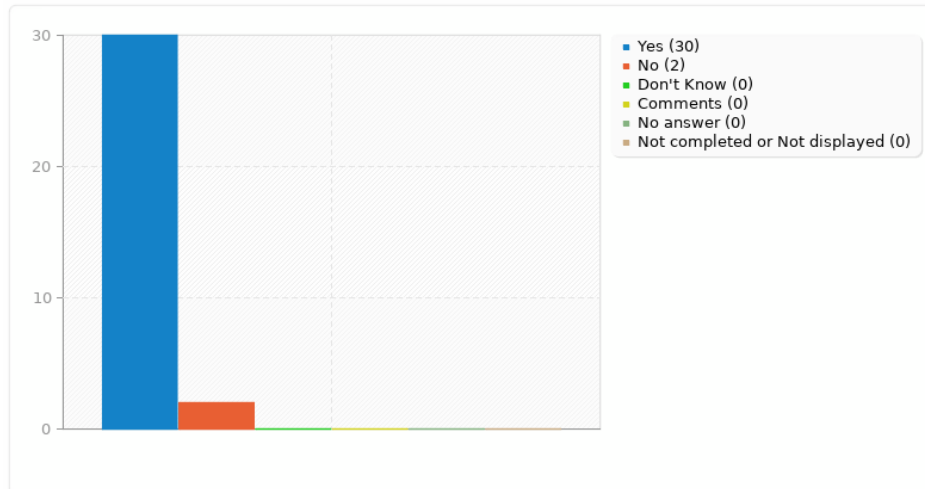
Does your organization review software for dependency license compliance prior to releasing it as open source?

Answer	Count	Percentage
Yes (AO01)	30	93.75%
No (AO02)	2	6.25%
Don't Know (AO03)	0	0.00%
Comments	0	0.00%
No answer	0	0.00%

Summary for Q60

Does your organization review software for dependency license compliance prior to releasing it as open source?

Answer	Count	Percentage
Not completed or Not displayed	0	0.00%



Summary for Q61

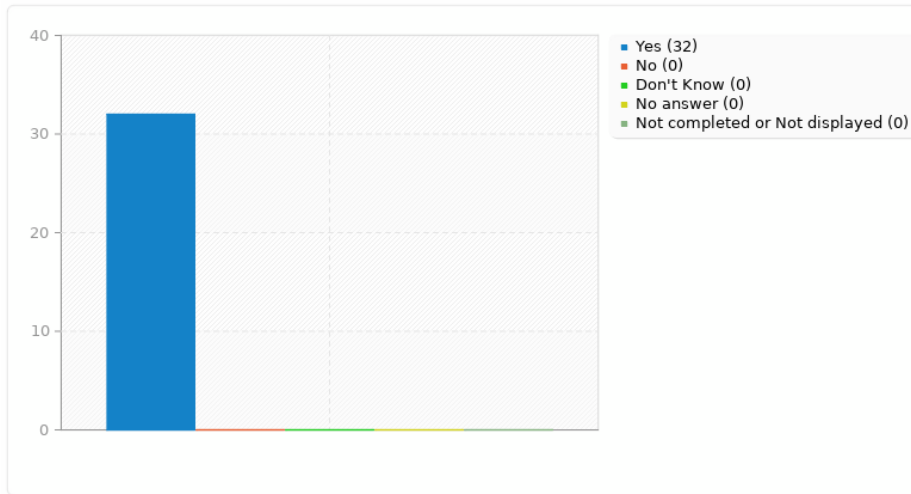
Does your organization have a formal inner source strategy or policy?

Answer	Count	Percentage
Yes (AO01)	32	100.00%
No (AO02)	0	0.00%
Don't Know (AO03)	0	0.00%
No answer	0	0.00%
Not completed or Not displayed	0	0.00%

Summary for Q61

Does your organization have a formal inner source strategy or policy?

Answer	Count	Percentage
--------	-------	------------



Summary for Q62

Are there goals, metrics, KPIs pertaining to InnserSource?

Answer	Count	Percentage
--------	-------	------------

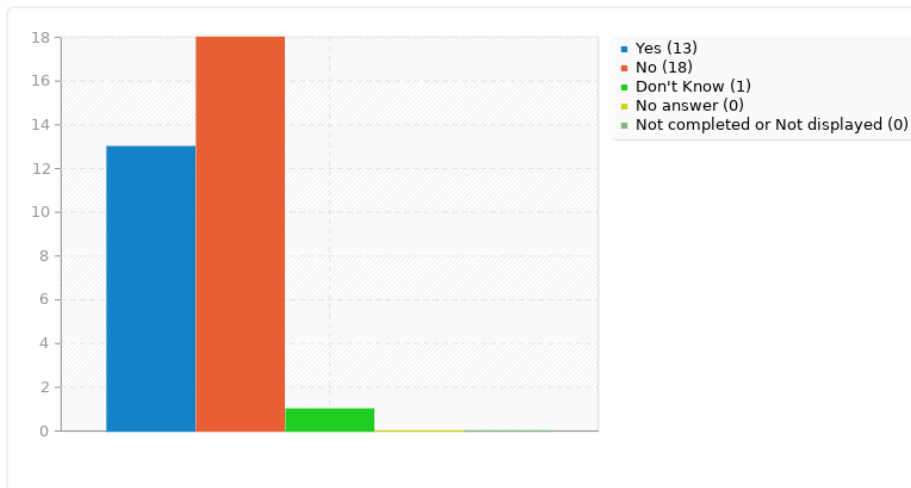
Yes (AO01)	13	40.62%
------------	----	--------

No (AO02)	18	56.25%
-----------	----	--------

Don't Know (AO03)	1	3.12%
-------------------	---	-------

No answer	0	0.00%
-----------	---	-------

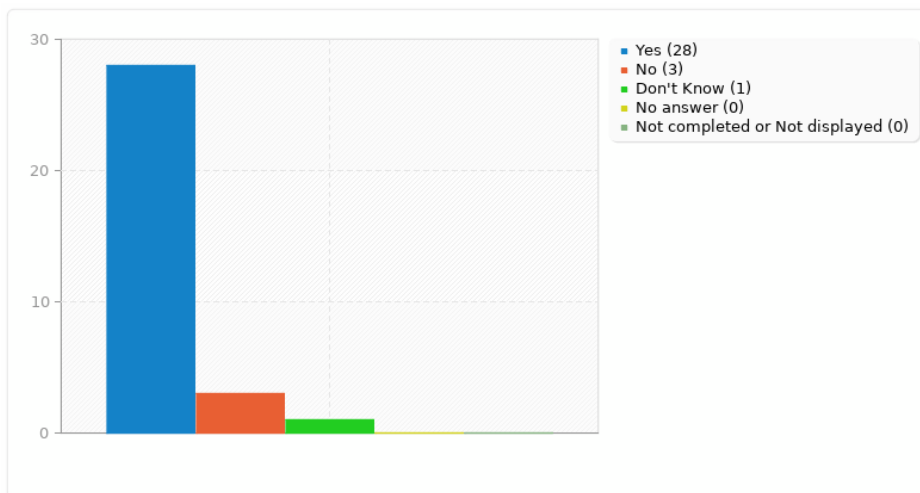
Not completed or Not displayed	0	0.00%
--------------------------------	---	-------



Summary for Q63

Are all relevant employees encouraged to contribute to InnerSource codebase?

Answer	Count	Percentage
Yes (AO01)	28	87.50%
No (AO02)	3	9.38%
Don't Know (AO03)	1	3.12%
No answer	0	0.00%
Not completed or Not displayed	0	0.00%



Summary for Q64

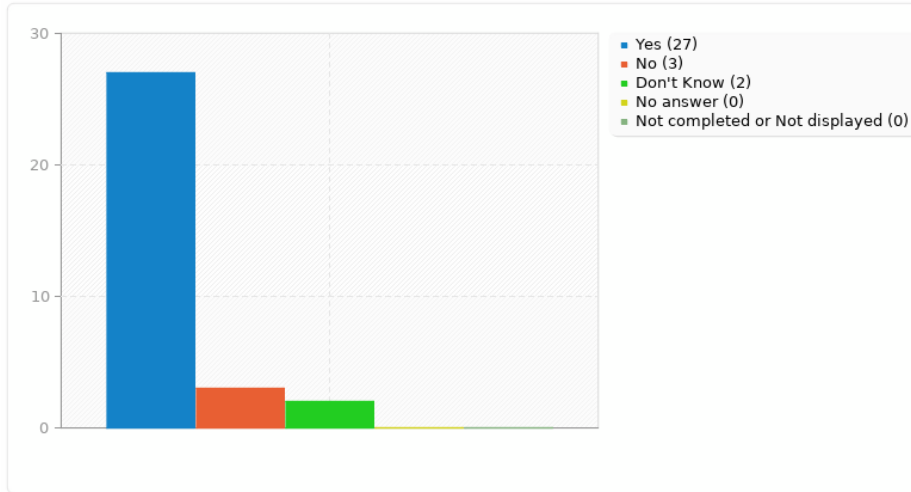
Does your organization have a dedicated inner source community leader?

Answer	Count	Percentage
Yes (AO01)	27	84.38%
No (AO02)	3	9.38%
Don't Know (AO03)	2	6.25%
No answer	0	0.00%
Not completed or Not displayed	0	0.00%

Summary for Q64

Does your organization have a dedicated inner source community leader?

Answer	Count	Percentage
--------	-------	------------



Summary for Q65

What is inner source leveraged for within your organization?

Answer	Count	Percentage
--------	-------	------------

Innovation (SQ001)	4	12.50%
Time to market (SQ002)	24	75.00%
Resilience (SQ003)	26	81.25%
Distributed agile (SQ004)	7	21.88%
Standardization (SQ005)	1	3.12%
Reduction of technical debt (SQ006)	14	43.75%
Software velocity (SQ007)	27	84.38%
Precursor to open source (SQ008)	12	37.50%
Others (SQ009)	0	0.00%
N/A (SQ010)	0	0.00%

Summary for Q65

What is inner source leveraged for within your organization?

Answer

Count

Percentage

