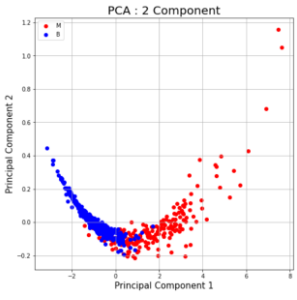
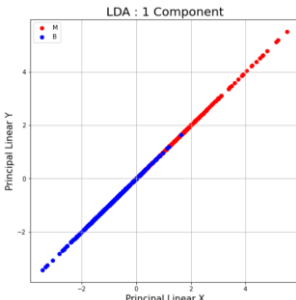
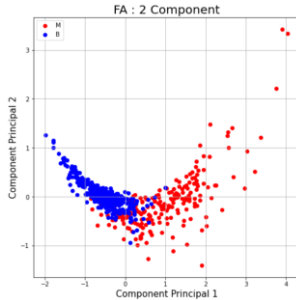


Tabel Perbandingan Hasil Dimensionality Reduction & Classification

Menggunakan Metode PCA, LDA dan FA

| Metode Reduksi | PCA | LDA | FA |
|-------------------------------|---|--|---|
| Hasil Reduksi dan Klasifikasi |  |  |  |
| Akurasi | 0.9211 | 0.9211 | 0.9298 |
| Loss | 0.2544 | 0.2294 | 0.2690 |