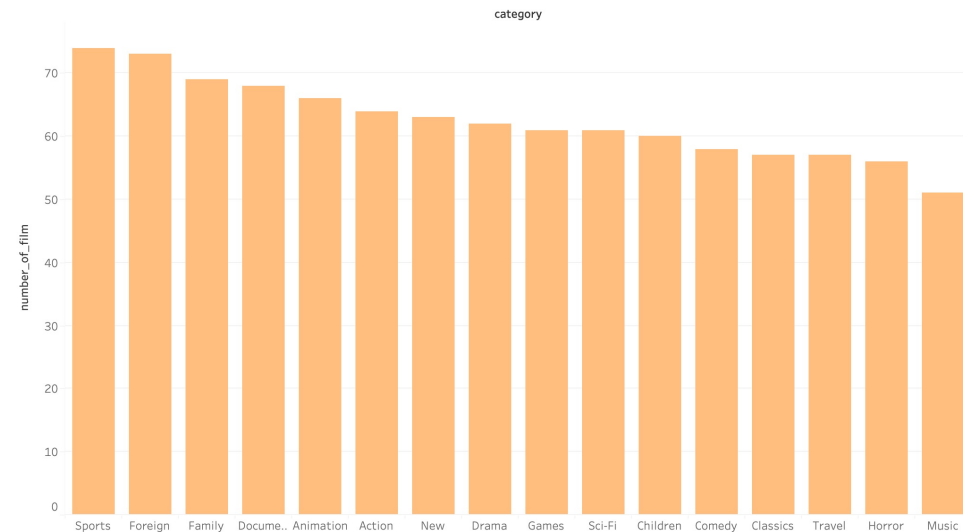


# How many film available in each category?

How many film available in each category?

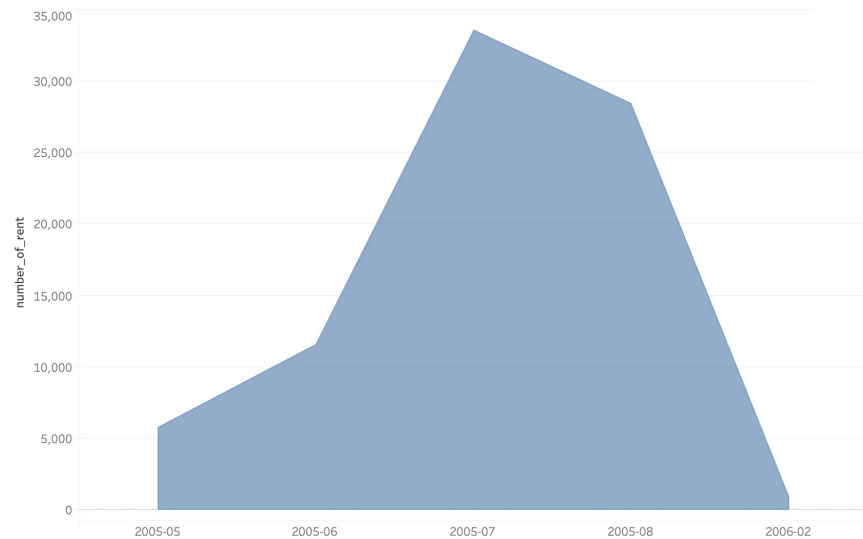


Sum of number\_of\_film for each category. The view is filtered on sum of number\_of\_film, which ranges from 51 to 74.

We notice that the sport category has the highest by 74 film then forging by 73, and the music is the lasts by 51 film.

# How many film rented per year in Saudi Arabia?

How many film rented per year in Saudi Arabia?

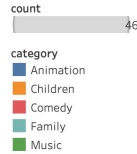
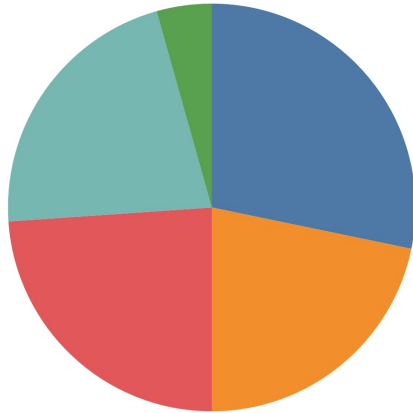


Number\_of\_rent for each year\_month. Color shows details about Measure Names.

We notice that the number of rental film sharp decreased compared to 2005 at Saudi Arabia.

# What are the number of film kids allowed to attend?

What are the number of film kids allowed to attend?

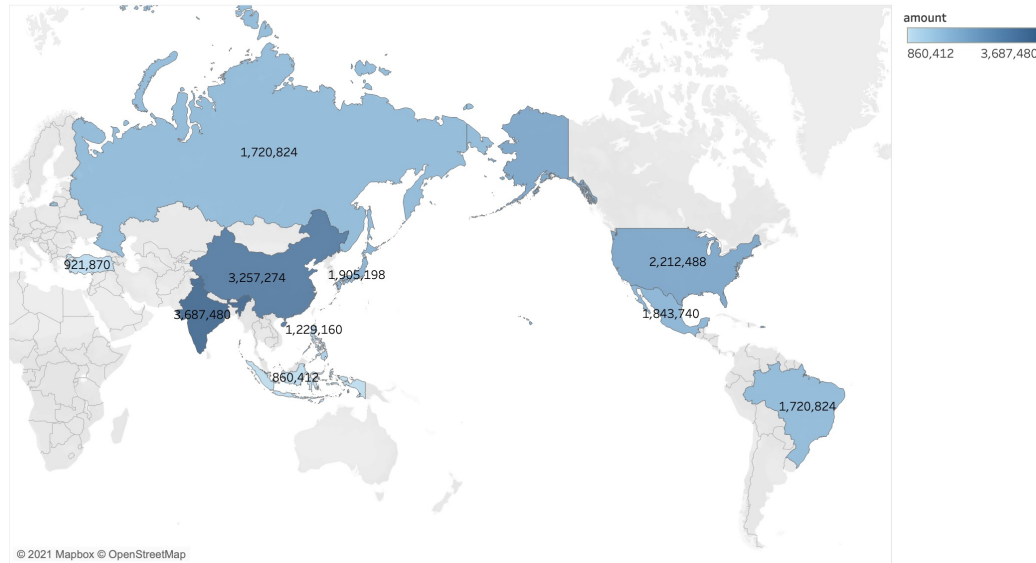


Category (color) and sum of count (size). The view is filtered on category, which keeps Animation, Children, Comedy, Family and Music.

Based on the rating 'G' and category that family-friendly.

# What is the total amount of rental/paid per country?

What is the total amount of rental/paid per country?



We notice that the India is the highest country to rent then china and US.

Map based on Longitude (generated) and Latitude (generated). Color shows sum of amount. Details are shown for country.