

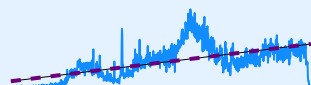


\$10,23M

Revenue

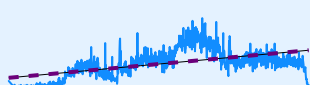
\$104,47

Average of ADR



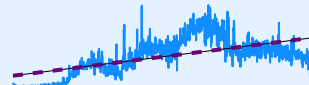
367,78K

Total_Nights



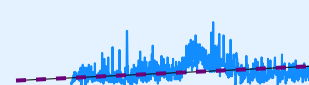
25,81%

Average of DISCOUNT



8,69K

CAR SPACES



02.01.2018



14.09.2020



COUNTRY



All



HOTEL

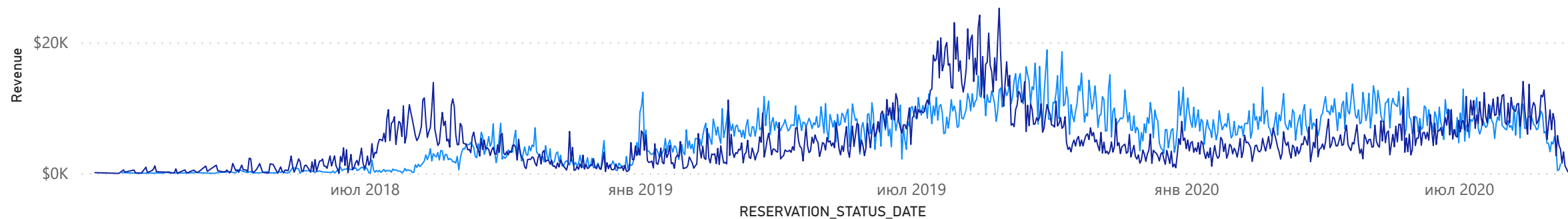


All



Revenue by RESERVATION_STATUS_DATE and HOTEL

HOTEL ● City Hotel ● Resort Hotel



Год	Revenue	REQUIRED_CAR_PARKING_SPACES	Parking Percentage
2018	\$1 227 653,51	1 283,00	2,49%
City Hotel	\$425 283,05	185,00	0,95%
Resort Hotel	\$802 370,46	1 098,00	3,43%
2019	\$5 490 161,46	5 161,00	2,50%
City Hotel	\$3 035 949,01	1 384,00	1,29%
Resort Hotel	\$2 454 212,44	3 777,00	3,80%
2020	\$3 512 222,13	2 248,00	2,05%
City Hotel	\$2 023 758,28	532,00	0,88%
Resort Hotel	\$1 488 463,84	1 716,00	3,51%
Total	\$10 230 037,09	8 692,00	2,36%

Revenue by HOTEL

