

Open Source Android App Store

<http://www.myappstore.co.in>



<https://github.com/open-source-app-store>

Website:

<http://www.bonrix.in>

Email-Id:

bonrix@gmail.com
info@bonrix.net

Skype id:

[bonrix_sms](https://www.skype.com/people/bonrix_sms)

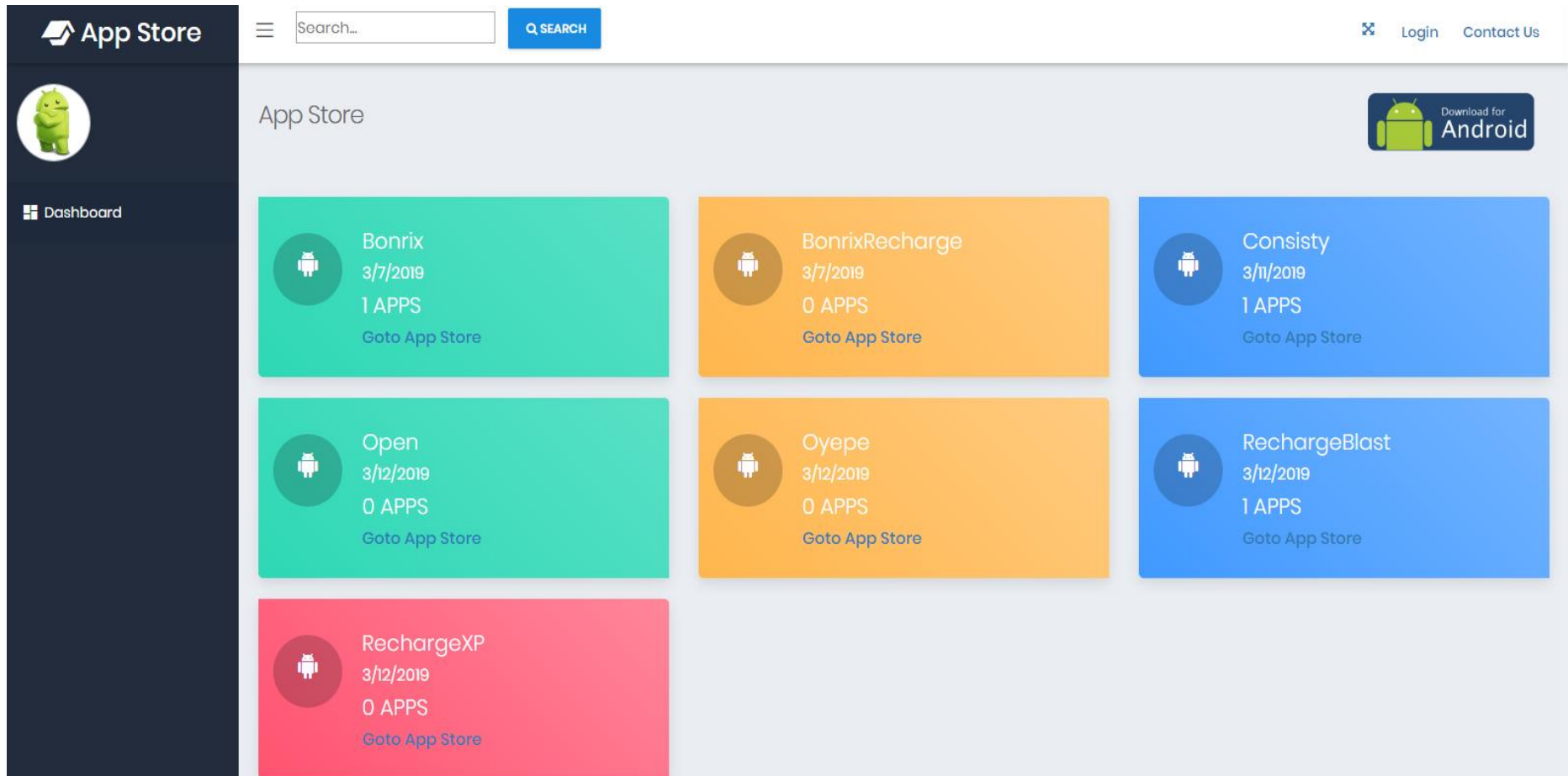
Address:

M/S. Bonrix Software Systems
A-801, Samudra Complex,
Near Classic Gold Hotel, Off. C. G. Road,
Navrangpura,
Ahmedabad - 380009, Gujarat, India.
Contact us: +91- 94290 45500

AndroidAppStore-website

AndroidAppStore is open source web project developed in C# ASP.net for Distributing Android APP Easily from website. There options for easy APK uploading, sharing and downloading.

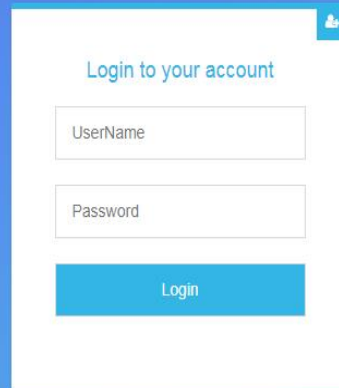
Bonrix App Store Main Page



Welcome to Bonrix App Store Main Page...!!

Admin Login page for Bonrix App Store

Admin Login Here

A login form with a white background and a light blue border, centered on a blue gradient background. The form contains the text "Login to your account" in blue, followed by two input fields labeled "UserName" and "Password", and a blue "Login" button at the bottom. A small blue icon is visible in the top right corner of the form.

Login to your account

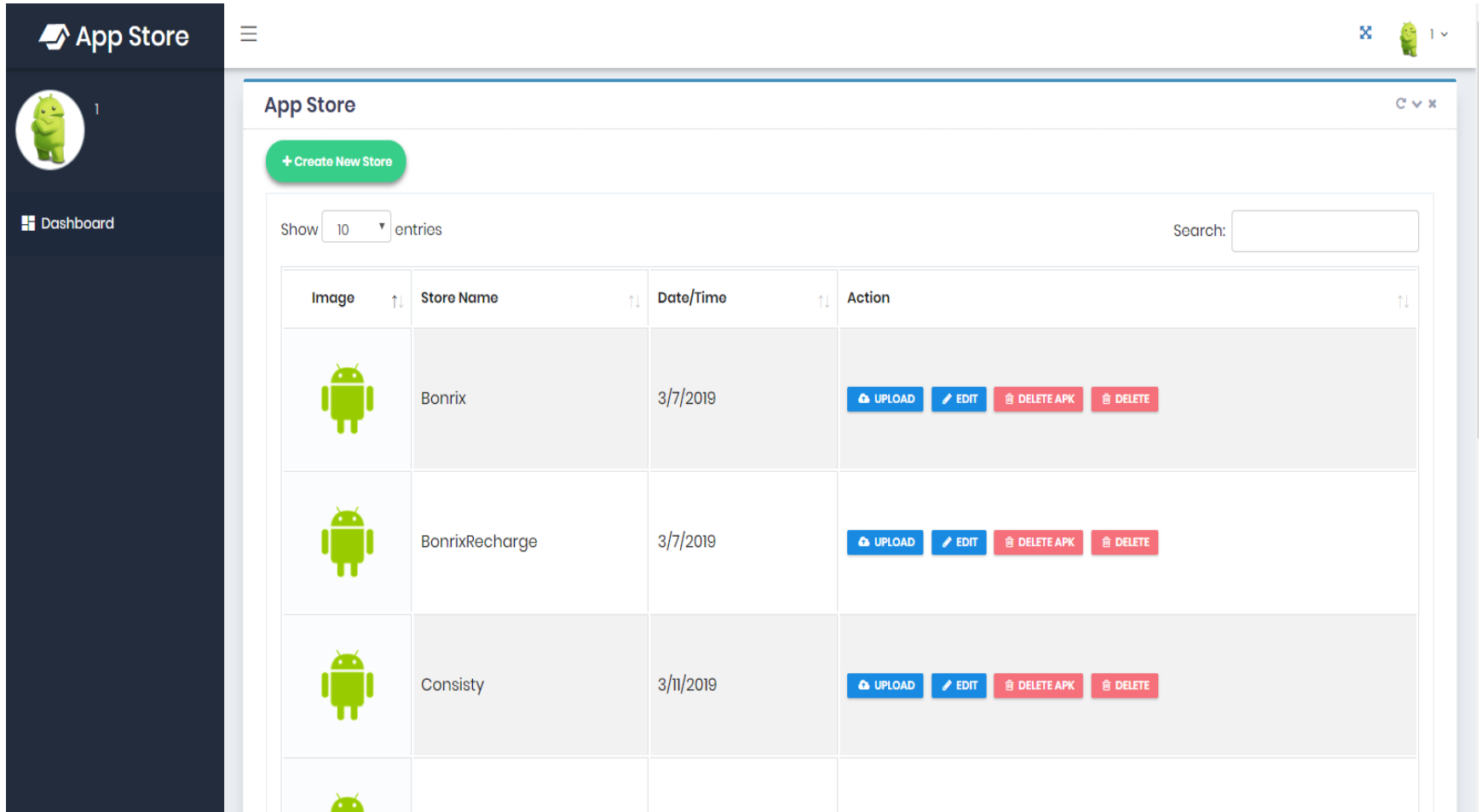
UserName

Password





Login

You can use app store with entered USERNAME and
PASSWORD.

Admin Store List for Bonrix App Store

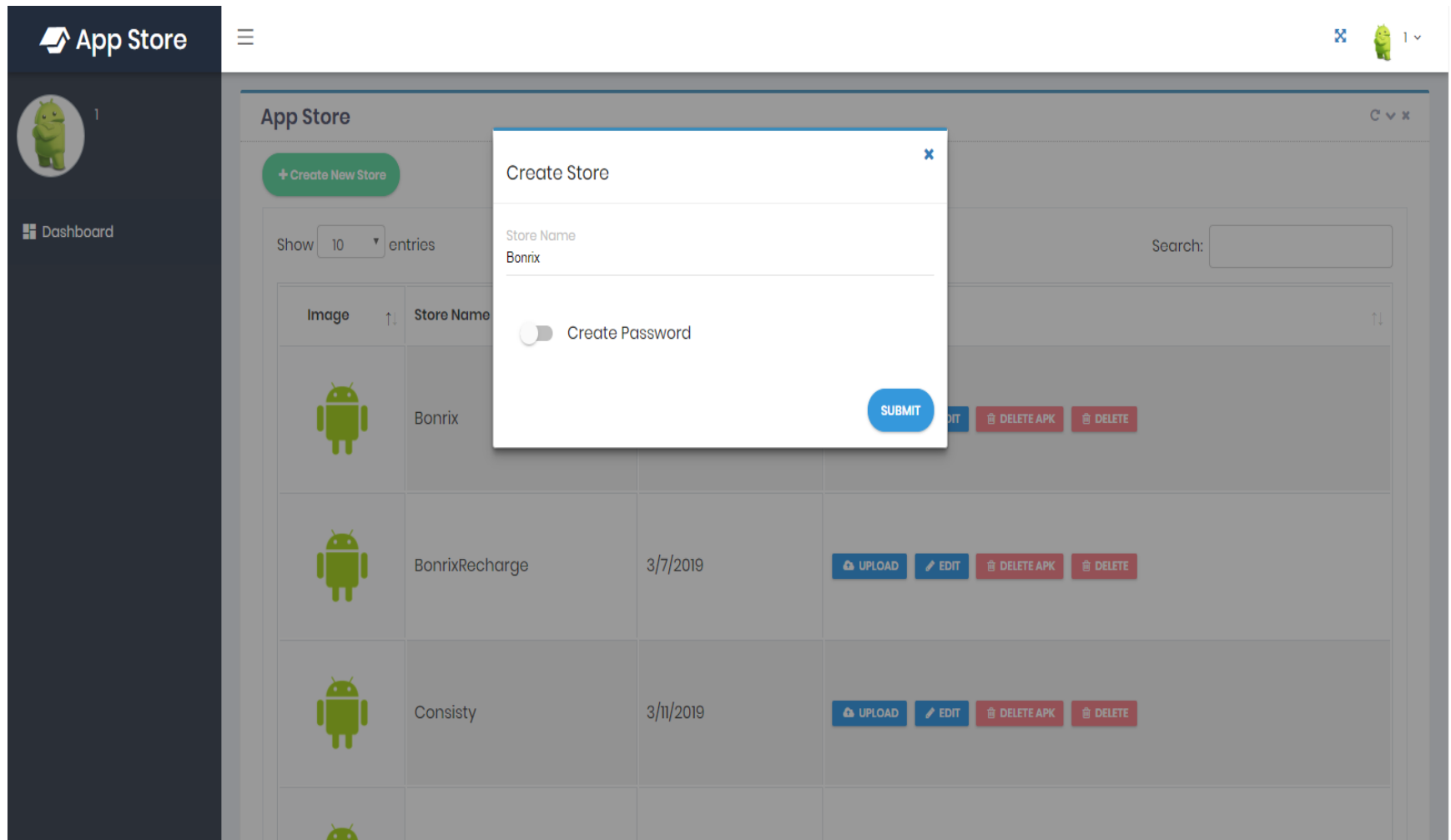


The screenshot displays the 'App Store' admin interface. On the left is a dark sidebar with the 'App Store' logo, a user profile icon, and a 'Dashboard' link. The main content area is titled 'App Store' and includes a '+ Create New Store' button. Below this is a table listing existing stores. The table has columns for 'Image', 'Store Name', 'Date/Time', and 'Action'. Three stores are listed: 'Bonrix', 'BonrixRecharge', and 'Consisty'. Each store entry includes an Android icon, its name, the date it was added, and a set of action buttons: 'UPLOAD', 'EDIT', 'DELETE APK', and 'DELETE'. A search bar and a 'Show 10 entries' dropdown are located above the table.

Image	Store Name	Date/Time	Action
	Bonrix	3/7/2019	UPLOAD EDIT DELETE APK DELETE
	BonrixRecharge	3/7/2019	UPLOAD EDIT DELETE APK DELETE
	Consisty	3/11/2019	UPLOAD EDIT DELETE APK DELETE
			

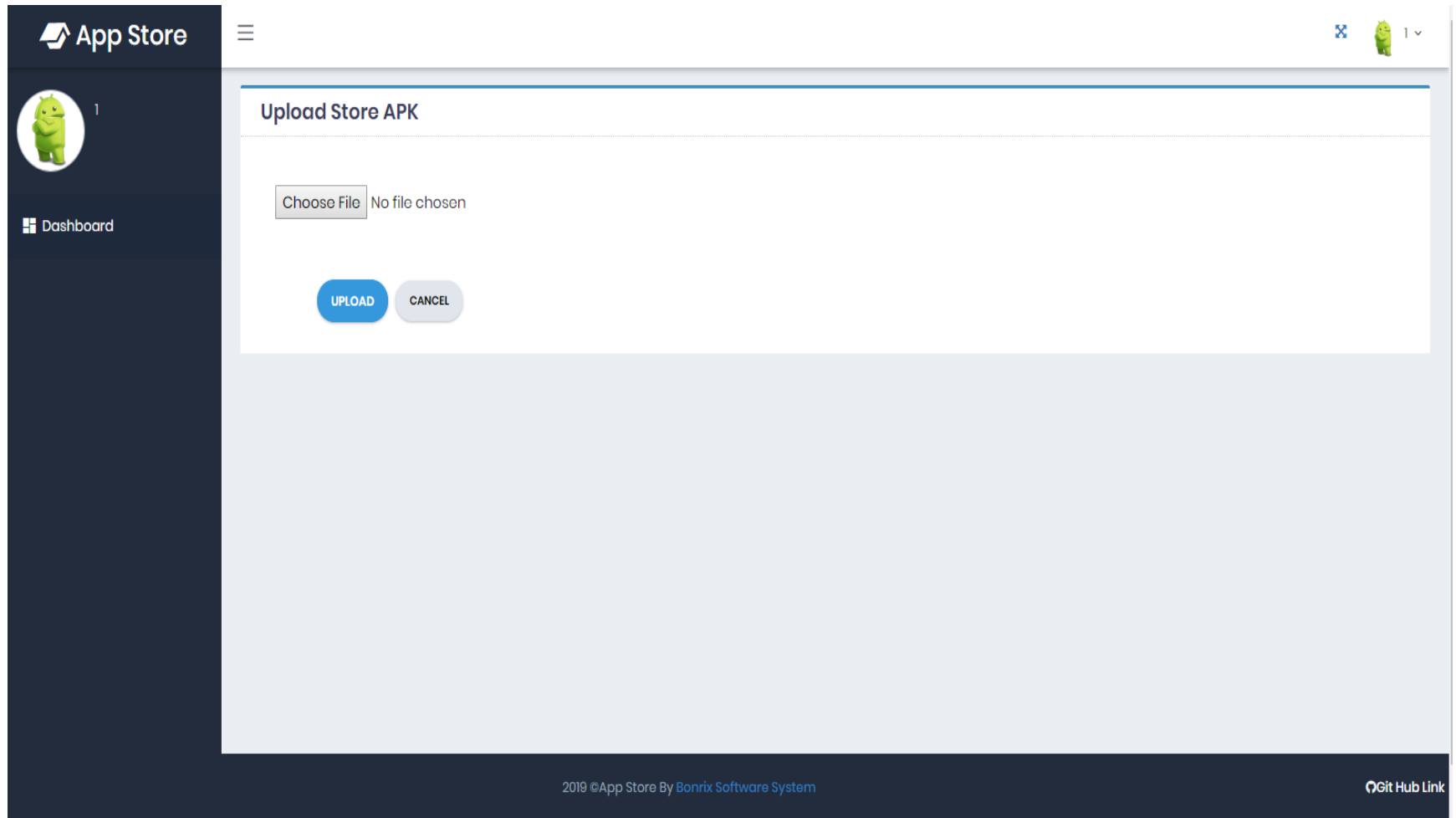
Admin get all the list of STORES with their details.

Create New Store by Admin



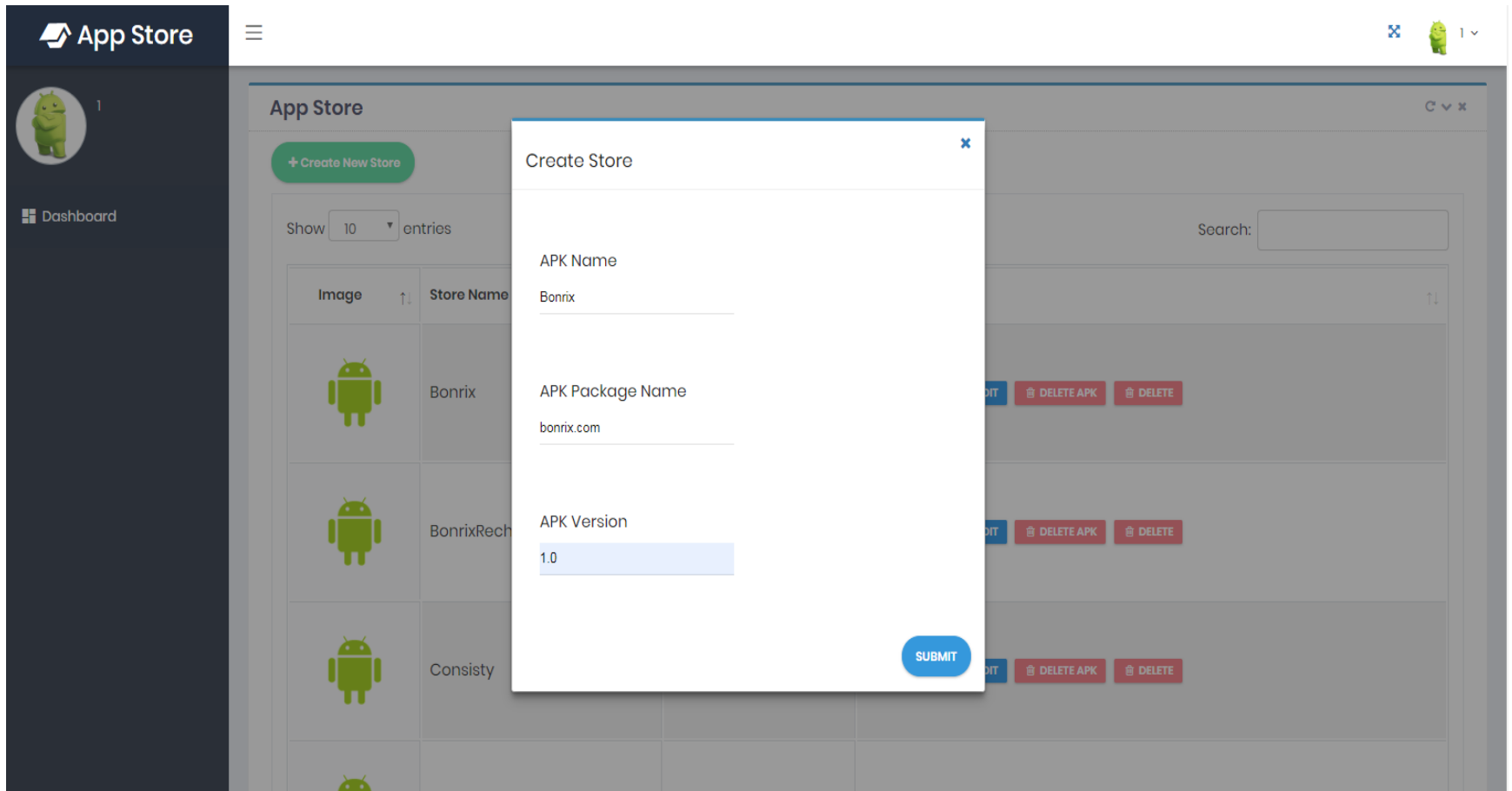
Admin can create multiple store with separate APK.

Upload APK to store by Admin



Clicking on upload button admin can upload APK to store.

Edit store APK details by Admin



Clicking on EDIT button admin can change details of store APK. Like APK name ,APK package name and APK version.

Download Store APK

The screenshot displays the 'App Store' dashboard. On the left is a dark sidebar with the 'App Store' logo and a 'Dashboard' link. The main area features a search bar and a grid of app cards. Each card includes an Android icon, the app name, a date, the number of apps, and a 'Goto App Store' link. The apps listed are Bonrix, BonrixRecharge, Consistly, Open, Oyepe, RechargeBlast, and RechargeXP. In the top right corner, there is a button with an Android icon and the text 'Download for Android' and 'Download Store APK'. A red arrow points to this button.

App Store

Search...

Q SEARCH

Login Contact Us

Download for Android
Download Store APK

Bonrix
3/7/2019
1 APPS
Goto App Store

BonrixRecharge
3/7/2019
0 APPS
Goto App Store

Consistly
3/11/2019
1 APPS
Goto App Store

Open
3/12/2019
0 APPS
Goto App Store

Oyepe
3/12/2019
0 APPS
Goto App Store

RechargeBlast
3/12/2019
1 APPS
Goto App Store

RechargeXP
3/12/2019
0 APPS
Goto App Store

www.myappstore.co.in/BonrixAppStore/Store/Home.aspx#

Clicking on right corner symbol you will get all APK in your System. .

Goto App Store

The screenshot displays the Goto App Store dashboard. On the left is a dark sidebar with the 'App Store' logo and a 'Dashboard' link. The top navigation bar includes a search bar, a 'SEARCH' button, and links for 'Login' and 'Contact Us'. The main content area features a grid of app cards, each with an Android icon, the app name, a date, the number of apps, and a 'Goto App Store' link. A red arrow points to the 'Goto App Store' link on the 'Bonrix' card.

App Name	Date	Apps Count	Action
Bonrix	3/7/2019	1 APPS	Goto App Store
BonrixRecharge	3/7/2019	0 APPS	Goto App Store
Consisty	3/11/2019	1 APPS	Goto App Store
Open	3/12/2019	0 APPS	Goto App Store
Oyepe	3/12/2019	0 APPS	Goto App Store
RechargeBlast	3/12/2019	1 APPS	Goto App Store
RechargeXP	3/12/2019	0 APPS	Goto App Store

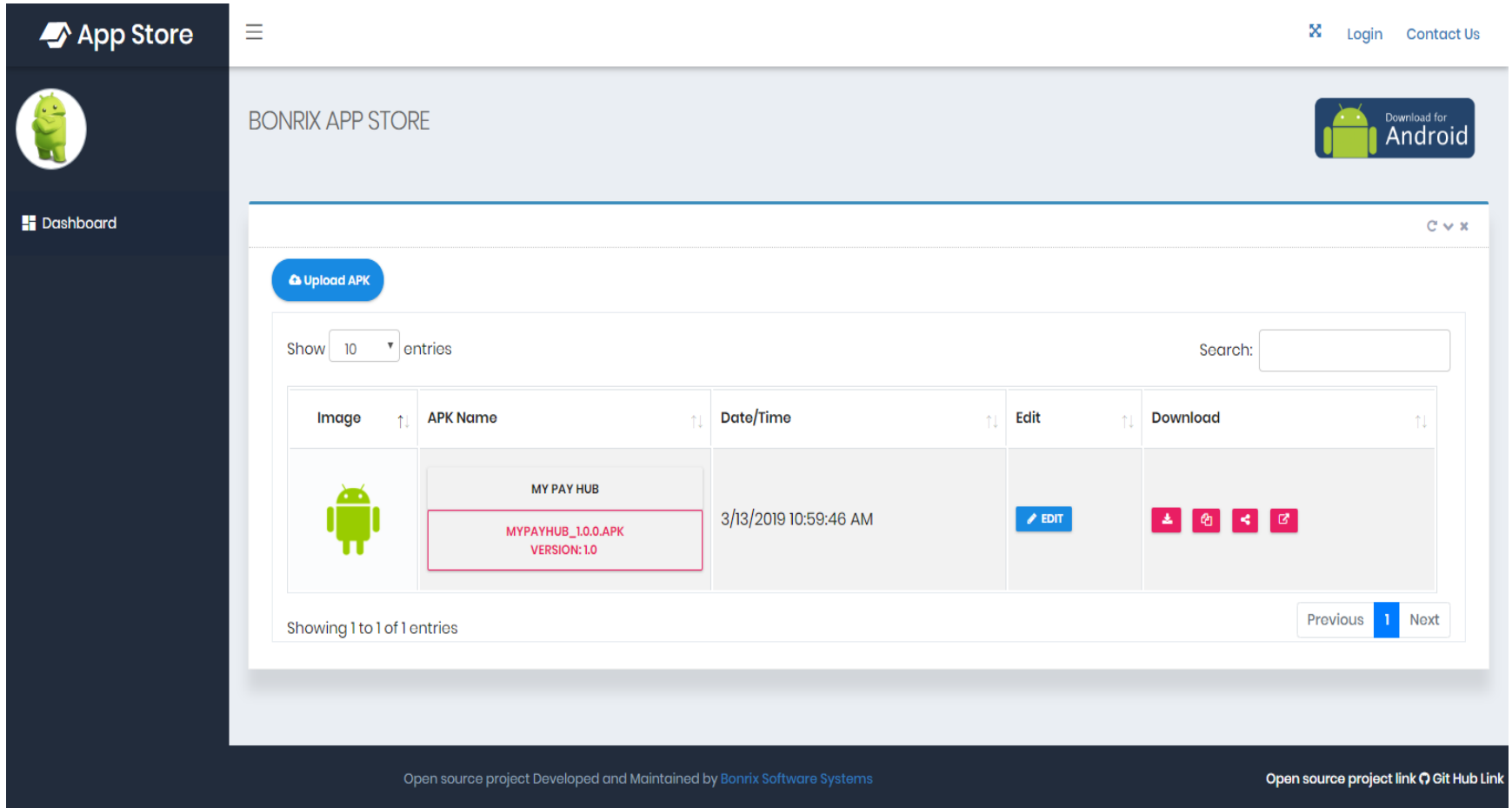
Open source project Developed and Maintained by Bonrix Software Systems

Open source project link [GitHub Link](#)

bonrix.myannstore.co.in/BonrixAppStore/ClientStore/Home.aspx

For checking your personal APK store click on 'Goto App Store' .

APK Store Main Page



The screenshot displays the Bonrix App Store's APK Store interface. On the left, a dark sidebar contains the 'App Store' logo, a hamburger menu, a circular Android icon, and a 'Dashboard' link. The main header area includes the 'BONRIX APP STORE' title, a 'Login' button, a 'Contact Us' button, and a 'Download for Android' button. The central content area features an 'Upload APK' button, a 'Show 10 entries' dropdown, and a search bar. Below these is a table with one entry for 'MY PAY HUB'. The table columns are 'Image', 'APK Name', 'Date/Time', 'Edit', and 'Download'. The entry shows an Android icon, the APK name 'MYPAYHUB_1.0.0.APK' with 'VERSION: 1.0', the date '3/13/2019 10:59:46 AM', an 'EDIT' button, and four download-related icons. At the bottom of the table area, it says 'Showing 1 to 1 of 1 entries' and includes 'Previous', '1', and 'Next' pagination links. The footer contains the text 'Open source project Developed and Maintained by Bonrix Software Systems' and a link to the 'Open source project link' on GitHub.

App Store






BONRIX APP STORE

Download for Android

Upload APK

Show 10 entries

Search:

Image	APK Name	Date/Time	Edit	Download
	MY PAY HUB MYPAYHUB_1.0.0.APK VERSION: 1.0	3/13/2019 10:59:46 AM	EDIT	   

Showing 1 to 1 of 1 entries

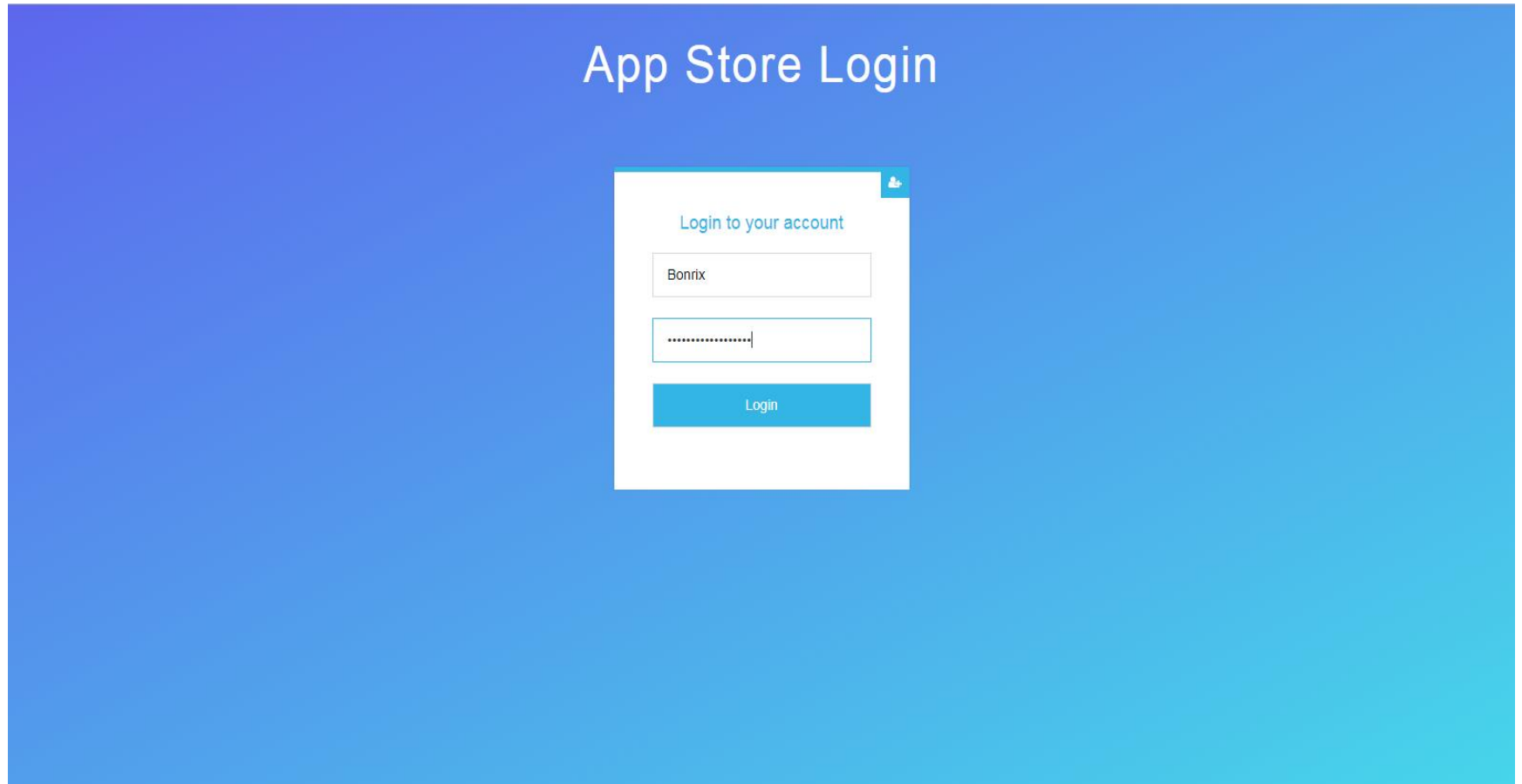
Previous 1 Next

Open source project Developed and Maintained by Bonrix Software Systems

Open source project link [Git Hub Link](#)

Any user can open APK store from bonrix app store and get list of APK.

App Store Login



Must login with store name and password for edit the
APK details.

Edit APK for particular Store

The screenshot displays the Bonrix App Store web interface. On the left, a dark sidebar contains the 'App Store' logo, a user profile for 'Bonrix', and navigation links for 'Dashboard' and 'App Store'. The main content area is titled 'BONRIX APP STORE' and features an 'Upload APK' button. Below this is a table with columns for 'Image' and 'APK Name'. A single entry is visible with an Android icon and the name 'My Pay Hub'. A modal window titled 'Edit APK Details' is open, allowing editing of the selected app. The modal contains three input fields: 'APK Name' (pre-filled with 'My Pay Hub'), 'APK Package Name' (pre-filled with 'com.mobile.shopping.muhubpay'), and 'APK Version' (pre-filled with '1.0'). A 'SUBMIT' button is at the bottom right of the modal. The background interface includes a search bar, a table with 'Edit' and 'Download' actions, and pagination controls. The footer contains links to the open-source project and GitHub.

App Store

Bonrix

BONRIX APP STORE

Upload APK

Show 10 entries

Image	APK Name
	My Pay Hub

Showing 1 to 1 of 1 entries

Edit APK Details

APK Name
My Pay Hub

APK Package Name
com.mobile.shopping.muhubpay

APK Version
1.0

SUBMIT

Search:

Edit Download

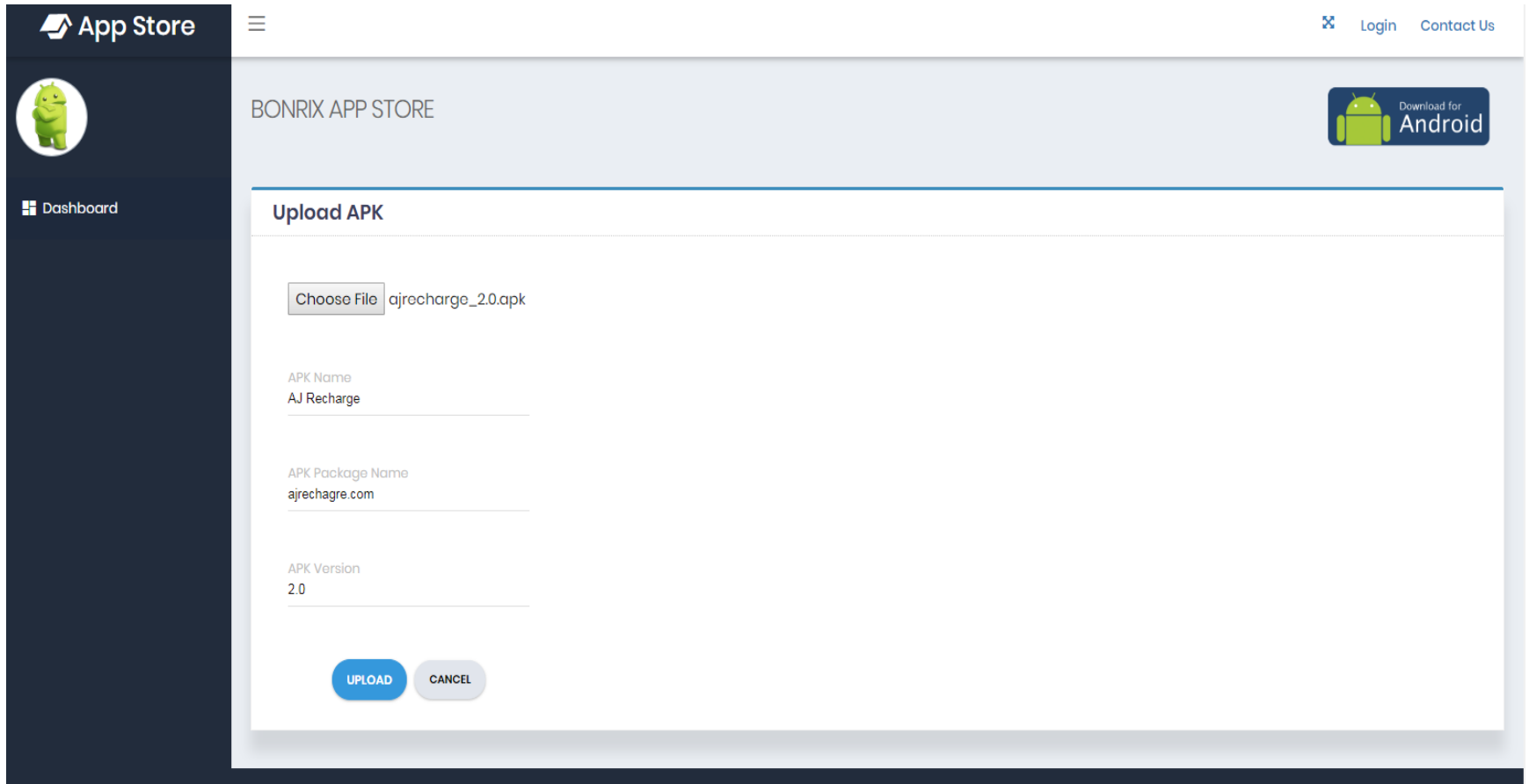
Previous 1 Next

Open source project Developed and Maintained by Bonrix Software Systems

Open source project link [Git Hub Link](#)

After store app login user can edit APK details. Like APK name, APK package and APK version.

Upload APK to store



The screenshot shows the 'BONRIX APP STORE' interface. On the left is a dark sidebar with the 'App Store' logo and a 'Dashboard' link. The main area is titled 'BONRIX APP STORE' and contains a 'Download for Android' button. The 'Upload APK' section has a 'Choose File' button next to the filename 'ajrecharge_2.0.apk'. Below this are input fields for 'APK Name' (filled with 'AJ Recharge'), 'APK Package Name' (filled with 'ajrechagre.com'), and 'APK Version' (filled with '2.0'). At the bottom are 'UPLOAD' and 'CANCEL' buttons.

App Store

BONRIX APP STORE

Download for Android

Upload APK

Choose File ajrecharge_2.0.apk

APK Name
AJ Recharge

APK Package Name
ajrechagre.com

APK Version
2.0

UPLOAD CANCEL

Upload your APK to store you have to Click on choose file and select APK; fill details according to APK.

Share APK Link from Store

The screenshot displays the Bonrix App Store interface. A modal window titled 'Share Link' is open, showing five social media sharing icons: Facebook, Twitter, Google+, Email, and WhatsApp. The background interface includes a sidebar with 'Dashboard' and 'App Store' links, a top navigation bar with the 'App Store' logo and 'Bonrix' user profile, and a main content area titled 'BONRIX APP STORE'. The main area features an 'Upload APK' button, a search bar, and a table of APK entries. The table has columns for 'Image', 'APK Name', 'Date/Time', 'Edit', and 'Download'. One entry is visible: 'MY PAY HUB' with version 'MYPAYHUB_1.0.0.APK VERSION:1.0' and a date of '3/13/2019 10:59:46 AM'. The 'Download' column for this entry contains four icons: a download icon, a share icon, a link icon, and a QR code icon. The footer of the interface includes the text 'Open source project Developed and Maintained by Bonrix Software Systems' and 'Open source project link Git Hub Link'.

Image	APK Name	Date/Time	Edit	Download
	MY PAY HUB MYPAYHUB_1.0.0.APK VERSION:1.0	3/13/2019 10:59:46 AM	EDIT	

Any user can share APK link to others via Facebook, Twitter, Gmail , Google and WhatsApp.

Send APK Link Via SMS

The screenshot displays the Bonrix App Store web interface. A modal window titled "Send APK Link via Sms" is open in the center. It contains a label "Mobile Number" above a text input field with the value "+919426045500". A blue "SUBMIT" button is located at the bottom right of the modal. The background interface includes a dark sidebar with "App Store" and "Dashboard" links, a top navigation bar with "Bonrix" and "Contact Us" links, and a main content area titled "BONRIX APP STORE". The main area features an "Upload APK" button, a search bar, and a table of app entries. The table has columns for "Image", "APK Name", "Date/Time", "Edit", and "Download". One entry is visible with the name "MY PAY HUB" and version "MYPAYHUB_1.0.0.APK VERSION: 1.0". The footer contains links to the open source project and GitHub.

App Store

Bonrix

BONRIX APP STORE

Send APK Link via Sms

Mobile Number

+919426045500

SUBMIT

Upload APK

Show 10 entries

Search:

Image	APK Name	Date/Time	Edit	Download
	MY PAY HUB MYPAYHUB_1.0.0.APK VERSION: 1.0	3/13/2019 10:59:46 AM	EDIT	Download

Showing 1 to 1 of 1 entries

Previous 1 Next

Open source project Developed and Maintained by Bonrix Software Systems

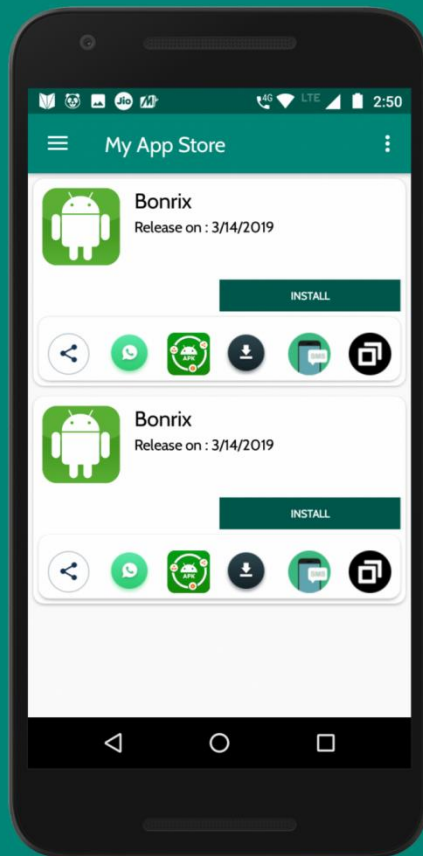
Open source project link [Git Hub Link](#)

Any user can send APK link to others via SMS to mobile number.


AndroidAppStore-APK

Android App Store APK is open source project - It is an Android App that can download other android app listed on Web based App Store. So there is an App Store where number of Android APK have been already Uploaded. This Android app Download those APK selectively and install it in handset.


Your Own Brand Name App Store
Where All Your Brand Apps
Listed In This Store
And Free To Download.




Easily Install, Share and Download Apk.
You Can Also Send APK Download
Url In Text Message As Well As In WhatsApp



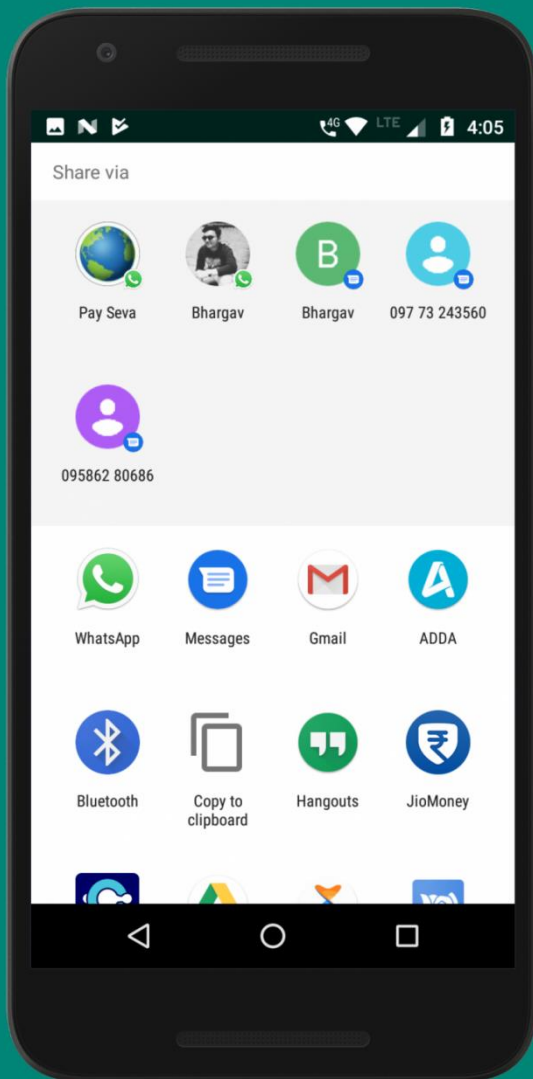
Manage Diffrent Diffrent Apps Stores



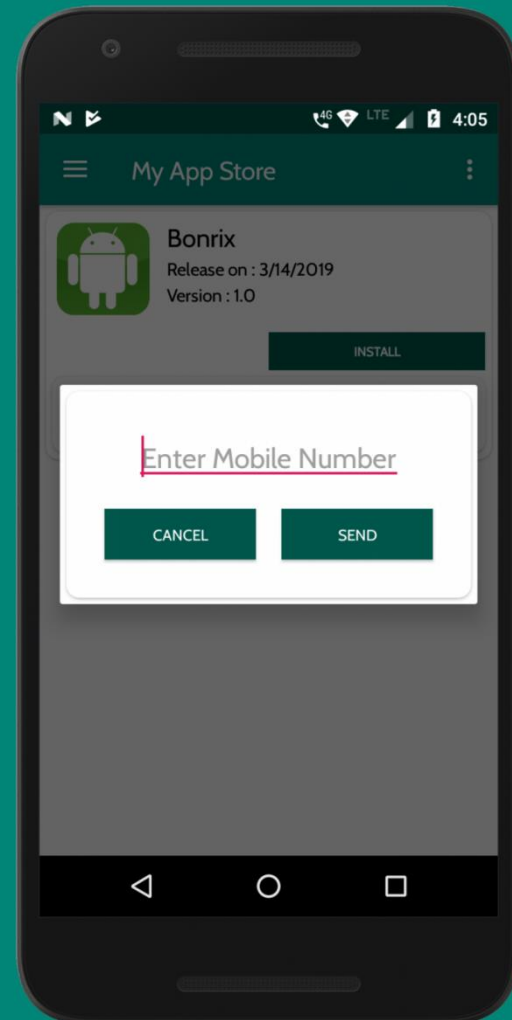
Create Your Own Brand Apps Stores



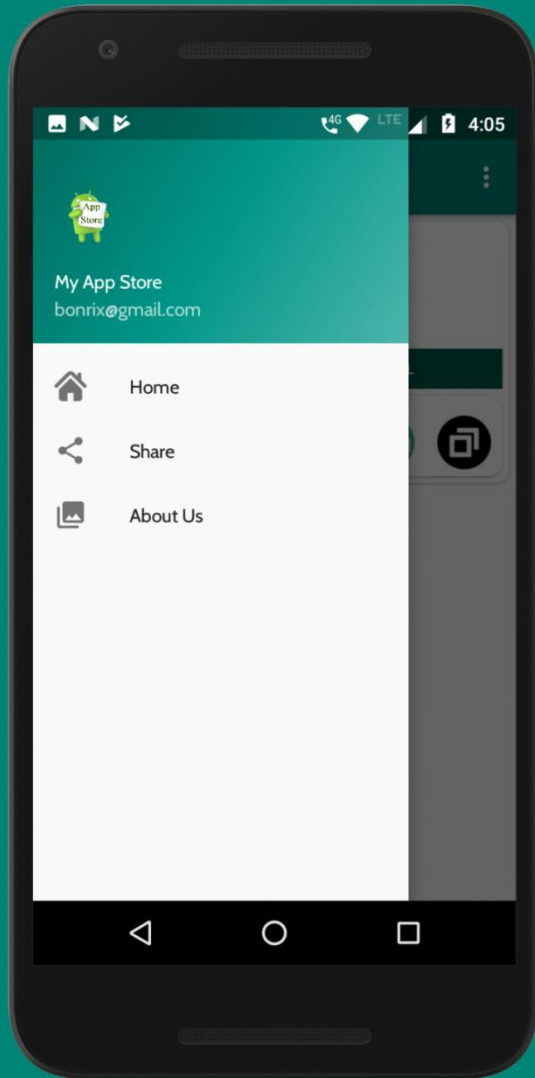
Easy To Share APK Download URL



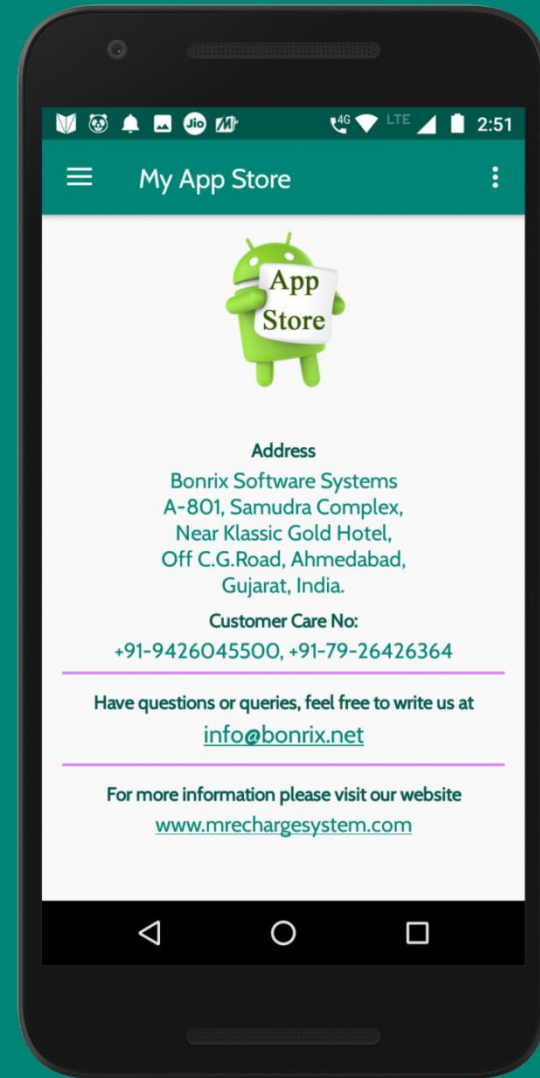
Easy To Share APK Download URL In Text Message




Easy To Navigate All Optio



About Store Information





GitHub Links

GitHub link for
Android project

<https://github.com/open-source-app-store/AndroidAppStore-APK>

GitHub link for
Website project

<https://github.com/open-source-app-store/AndroidAppStore>



Rechargesystem.bonrix.in



Beacon.Bonrix.in



gpstracker.bonrix.in



android.bonrix.net



pay.bonrix.in



crm.bonrix.in



salescloud.bonrix.in



myshoppingcart.bonrix.in



gpstracker.in



smsviamobile.com



mautodialer.com



LiveQuotes.co.in



mvoicecall.com



epartnerchannel.com



smsviasmpp.com



smpp2smpp.com



mandroidpos.com



callcentersoftware.co.in



tablepos.in



mconfcall.in



gpstracking.co.in



MRechargeSystem.com



mysalescloud.in



HighspeedSMS.com



DNDScrub.com



RechargeGRID.in



TwitterToolbox.in



GPSEmployeeTracking.in



BONRix

SOFTWARE SYSTEMS

Where Ideas Map to Reality

www.bonrix.in

www.bonrix.co.in

www.bonrix.net

Thank You !