

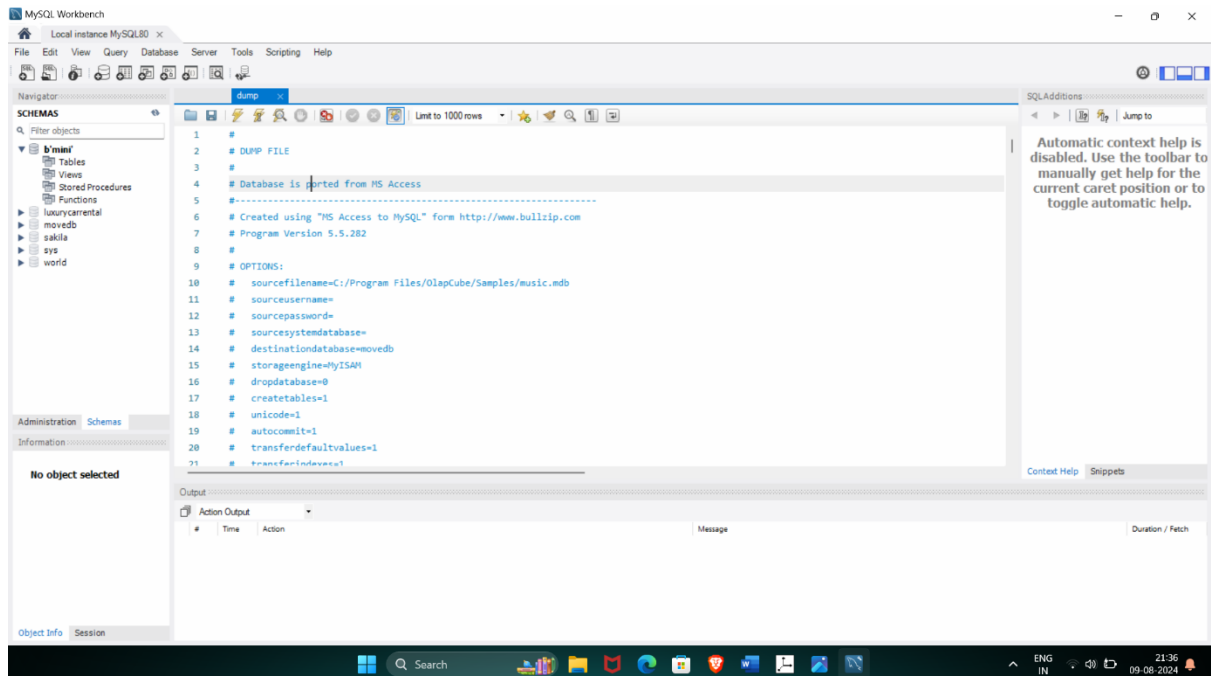
Name :- Om Argade

Prn no :- 1032230472

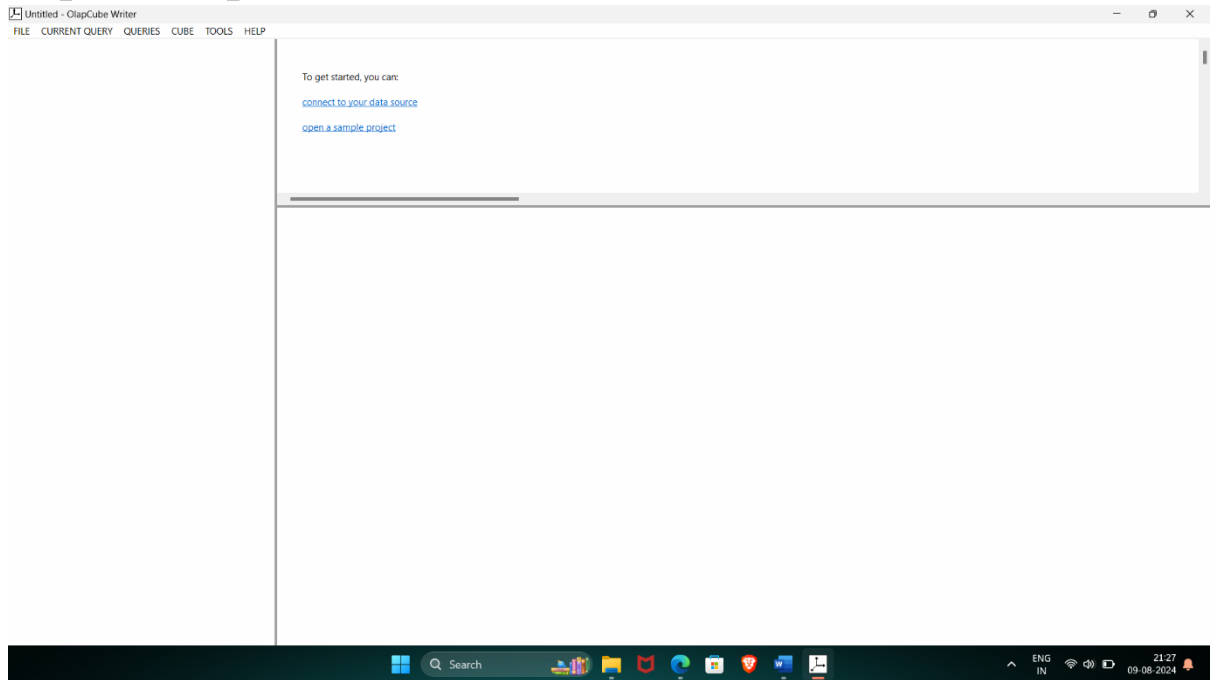
Sr no. 62

Installed previously:- MySql Workbench, Olapcube,  
Dump.sql file.

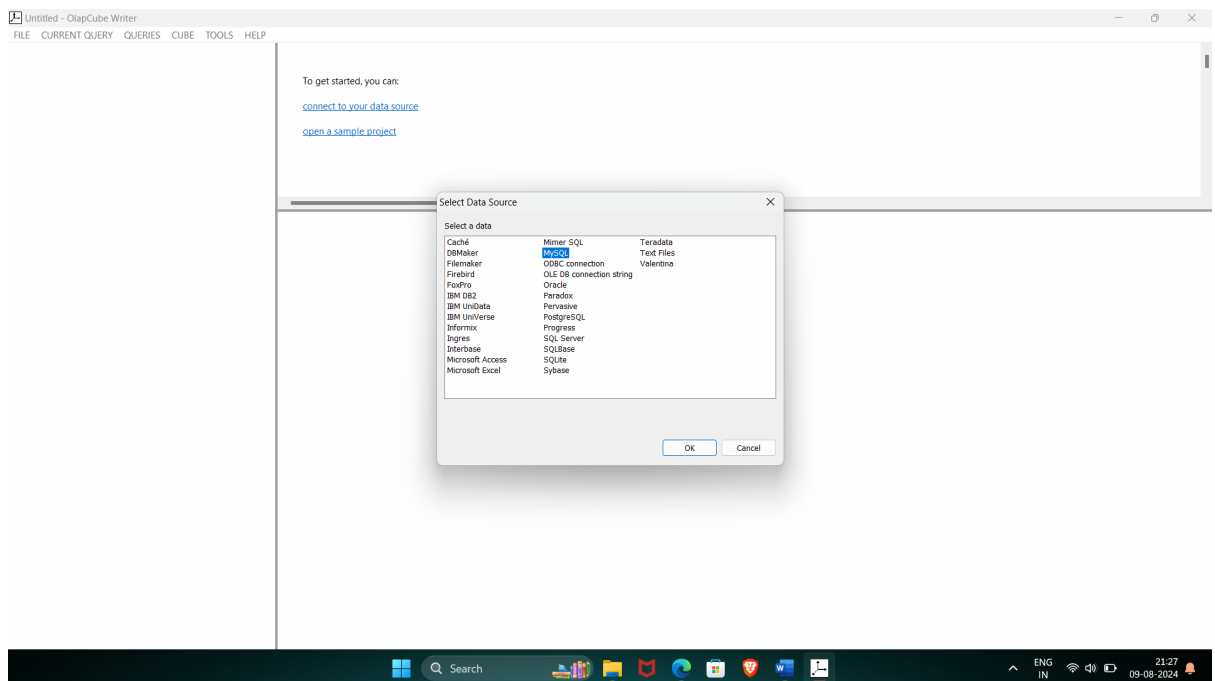
1) Imported dump.sql file in MySql Workbench.



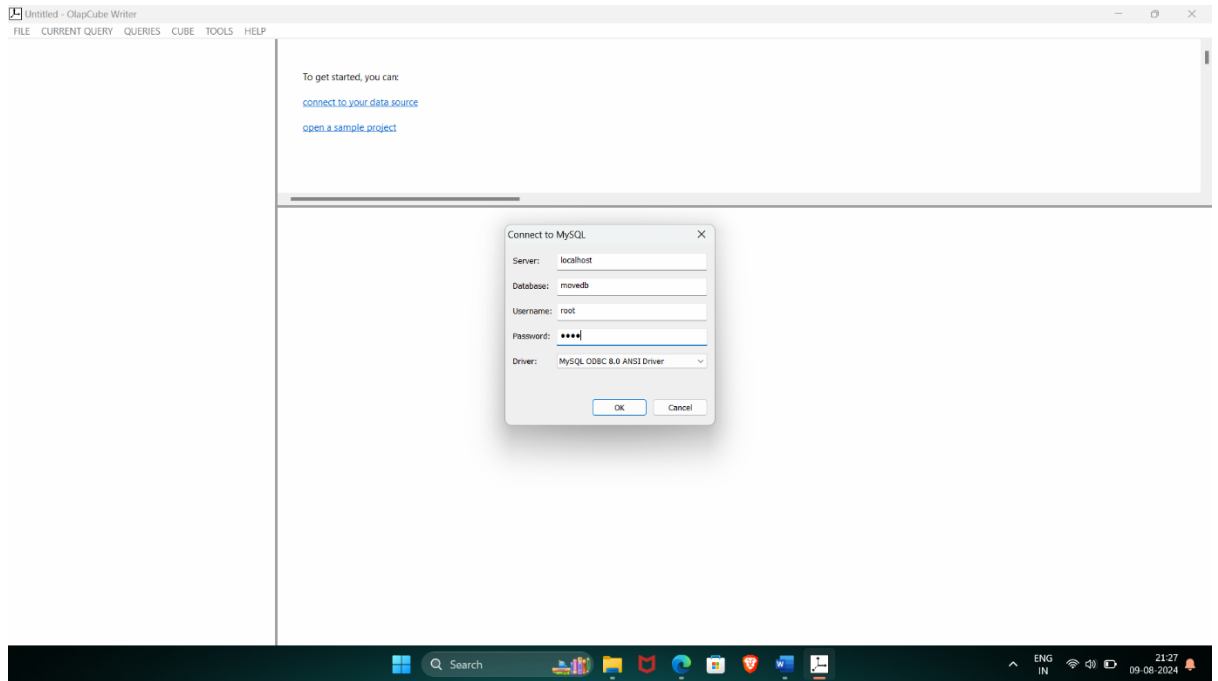
## 2) Open OlapCube



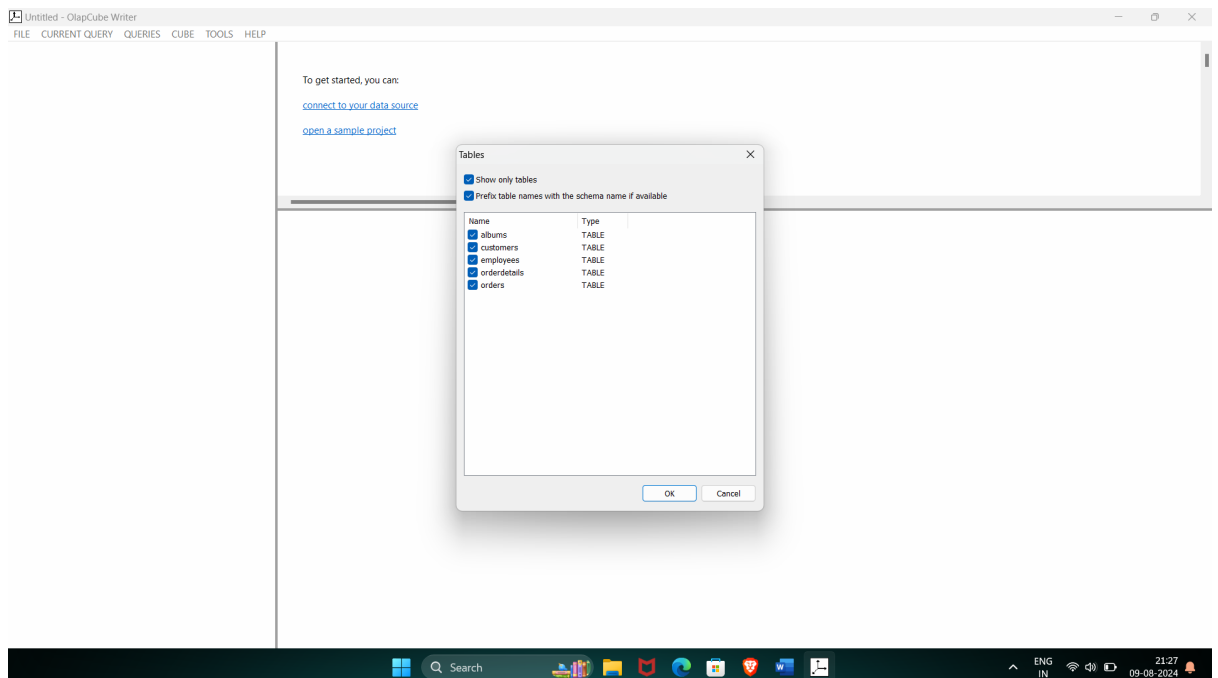
## 3) Connect to your data source and click MySQL.



## 4) Enter username and password



## 5) Click and check all the tables present inside.



6) Wait for sometime and the process is done.

Untitled - OlapCube Writer

FILE CURRENT QUERY QUERIES CUBE TOOLS HELP

[build cube](#) [open cube](#) [open in Excel](#) [filters](#) [add more tables](#) [new relationship](#) [refresh database](#)

**cube:Untitled**

- Dimensions
- Measures
- Calculated Members

albums	customers	employees	orderdetails	orders
AlbumID	CustomerID	EmployeeID	OrderID	OrderID
AlbumName	CustomerName	LastName	AlbumID	CustomerID
Artist	RegionCode	FirstName	UnitPrice	EmployeeID
LabelName	Country	Title	Quantity	OrderDate
CategoryName		ReportsTo		
UnitPrice				
ReleaseDate				

Preview of **orders** ☒ [build cube](#) [open cube](#) [open in Excel](#) [refresh](#) [hide data](#) [show/hide columns](#) [remove table](#) [rename table](#) [change table](#)

OrderID	CustomerID	EmployeeID	OrderDate
2193	1537	1	22-05-2010
8696	1358	3	21-10-2005
12677	4152	3	09-08-2010
27424	3956	1	17-02-2006
28246	2466	9	18-07-2006
28872	1238	7	12-06-2004
31155	1199	6	20-04-2006
34457	3723	4	04-11-2009
39964	688	6	22-07-2007
41848	3405	9	26-07-2010
43499	2509	9	18-07-2005
48404	408	4	05-03-2009
60987	3101	3	07-11-2010
65690	3493	6	28-03-2004
67514	2628	6	01-08-2010
72848	3878	7	07-09-2010
74553	164	9	09-01-2009
90473	624	9	01-07-2007
97143	2708	1	22-12-2005
108605	1926	1	19-12-2007
120025	3815	9	18-12-2008
120311	294	6	10-08-2006
130271	733	6	02-07-2006
131618	1420	7	29-06-2007
138980	3626	1	05-07-2009

Windows Search Taskbar: ENG IN 12:34 08-08-2024