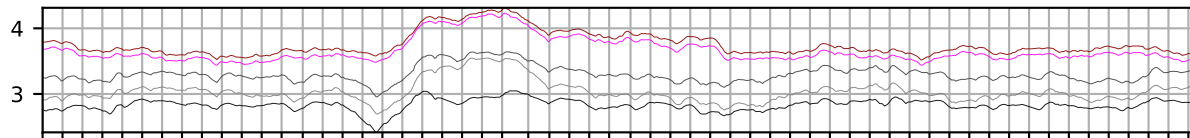
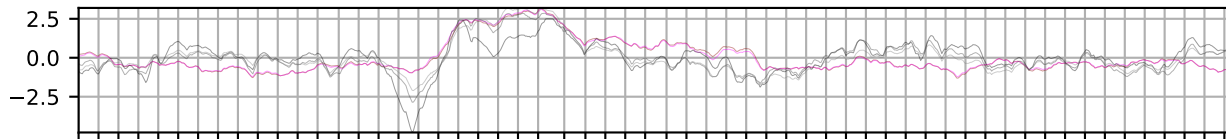


40.0kb Largest Differences across HFFc6 and G401 Chr2

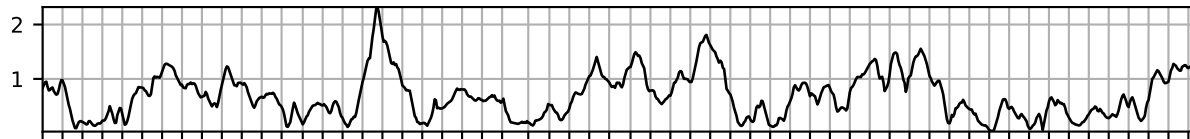
raw S



z-scores S



Euclidean distance between average z-scores of S over HFFc6 and G401

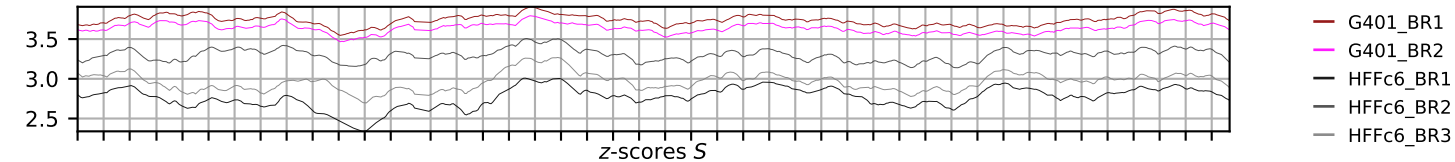


- G401_BR1
- G401_BR2
- HFFc6_BR1
- HFFc6_BR2
- HFFc6_BR3

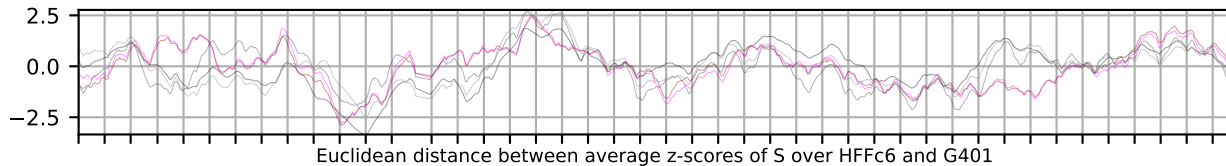
0-20000000
3840000-23840000
7680000-27680000
11520000-31520000
15360000-35360000
1920000-39200000
23040000-43040000
26880000-46880000
30720000-50960000
34560000-54800000
38400000-58640000
42240000-62480000
46080000-66320000
50160000-70160000
54000000-74000000
57840000-77840000
61680000-81680000
65520000-85520000
69360000-89600000
73200000-94600000
77040000-98520000
80880000-102360000
84720000-106200000
88600000-110200000
93640000-114160000
97720000-118000000
101560000-121840000
105400000-125680000
109240000-129520000
113360000-133400000
117200000-137240000
121040000-141080000
124880000-144920000
128720000-148760000
132600000-152600000
136440000-156440000
140280000-160280000
144120000-164120000
147960000-167960000
151800000-171800000
155640000-175640000
159480000-179480000
163320000-183320000
167160000-187160000
171000000-191000000
174840000-194840000
178680000-198680000
182520000-202520000
186360000-206360000
190200000-210200000
194040000-214040000
197880000-217880000
201720000-221720000
205560000-225560000
209400000-229400000
213240000-233240000
217080000-237080000
220920000-240920000

40.0kb Largest Differences across HFFc6 and G401 Chr4

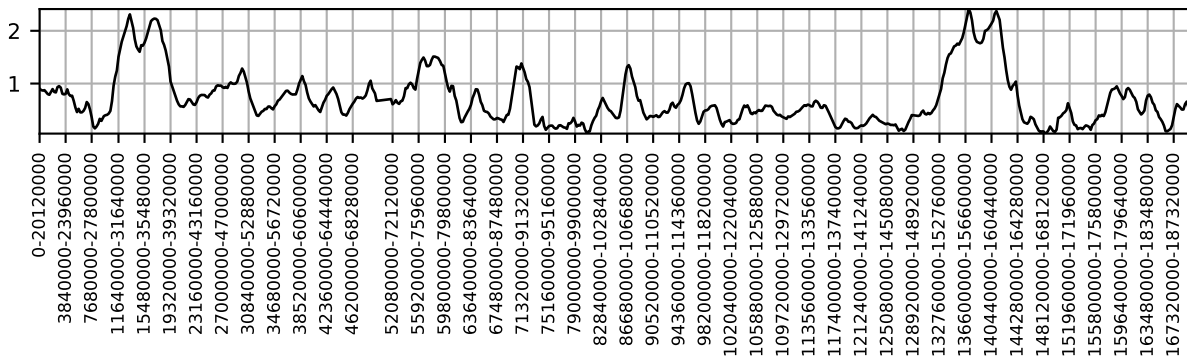
raw S



z-scores S

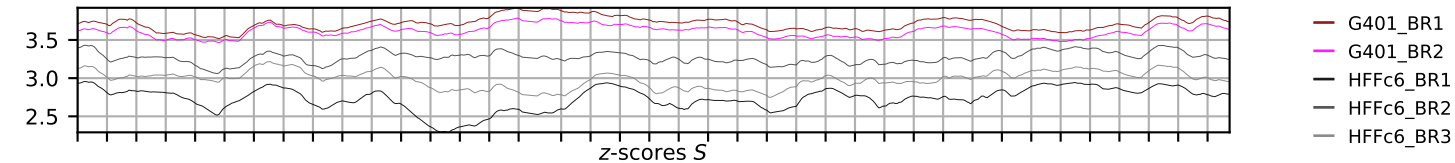


Euclidean distance between average z-scores of S over HFFc6 and G401

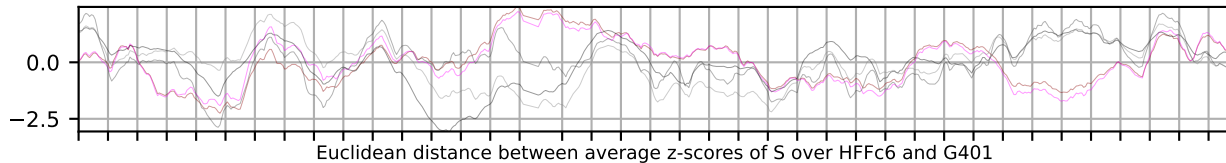


40.0kb Largest Differences across HFFc6 and G401 Chr6

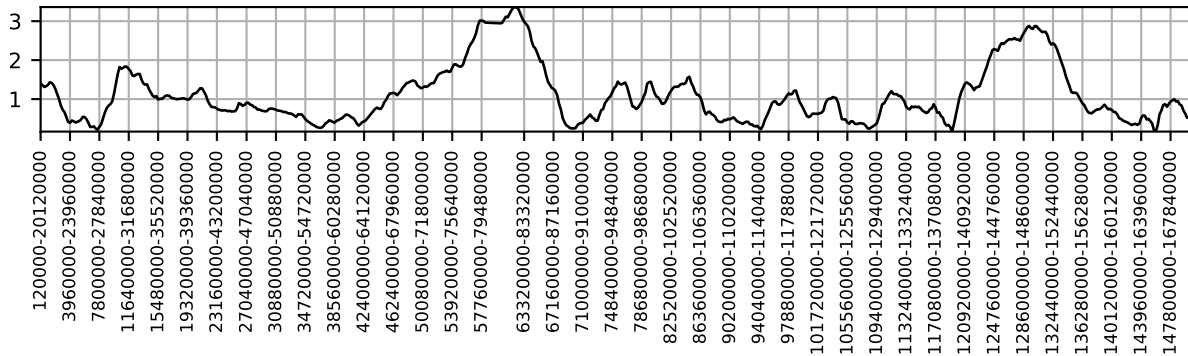
raw S



z-scores S

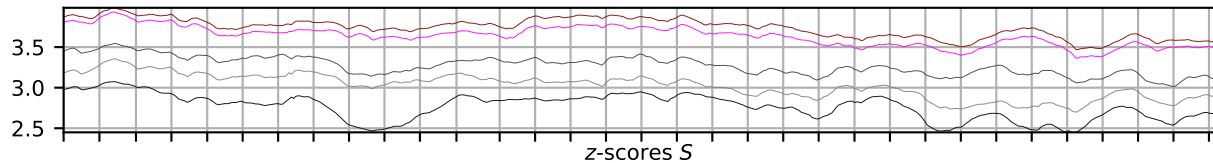


Euclidean distance between average z-scores of S over HFFc6 and G401

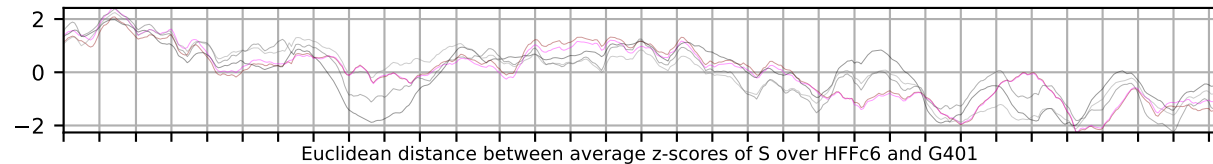


40.0kb Largest Differences across HFFc6 and G401 Chr8

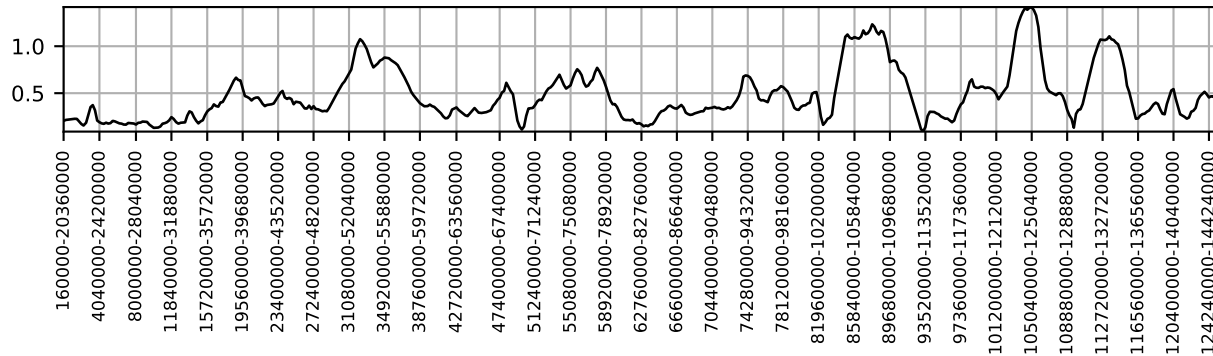
raw S



z-scores S

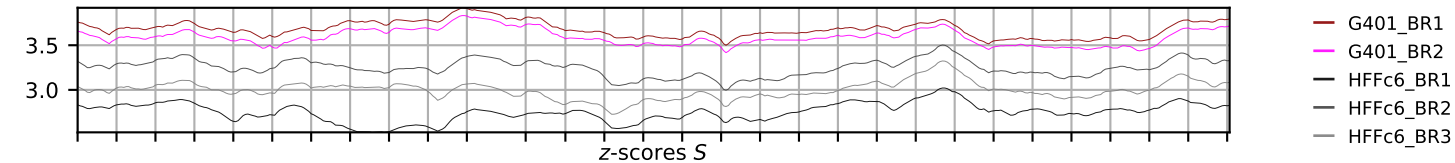


Euclidean distance between average z-scores of S over HFFc6 and G401

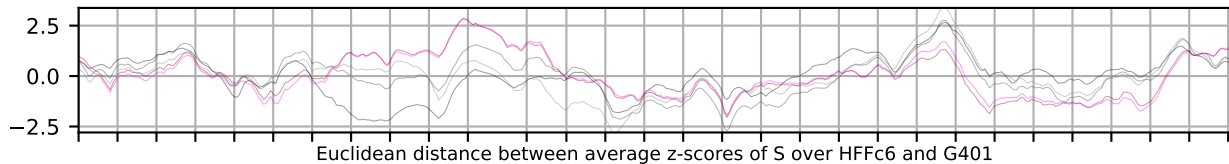


40.0kb Largest Differences across HFFc6 and G401 Chr10

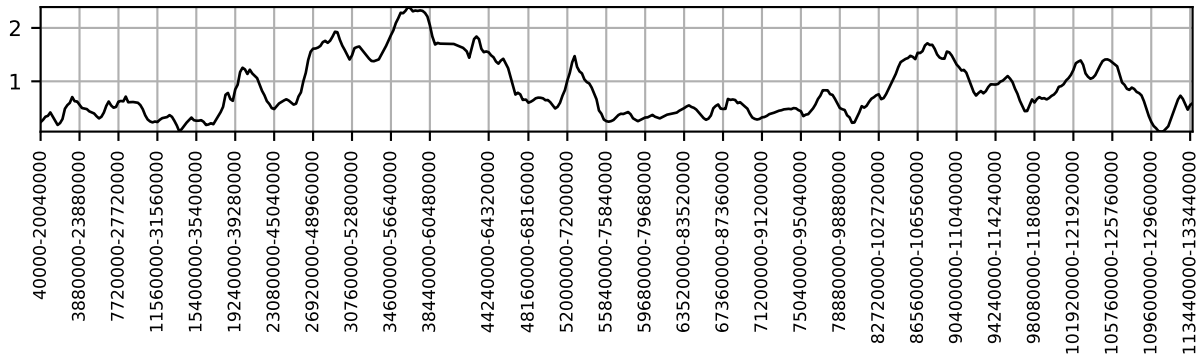
raw S



z-scores S

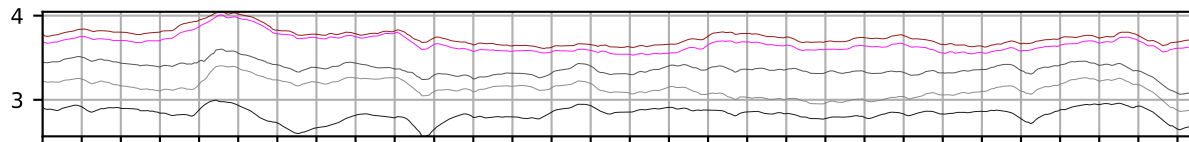


Euclidean distance between average z-scores of S over HFFc6 and G401

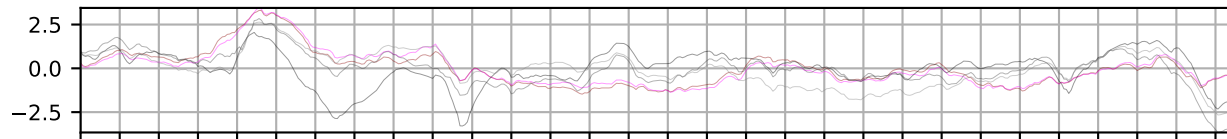


40.0kb Largest Differences across HFFc6 and G401 Chr12

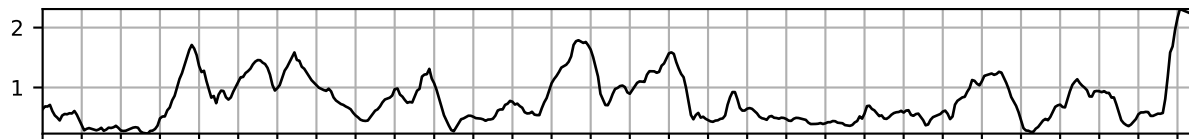
raw S



z-scores S



Euclidean distance between average z-scores of S over HFFc6 and G401

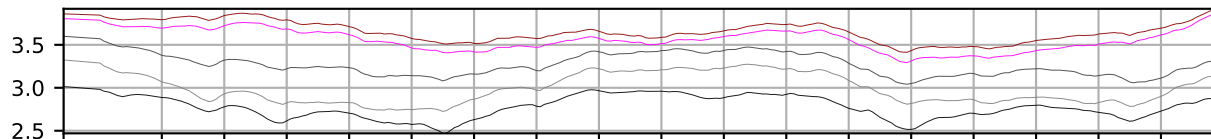


G401_BR1
G401_BR2
HFFc6_BR1
HFFc6_BR2
HFFc6_BR3

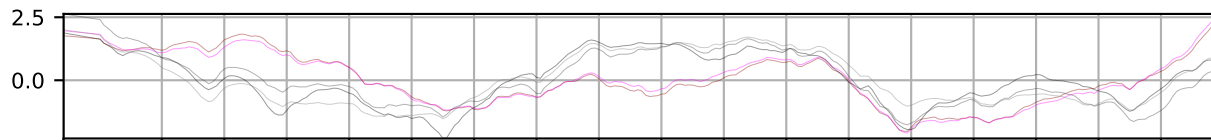
0-20000000
3840000-23840000
7680000-27680000
11520000-31520000
15360000-35400000
19200000-39240000
23040000-43080000
26880000-46920000
30720000-50760000
34560000-54600000
38440000-58440000
42280000-62280000
46120000-66120000
49960000-69960000
53800000-73800000
57640000-77640000
61480000-81480000
65320000-85320000
69160000-89160000
73000000-93000000
76840000-96840000
80680000-100680000
84520000-104520000
88360000-108360000
92200000-112200000
96040000-116040000
99880000-119880000
103720000-123720000
107560000-127560000
111400000-131400000

40.0kb Largest Differences across HFFc6 and G401 Chr14

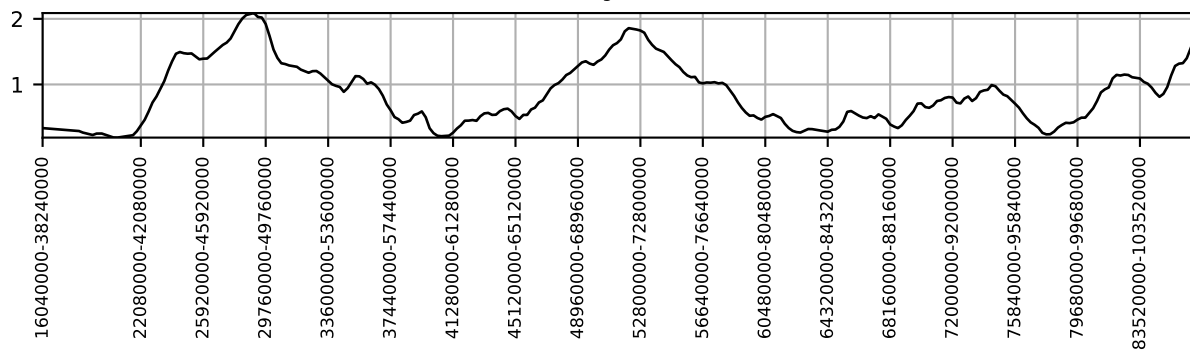
raw S



z-scores S

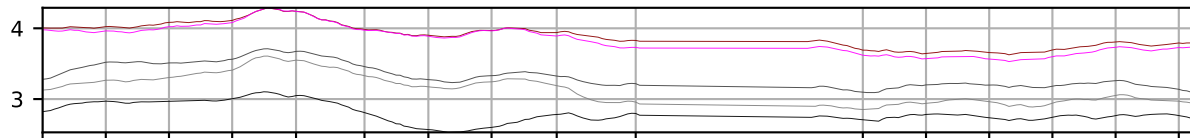


Euclidean distance between average z-scores of S over HFFc6 and G401

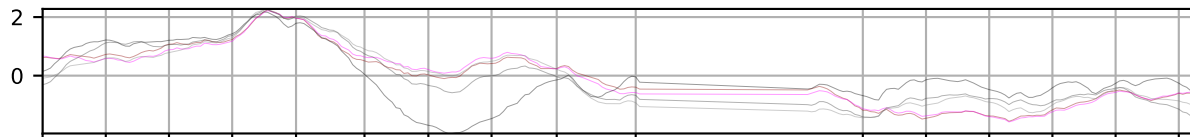


40.0kb Largest Differences across HFFc6 and G401 Chr16

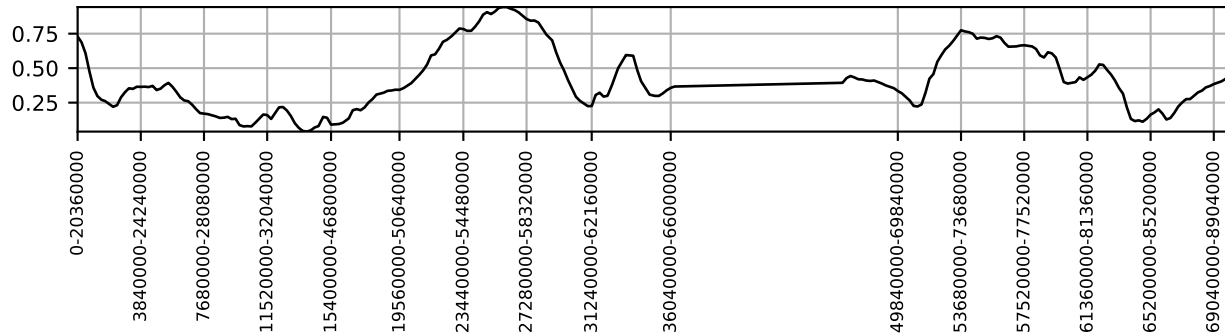
raw S



z-scores S

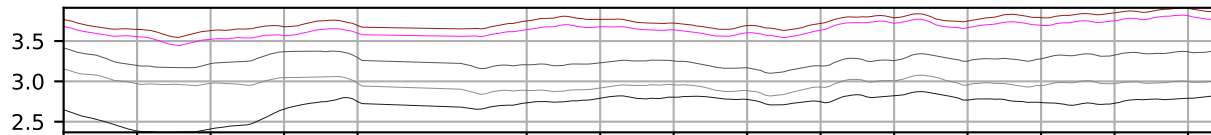


Euclidean distance between average z-scores of S over HFFc6 and G401

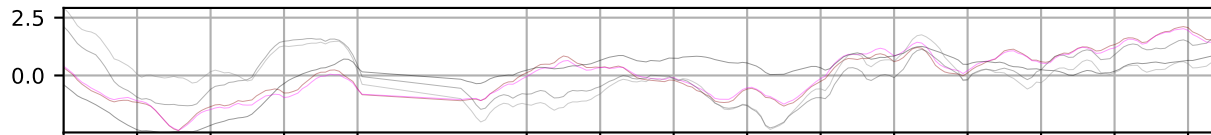


40.0kb Largest Differences across HFFc6 and G401 Chr18

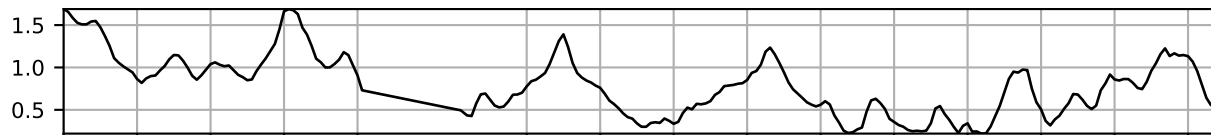
raw S



z-scores S



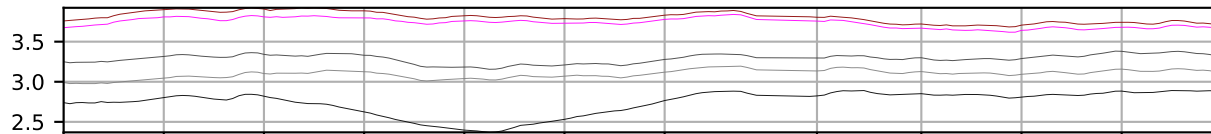
Euclidean distance between average z-scores of S over HFFc6 and G401



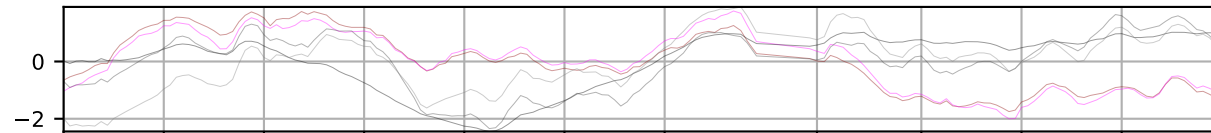
- G401_BR1
- G401_BR2
- HFFc6_BR1
- HFFc6_BR2
- HFFc6_BR3

40.0kb Largest Differences across HFFc6 and G401 Chr20

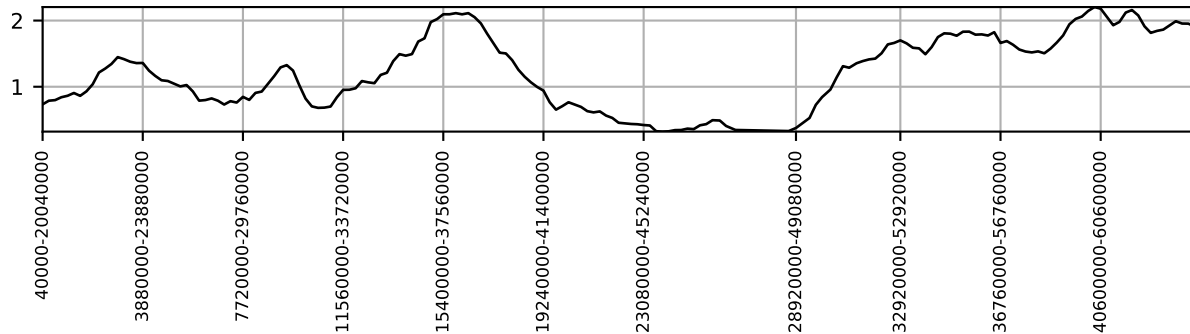
raw S



z-scores S




Euclidean distance between average z-scores of S over HFFc6 and G401

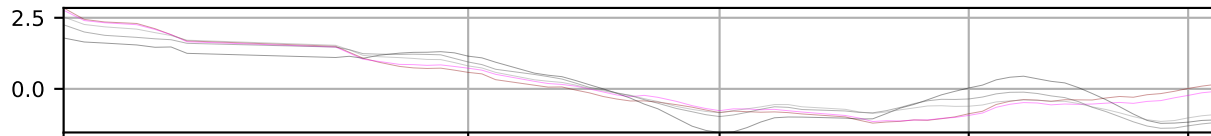


40.0kb Largest Differences across HFFc6 and G401 Chr22

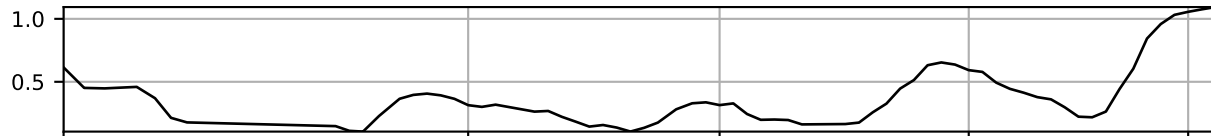
raw S



z-scores S



Euclidean distance between average z-scores of S over HFFc6 and G401



- G401_BR1
- G401_BR2
- HFFc6_BR1
- HFFc6_BR2
- HFFc6_BR3

10640000-34960000

17720000-38800000

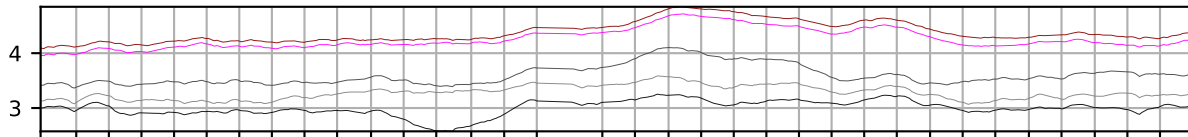
22120000-42640000

26480000-46480000

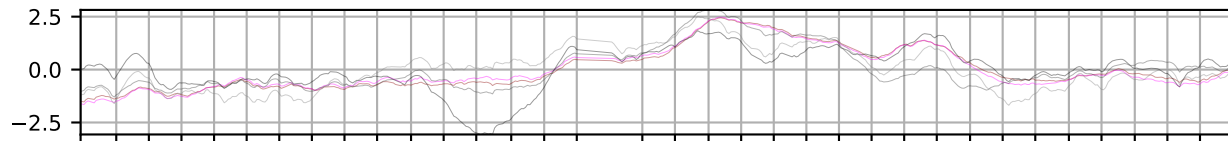
30320000-50320000

40.0kb Largest Differences across HFFc6 and G401 ChrX

raw S



z-scores S



Euclidean distance between average z-scores of S over HFFc6 and G401

