


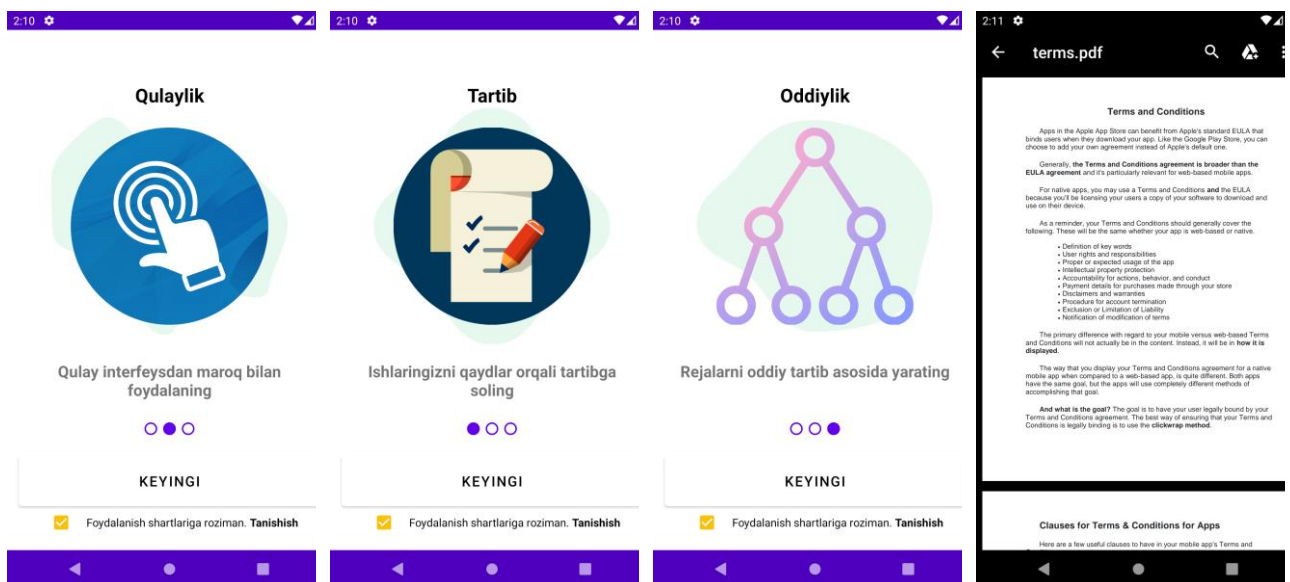
Tasks Manager uchun foydalanish yo'riqnomasi

SPLASH OYNASI:



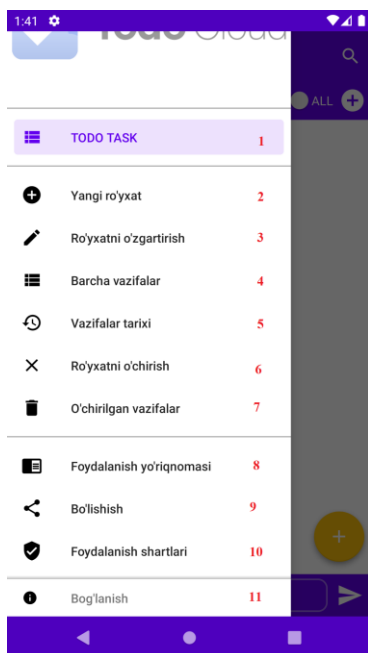
Splash oyna dastur har safar ishga tushirilganda birinchi bo'lib ishlaydi.

INTO OYNASI:




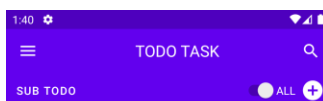
Bu dasturning into oynasi. Ushbu oyna dastur faqat birinchi marotaba ishga tushirilganda ko'rinadi. Dastur qulayliklari bu oynada aks ettiriladi. Foydalanuvchi Foydalanish shartlariga ham shu oyna orqali tanishib rozilik bildiradi.

BO'LIMLARNING QISQACHA TAVSIFI:



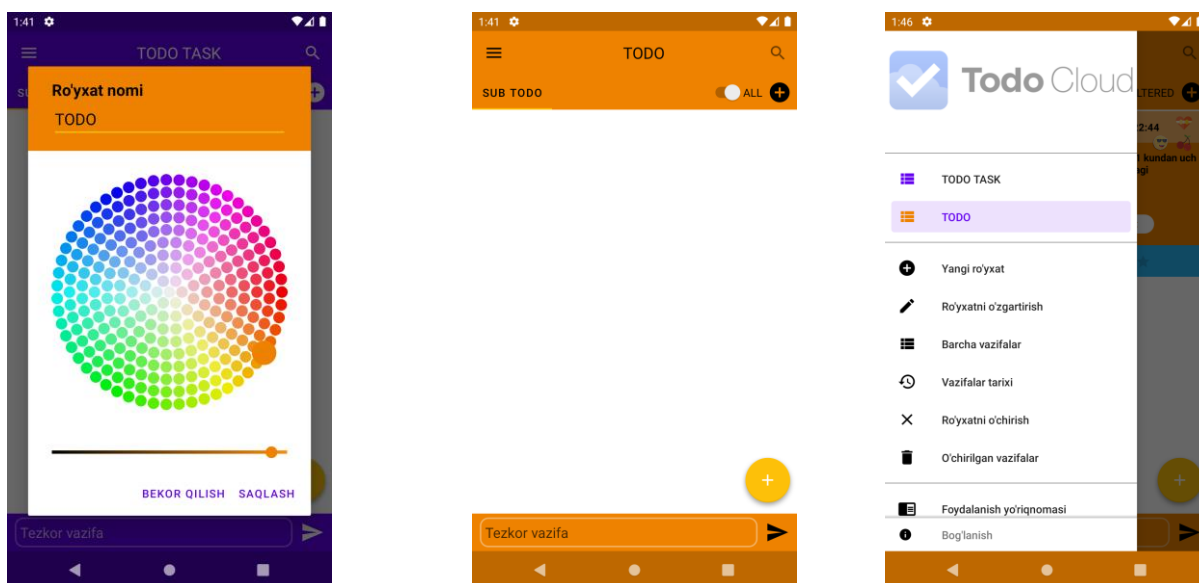
1. Vazifalar ro'yxati. Bu yerdan mavjud ro'yxatlarni tanlashingiz mumkin.
2. Yangi ro'yxat qo'shish.
3. Tanlangan ro'yxatni o'zgartirish.
4. Barcha vazifalarni tur asosida ko'rish.
5. Vazifalar tarixi.
6. Tanlangan ro'yxatni o'chirish. Bunda ro'yxatga tegishli barcha qaydlar o'chiriladi.
7. O'chirilgan vazifalar.
8. Foydalanish yo'riqnomasi bilan tanishish.
9. Dasturni bo'lishish
10. Foydalanish shartlari bilan tanishish.
11. Dasturchilar bilan bog'lanish

ASOSIY ISH OYNASI:



Bu oynada vazifalar boshqaruvi amalga oshiriladi.

RO'YXAT QO'SHISH:



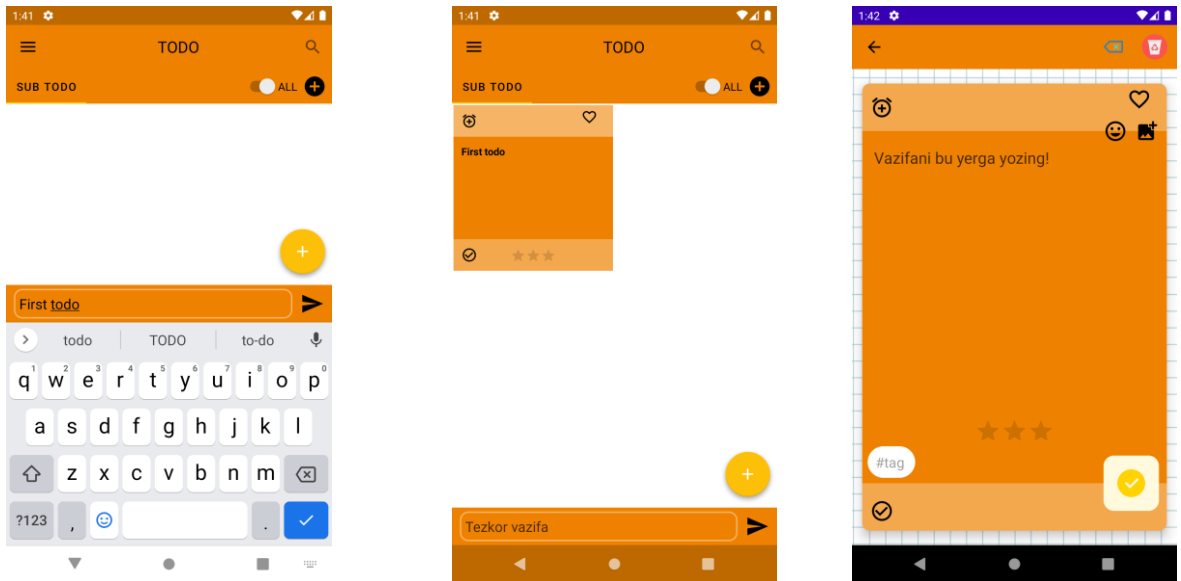
Bu bo'limda yangi ro'yxat yaratiladi.

ASOSIY OYNA TAFSILOTLARI:

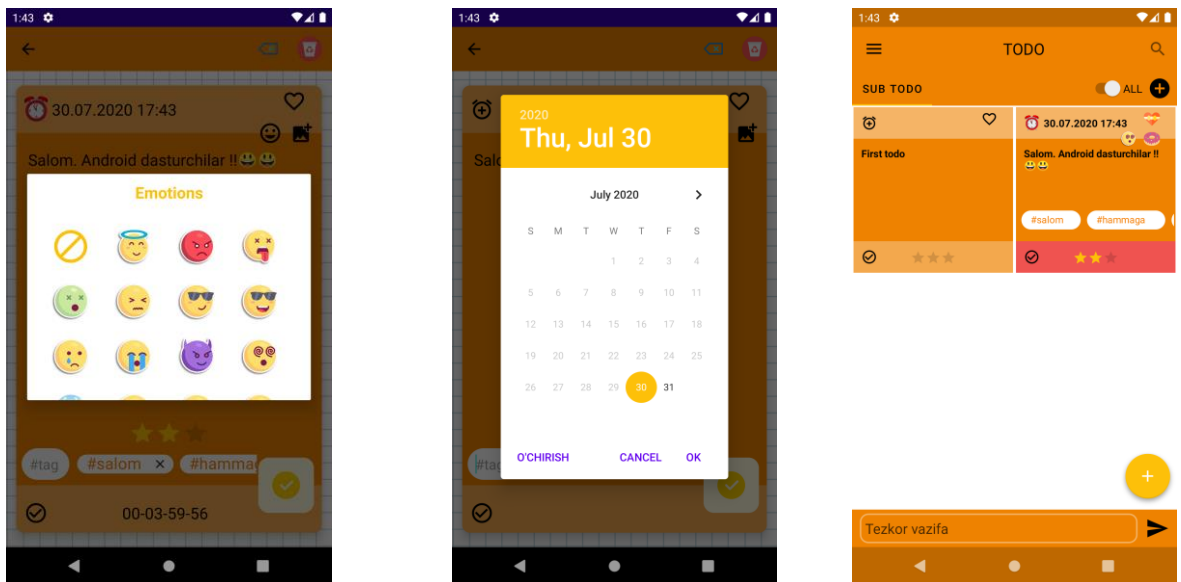


1. Menu ga o'tish.
2. Ro'yxat nomi.
3. Ro'yxatning tanlangan ichki ro'yxati bo'ylab qidruv.
4. Ichki ro'yxatlar.
5. Ichki ro'yxatlarni vaqt belgilanganligi bo'yicha tartiblash.
6. Ichki ro'yxat qo'shish.
7. Vazifa qo'shish.
8. Tezkor vazifa qo'shish. Bunda vazifa faqat kiritilgan xabar bilan yaraladi.
9. Tezkor vazifa qo'shish.

VAZIFA QO'SHISH:

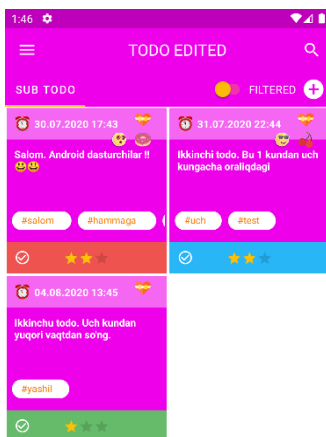


Oynaning pastgi qismidagi maydonga tezkor vazifa uchun matn kiritib yuborish tugmasi bosish bilan vazifa tanlangan ichki ro'yxatga qo'shiladi. Vazifa qo'shish tigmasi bosilgandan so'ng esa yuqoridagi uchinchi oyna ochiladi.



Vazifa qo'shish oynasida vazifa ustida quyidagilarni amalga oshirish mumkin:

- ma'lumot yozish
- vaqt belgilash
- sevimli vazifa qilib belgilash
 - tugallash
 - bekor qilish
 - tag lar qo'shish
- sticker biriktirish
- emoji biriktirish va b.




Ro'yxatni o'zgartirish imkoni ham mavjud.

Filtr yoqilgandan so'ng vazifalardan faqat vaqt belgilanganlari kelish tartibida qoldiriladi.

Nishonlar ma'nosi:


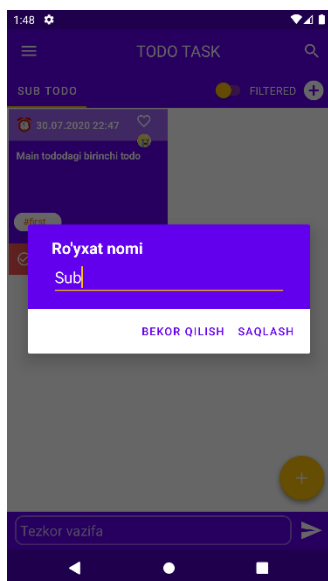
- Qizil – 1 kundan kam muddat qolgan;
- Havorang – 1-3 kungacha oraliqdagi;
- Yashil – 3 kundan ko'p muddat bor vazifalar.



Vaqt o'tgan vazifalar bu oynada ko'rinmaydi. Ularni Outdated bo'limidan toppish mumkin.

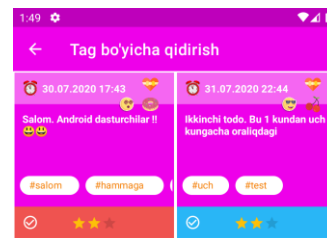
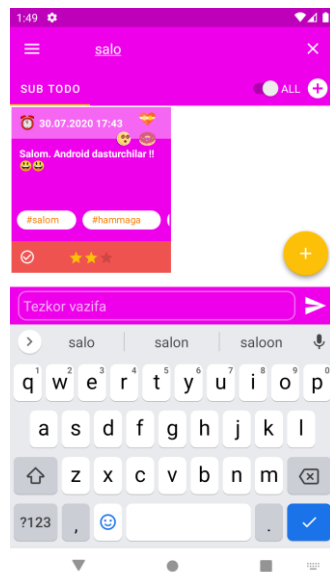
Filtr yoqilgan holatda tezkor qo'shilgan vazifalar Filtr o'chirilgandan so'ng ko'rinadi.

ICHKI RO'YXAT QO'SHISH:



Ro'yxatga ichki ro'yxatlar qo'shish imkoni mavjud.

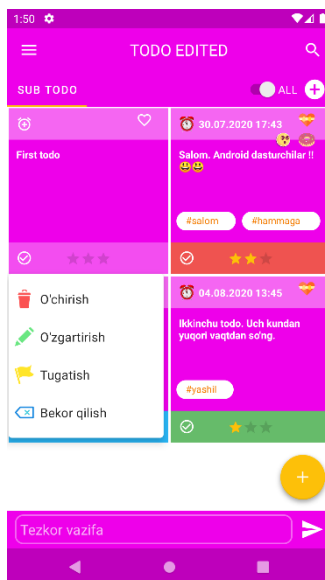
QIDIRUV:



Qidiruv kontent ma'lumoti va tag lar oralab tanlangan ro'yxatning ichki ro'yxati orasida amalga oshiriladi.

Tag bo'yich qidiruv esa tag bosilganda ushbu tag bo'yicha barcha bajarilmagan vazifalar orasida amalga oshiriladi.

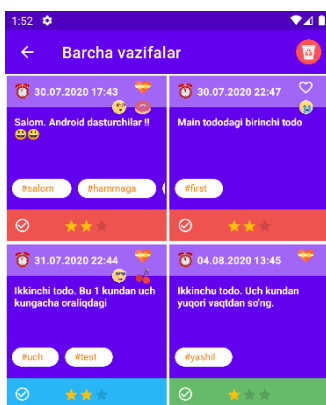
VAZIFA USTIDA AMALLAR:



Quyidagi amallar mavjud:

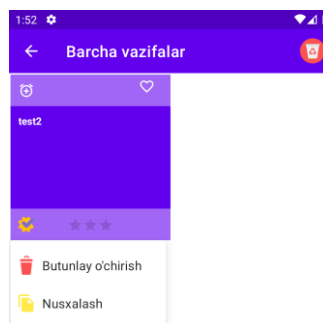

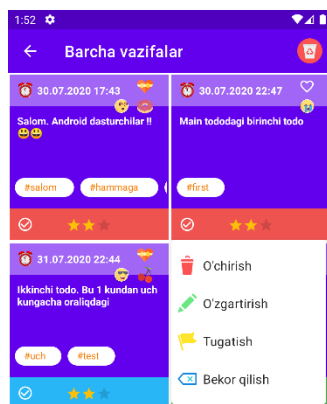

- O'chirish. Bunda o'chirilgan vazifa O'chirilgan vazifalar bo'limiga tushub bu ro'yxatdan o'chiriladi.
- O'zgartirish. Tanlangan vazifa o'zgartirish uchun tayyorlanadi.
- Tugatish. Vazifa tugatilib Done bo'limiga o'tkaziladi.
- Bekor qilish. Vazifa bekor qilinib Canceled bo'limiga o'tkaziladi.

BARCHA VAZIFALAR OYNASI:

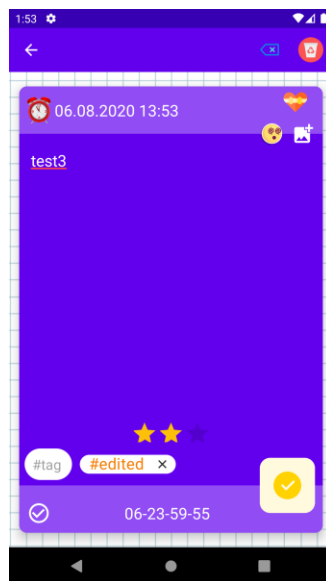
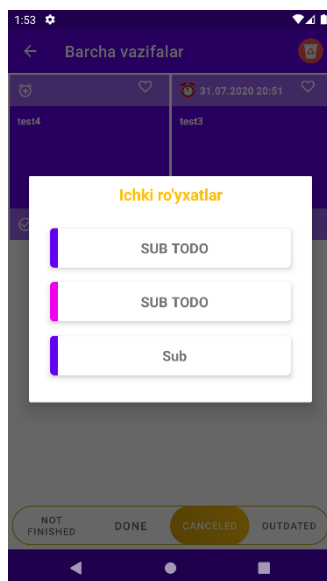


Bu oyna to'rt bo'limdan iborat:

- Not finished. Tugallanmagan barcha vazifalar;
- Done. Bajarilgan vazifalar;
- Canceled. Bekor qilingan vazifalar;
- Outdated. Bajarilmay vaqti o'tgan vazifalar.

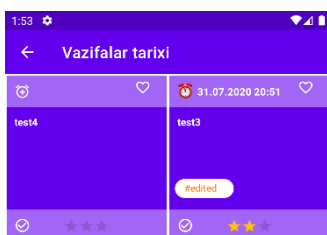


Not finished bo'limidagi vazifalar amallari xuddi ro'yxatning tanlangan ichki ro'yxati vazifasi kabi ishlaydi. Qolgan bo'limlarda esa vazifa o'chirilganda bazadan butunlay o'chiriladi va nusxalash ham mumkin.



Vazifani nusxalash uchun biror bir ichki vazifa tanlanadi va ichki kontent o'zgartirish uchun yuboriladi.

VAZIFALAR TARIXI OYNASI:

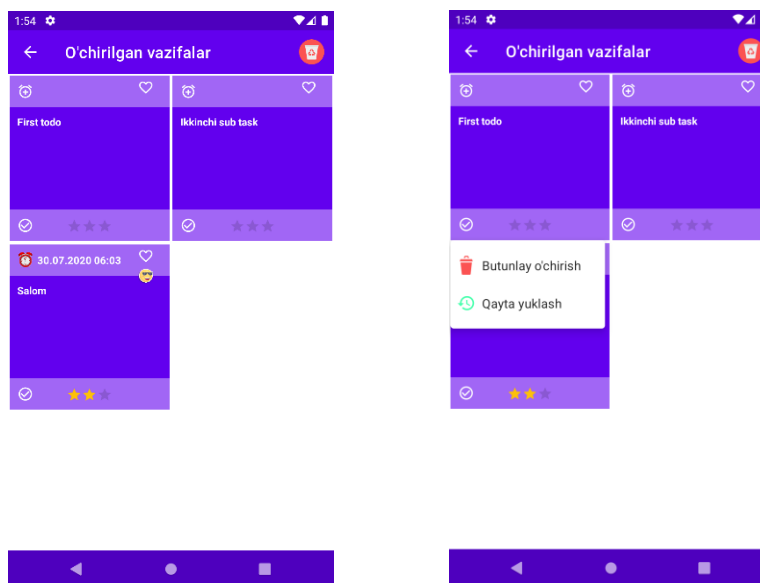


Bu oynada vazifalar quyidagi bo'limlarda chiqadi. Ulani o'zgartirish, ustida biror amal bajarish mumkin emas.

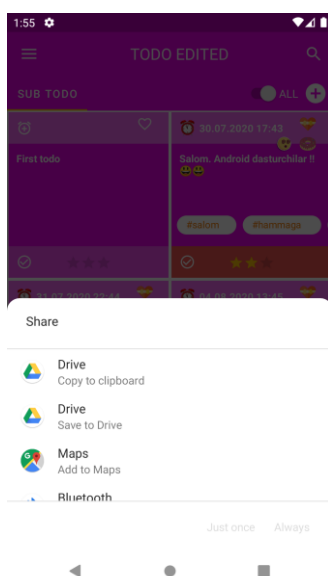
- Done. Bajarilgan vazifalar;
- Canceled. Bekor qilingan vazifalar;
- Outdated. Bajarilmay vaqti o'tgan vazifalar.




O'CHIRILGAN VAZIFALAR OYNASI:




Bu oynada ro'yxatlardan o'chirilgan vazifalar tasvirlanib, ularni butunlay o'chirish yoki qaytarish imkoni mavjud.



Bo'lishish



Foydalanish
yo'riqnomasi



Foydalanish shartlari

DASTURCHI HAQIDA:

Developer: Botirali Kozimov. Bog'lanish uchun:



@botirali_kozimov



@imkozimov.sr