

Registration Guide

For Non-Graduating Students



Semester 2, Academic Year 2020/2021
January 2021

Contents

Overview of Key Scheduled Activities and Timelines	1
<i>Preamble:</i>	<i>3</i>
1. Overseas Travel Declaration (OTD)	3
2. Registration (Part One)	3
3. Change NUSNET Password/Access NUS Email.....	5
4. Financial Matters.....	5
5. Registration (Part Two)	6
5.1 Delivery of the NUS Student Card to Student's Residence	6
5.2 Activation of NUS Student Card	6
6. Academic Matters	7
6.1 Language Module Placement Test.....	7
6.2 Module Administration	7
7. Registrar's Office	9
8. Student Service Centre	9
Annex 1. Information for International Students	10
1. Orientation Briefing for International Students by office of Student Affairs (OSA).....	10
2. Immigration & Checkpoints Authority of Singapore (ICA) – Student's Pass .	10
2.1 Entry Approval by Ministry of Education (MOE).....	10
2.2 Completion of Student's Pass Formalities	11
2.3 Medical Examination	12
2.4 Enquiries.....	12
3. Housing	13
Annex 2. Financial Matters	14
Payment of NUS Miscellaneous Student Fees and Tuition/Research Fees.....	14
Annex 3. Border Control Measures Implemented in Response to COVID-19	16
Annex 4. NUS Campus Map	17
Map of University Town	18



Overview of Key Scheduled Activities and Timelines

Click on the corresponding icon to read more info about this activity, and use this list to stay on track with the respective timelines.



Overseas Travel Declaration (OTD)

- ***MANDATORY*** You can only access this 4 calendar days after receiving the email approval for your submitted photo.



Registration Part One [Between 20 Nov to 25 Dec 2020]

- Access for this is only available after you have submitted your travel plans in the Overseas Travel Declaration (OTD) system, and approval has been received for your photo uploaded according to the criteria [here](#) upon acceptance of admission offer



Change the default NUSNET Password

- To be done 2 DAYS LATER **after** completing Registration Part One
- Change the default NUSNET password before you access NUS systems



Fee Payment

- System will bar student from activation of NUS student card if payment is not made
- To be completed **before** Registration Part Two



Module Registration Exercise [30 Dec 2020 to 29 Jan 2021]

- Please refer to the table for the schedule of Module Registration (ModReg) activities if you need to make changes to your list of allocated modules



Orientation Briefing

- TBC



Registration Part Two


- All students must activate their NUS Student Card immediately via the NUS Education Records System (EduRec), after obtaining the card between 20 Dec 2020 to 21 Jan 2021
- **By Post:** Student card will be delivered to your registered mailing address in Singapore reflected on your student records. For international students staying on campus, you will be able to collect the card at your hostel management office upon check-in.



Completion of Student's Pass formalities at Immigration & Checkpoints Authority of Singapore (ICA)

- For full-time international students only
- To be done within 30 days of arrival into Singapore or by instructional week 2 of the semester
- Offsite Enrolment (OSE) in NUS to complete Student's Pass formalities
Date: 6 to 8 Jan 2021

	<p>Venue: TBC</p> <ul style="list-style-type: none">□ Collection of Student's Pass <p>Date & time: From 18 Jan 2021, 10.00am - 5.00pm (except 12.30pm - 11.30pm)</p> <p>Venue: Student Service Center @ Yusof Ishak House</p>
--	--

 9	<p><u>Start of Instructional Week</u></p> <ul style="list-style-type: none">□ Access LumiNUS for course materials and announcements□ For more information about the NUS academic calendar, please visit this link
---	---

Preamble:

The purpose of this Registration Guide is to highlight the activities significant to the incoming Non-Graduating student for completing the various formalities towards being officially registered as a student of the National University of Singapore (NUS).

If you have any queries, you may write to NGHelp@nus.edu.sg.

1. Overseas Travel Declaration (OTD)

In view of the Coronavirus Disease 2019 (COVID-19) situation, all incoming students **are required to declare their travel plans in the Overseas Travel Declaration (OTD) system** before they can proceed with online Registration (Part One).

Do note that the completion of OTD is mandatory for all incoming students.

Access to the OTD system is only available four days after you have accepted offer and uploaded your photo in the NUS Online Application Portal (myapplications.nus.edu.sg). Please login to the OTD (Applicants) system (myaces.nus.edu.sg/OverseasTravelDecl/applicantLogin) with your NG Application Number (e.g. N000012345) and Password, selecting Student Category "Non-graduating".

2. Registration (Part One)

In Registration (Part One), students are to update their personal particulars, agree to abide by policies which form their Acceptance Record; and complete the Authorisation Requirements (nus.edu.sg/registrar/administrative-policies-procedures/non-graduating/acceptance-record).

You are required to complete Registration (Part One) before you can participate in the Module Registration (ModReg) exercise.

To access the Registration System (myregistration.nus.edu.sg), log in with your NG Application Number (e.g. N000012345) and Password, selecting Student Category (Non-graduating). If you have forgotten any of these login credentials, please access the NUS Online Application Portal (myapplications.nus.edu.sg) and click on the appropriate link.

Access to Registration System is only available after you have submitted your travel plans in the Overseas Travel Declaration (OTD) system. The entire registration process consists of a few steps and will take about 15 minutes.

Figure 1: Screenshot of Registration (Part One)

NUS Student Registration (Part One)

Welcome NNNNNNNNNN NNNNNNNNNN NNNNNN

Information for Students :

You will need approximately 15 minutes to complete Registration (Part One). Please remember to save after every section so that you may log in again if you are unable to complete the whole process in a single session.

Status: Completed Not Completed

Step 1 : Verification / Update of Personal Details

- [Personal Information](#)
- [Addresses](#)
- [Contacts](#)
- [Emergency Contacts](#)

Step 2 : Acceptance Record and Authorisation Requirements

- [Acceptance Record](#)
- [Authorisation Requirements](#)

Step 3 : Confirmation

- [Confirmation of Registration \(Part One\)](#)

Upon completion of Registration (Part One), you will be issued the following:

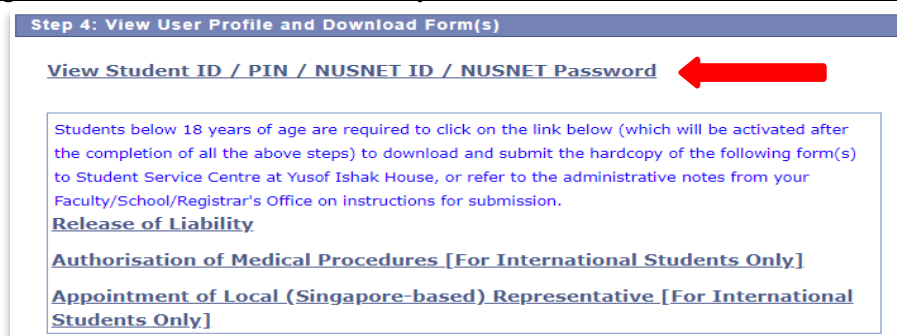
Figure 2: Screenshot of Confirmation Page for Completion of Registration (Part One)

When you click on “View Student ID / PIN / NUSNET ID / NUSNET Password”, you will see the following screen:

Figure 3: Screenshot of Registration (Part One) for Student ID/PIN/NUSNET ID & Password Page

myregistration.nus.edu.sg) before instructional week 3 to retrieve it (see Figure 4). After instructional week 3, you can seek help by sending an email to ITCare@nus.edu.sg, stating your full name and Student ID (e.g. A1234567B), as well as attach a scanned image of your Student Card. You can refer to the [FAQs](#) here for assistance on password issues.' The screenshot also shows various informational text blocks and a 'RETURN TO MAIN MENU' button at the bottom."/>

Figure 4: Screenshot of where to View your Student ID, PIN, NUSNET ID and Password



If you are under 18 years of age at the time of completing Registration (Part One), you must download and print the following forms found at Step 4 (see Figure 4), have your parent/guardian sign the forms, scan and email them to reglinx@nus.edu.sg to complete Registration (Part Two).

- Risk Acknowledgement and Consent – *compulsory for all students*
- Authorisation of Medical Procedures – *compulsory for international students only*
- Appointment of Local (Singapore-based) Representative – *compulsory for international students only*

3. Change NUSNET Password/Access NUS Email

Access to NUS systems will be activated one to two days after completion of Registration (Part One). You are required to change your default NUSNET password via the Password Portal (exchange.nus.edu.sg/passwordportal) before you can access NUS online services such as:

- **Education Records System (EduRec)** (myedurec.nus.edu.sg) This is a single-entry point for students to manage a wide range of student transactions relating to module registration (ModReg), academic, finance and personal information matters.

To help new students navigate **EduRec**, various guides and other useful resources are published at the NUS Student Portal (myportal.nus.edu.sg/studentportal/eservices/allmyedurec.html).

- **LumiNUS** (luminus.nus.edu.sg) is NUS's learning management system. You will be able to view your registered modules, access the course materials and get an integrated view of your tasks and deadlines here.

To access **EduRec** and **LumiNUS**, you will need your NUSNET ID (e.g. E1234567) and changed NUSNET password. When prompt to sign in with your organisational account, use 'nusstu' which is the domain for NUS students, and enter your user ID as e.g. 'nusstu\NUSNET ID'.

- **NUS Email** (outlook.com/u.nus.edu) All students will have an email account at NUS that will be their official point of contact. All communications from the University to students will be via the official email account. As such, you are expected to check this account regularly. You are also expected to be aware of the latest notices/circulars that may be posted on myPortal@NUS (myportal.nus.edu.sg).

Your NUSNET account and NUS email will expire a month from the date of cessation of studies. Please retrieve course syllabus from LumiNUS (applicable for coursework students) and do a backup copy of the files which you have retained in your student email account, if applicable.

4. Financial Matters

Please refer to [Annex 2](#) for detailed information on payment of NUS Miscellaneous Student Fees and Tuition/Research Fees.

5. Registration (Part Two)

To complete Registration (Part Two), you need to activate your NUS Student Card after obtaining it either by post or at the point of collection.

It is mandatory for all students to make payment online for the Miscellaneous Student Fees (MSFs) before they complete Registration (Part Two). There will be no outstanding charges reflected in your account before instructional week 4. You are to enter the amount payable manually for MSFs in the payment page. Instructions on the fee payment can be found in [Annex 2](#).

5.1 Delivery of the NUS Student Card to Student's Residence

To be eligible for this service, students must meet all the following requirements:

- (i) Singapore Citizen or Permanent Resident
- (ii) 18 years of age and above
- (iii) Have completed Registration (Part One) by the stipulated deadline
- (iv) Provided a valid Singapore mailing address during Registration (Part One)

International students staying on campus will be able to collect their NUS Student Card at their respective hostel management office upon check-in.

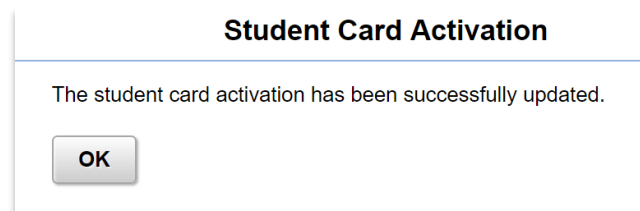
5.2 Activation of NUS Student Card

Upon receipt of your NUS Student Card, you are required to activate it via the Education Records System (EduRec) immediately using your NUSNET ID and password.

Registration (Part Two) is deemed completed only upon activation of your Student Card online.

Please ensure that you see the following screenshot (see Figure 5) for a successful activation. Access to NUS facilities, library and book loans will be activated one day after it is done.

Figure 5: Screenshot after activation of Student Card



6. Academic Matters

6.1 Language Module Placement Test

If you wish to take language module(s) offered by the Centre for Language Studies (CLS), please register for the relevant placement test(s) and note the dates for the tests. For more details, please visit CLS website (<https://fass.nus.edu.sg/cls/news-and-events/#placement-test>) or email clssec@nus.edu.sg to enquire.

6.2 Module Administration

During the regular semester, you are required to read a minimum workload of 12 MCs (approximately three modules) and should not read more than 20 MCs worth of modules (approximately five modules), regardless of whether modules are set to audit or examinable.

You are strongly advised to check the class and examination schedules via NUSMods (nusmods.com) for all the modules you are reading or intend to read, and to ensure there are no clashes in your class/examination schedules.

You can view your registered modules and access the course materials through LumiNUS (luminus.nus.edu.sg) from instructional week 1 of the semester onwards. User guide for the portal can be found in the Help link.

Students will submit requests for additional modules, change of modules, drop modules, as well as select tutorials and labs within ModReg@EduRec. You are encouraged to view the workflow, user guide and ModReg schedule for **Non-Graduating students** at the **ModReg@EduRec website** (nus.edu.sg/ModReg). Dates below may be subjected to change; please refer to the ModReg@EduRec website for the actual dates.

You may add/drop/audit modules according to the following periods:

Activity	Date
Drop Classes <ul style="list-style-type: none"> Drop without Penalty via ModReg@EduRec Drop with a "Withdrawn" (W) grade via ModReg@EduRec Drop with a "Fail" (F) grade[#] via APU form and write to NGHelp@nus.edu.sg <p>To drop current modules set to Audit, please submit a request via the APU form available here (access requires your NUS email and password)</p> <p># Modules dropped with W or F grade are payable for Non-Exchange students. You may refer to the fees published here.</p>	<ul style="list-style-type: none"> 30 Dec 2020 – 24 Jan 2021 25 Jan – 28 Feb 2021 1 Mar 2021 and onwards
Submit Module Requests via ModReg@EduRec myedurec.nus.edu.sg <p>You can submit up to the maximum workload in each request. Please check that you meet module pre-requisites (if any) at NUSMods (nusmods.com)</p>	4 Jan 2021 (12pm) – 5 Jan 2021 (12pm)
Select Tutorials/Labs via ModReg@EduRec	Round 1: 12 Jan 2021 (9am) – 12 Jan 2021 (5pm) Round 2: 14 Jan 2021 (9am) – 14 Jan 2021 (5pm)
Add/Swap Tutorials/Labs via ModReg@EduRec	16 Jan 2021 (9am) – 18 Jan 2021 (12pm)

<p>Set Enrolled Modules to Audit</p> <p>Please submit a request via the APU form available here for further assistance (access requires your NUS email and password).</p> <p>Modules from the following Faculty/Department/Centre CANNOT be done on an audit basis:</p> <ul style="list-style-type: none"> • Building • Business • Computing • Law • Industrial and System Engineering • Industrial Design • Malay Studies • Public Health • Real Estate • South Asian Studies • Southeast Asian Students • Centre for English Language Communication • Centre for Language Studies • University Scholars Programme • English Language (EL) modules from Faculty of Arts and Social Sciences • Geography (GE) modules from Faculty of Arts and Social Sciences (<i>namely GEK2001/SSA2202/GES1003, SSA2215/GES1004</i>) • Life Sciences modules from Faculty of Science • Theatre Studies (TS) modules from Faculty of Arts and Social Sciences • UROPs modules from Faculty of Science (subject to approval from the Department offering the module) <p>Note: Students who are enrolled in modules on Audit basis will only attend lectures and will not be permitted to sit for examinations. Participation in other practical components (including tutorials, laboratory work, fieldwork) will be at the discretion of the respective faculty/department. The module will be assigned an 'AUD' grade and will not be assigned a letter grade.</p> <p>Set Enrolled Modules from Audit to Exam</p> <p>Please submit a request for APU form available here for further assistance (access requires your NUS email and password).</p>	<p>4 Jan – 28 Feb 2021</p>
--	----------------------------

7. Registrar's Office

The Registrar's Office (nus.edu.sg/registrar) coordinates this Registration Exercise. If you need assistance on registration matters, please refer to the Frequently Asked Questions (FAQs) (nus.edu.sg/registrar/prospective-students/non-graduating/faq).

If you require further assistance, you may email or call the Non-Graduating Team as follows:

Email: NGHelp@nus.edu.sg

Telephone: (65) 6516 1476
From 9.00 am – 1.00 pm and 2.00 pm – 5.00 pm
(Mondays to Fridays, except Public Holidays)

8. Student Service Centre

The Student Service Centre (SSC) (nus.edu.sg/osa/contact) serves as a convenient one-stop contact point for you to obtain information and services related to academic or administrative student records, tuition fees and financial matters.

Limited services will be offered in this semester. Students may check the website (<http://www.nus.edu.sg/osa/student-services/ssc>) before visiting the SSC at:

Address: Yusof Ishak House, Level 1
31 Lower Kent Ridge Road
Singapore 119078

Email via portal: askstudentservice.nus.edu.sg

Telephone: (65) 6516 1177
9.00 am – 5.30 pm (Monday to Thursday)
9.00 am – 5.00 pm (Friday)

Information for International Students

1. Orientation Briefing for International Students by office of Student Affairs (OSA)

Details will be confirmed at a later date.

2. Immigration & Checkpoints Authority of Singapore (ICA) – Student's Pass

All international students admitted as Non-Graduating students must hold a valid Student's Pass during the period of study at NUS. Admission is contingent upon successful application of Student's Pass.

To apply for a Student's Pass, NUS Registrar's Office will initiate a registration with ICA on your behalf, following which you will receive an instructional email to submit the application via the Immigration & Checkpoints Authority (ICA) Student's Pass Online Application & Registration (SOLAR) System.

If the application is approved, ICA shall grant the student an IPA letter, which is available for printing via ICA SOLAR system (eservices.ica.gov.sg/solar/index.xhtml) under navigation path: Student Main Menu > Print Outcome Letters. For students from a visa-required country (ica.gov.sg/#/visitor/visitor_entryvisa), the IPA letter also serves as a single-entry visa to enter Singapore.

If you are not issued with an IPA letter, you will not be able to complete the formalities for the issuance of Student's Pass. Therefore, it is important for you to act promptly after receiving the email notification from NUS Registrar's Office to access the SOLAR system.

If you are eventually not successful in their Student's Pass application, your admission offer will be withdrawn, and you will not be able to embark on or continue your studies in NUS.

The IPA letter **cannot** be used in place of the Student's Pass to study in NUS. Upon receipt of the IPA letter, you are advised to read it carefully and prepare the required documents/items for submission to ICA in person to convert your Social Visit Pass to a Student's Pass ([visitor/studentpasscollect](https://ica.gov.sg/#/visitor/studentpasscollect)). Please refer to the next section about completing formalities with ICA.

Note: **Non-Graduating international students** are required to take up at least 12 MCs worth of modules (approximately three modules and includes modules set to 'audit') per semester or pursue full-time research in order to qualify as a full-time student and be issued with a Student's Pass.

2.1 Entry Approval by Ministry of Education (MOE)

In addition to obtaining the Student's Pass or Student's Pass In-principle Approval from the ICA, international students will also need to obtain approval from the Ministry of Education (MOE) before they commence their journey to Singapore. Each application will be assessed by MOE on a case-by-case basis, and approval is not guaranteed.

NUS will apply for your entry approval with MOE on your behalf, based on your travel plans in the Overseas Travel Declaration (OTD) system. Hence, it is important that you declare your travel plans in the OTD system (myaces.nus.edu.sg/OverseasTravelDecl/applicantLogin) and update the OTD system immediately if there are changes, including travel plan cancellations.

Students should not proceed with their trip to Singapore unless they have received the entry approval letter. The MOE entry approval letter, which is valid for two weeks, will be conveyed to your **NUS email account** separately. Students must produce the entry approval letter to airline staff upon check-in at the departure airport, and to the immigration officer upon arrival in Singapore. Students who arrive without an entry approval letter from MOE will not be allowed to enter Singapore and will be required to fly out of Singapore within 48 hours, at their own cost. The In-Principle Approval Letter for the Student's Pass may also be rescinded by ICA.

Students who are granted entry into Singapore are required to comply with the prevailing public health regulations and requirements. **All costs will be borne by students and all payments are to be made prior entry to Singapore.**

IMPORTANT! Given the rapidly changing nature of such requirements, you are strongly recommended to refer to the following resources which will contain the most up to date regulations:

- I. Entry into Singapore via Student's Pass Holder Lane- <https://safetravel.ica.gov.sg/arriving/overview>
- II. Border Control Measures summary table- <https://safetravel.ica.gov.sg/health>

Prior to arrival, students are to submit their health status and recent travel history, as well as personal particulars and contact details via the SG Arrival Card (SGAC) e-Service (icaeservices.ica.gov.sg/sqarrivalcard/).

As part of the Government's contact tracing efforts, students are required to download the Trace Together App (<https://www.tracetoegether.gov.sg/>). The app will be required to access most public spaces in Singapore. Students are to keep the app on their phone for 14 days after their departure and in the event they test positive for COVID-19, they are required to provide the Ministry of Health the data collected by their app.

NUS has prepared a list of Frequently Asked Questions (FAQs) on Entry Approval and Stay Home Notice which you should refer to prior to departure (http://nus.edu.sg/registrar/docs/info/academic-activities/registration/FAQ_for_Entry_Approval.pdf). FAQs may be subject to changes.

Refer to [Annex 3](#) for other useful links related to the border control measures implemented in response to COVID-19.

2.2 Completion of Student's Pass Formalities

ICA has arranged for offsite enrolment (OSE) in NUS for the completion of Student's Pass formalities on the dates below.

Date: 6 – 8 Jan 2021

Venue: TBC

Note: For students who are unable to make it to the offsite enrolment session or hold a visa-required passport and have plans to travel out of Singapore before the Student's Pass issuance date, please make an e-appointment (eservices.ica.gov.sg/libook) before arrival to complete the Student's Pass formalities at the ICA Building in person to get your student's pass issued. Specific instructions can be found on your IPA letter on how to make an e-appointment.

Students are required to prepare and bring the documents/items listed below for submission for completing the formalities. It is your responsibility to go prepared with the necessary documents, pay all fees (processing, issuance and/or Multiple-Journey Visa fees) and complete all the required forms **prior** to attending the appointment.

Documents for Verification and/or Submission	Remarks
1) Recent colour passport-sized photo	Refer to ICA website (ica.gov.sg/common/photo_guidelines) for specific requirements on photo submission. Please do not fold, paste or staple the photo.
2) Disembarkation/Embarkation (D/E) Card or copy of electronic Arrival Card or any valid passes (i.e. STP, LTVP, DP, EP)	The D/E card (enteringanddeparting/disembarkation-embarkation-card) is granted upon entry into Singapore. Student who lose the D/E card will need to prepare a self-written statement for submission to ICA officer.
3) In Principle Approval (IPA) Letter	To be printed from ICA SOLAR system (eservices.ica.gov.sg/solar/index.xhtml) under navigation path: Foreign Student Main Menu > Print Outcome Letters

4)	Original and Photocopy of Passport Particulars Page	
5)	eForm 16	To be printed from ICA SOLAR system (eservices.ica.gov.sg/solar/index.xhtml), duly completed and signed.
6)	ICA Medical Report Form & Original copy of the Laboratory Report	Applicable only if duration of course is more than 6 months. See Section 1.3 for more details.
7)	One copy of the Terms and Condition of Student's Pass (<i>version as at Oct 2015</i>)	<p>To be printed from ICA SOLAR system (eservices.ica.gov.sg/solar/index.xhtml) under navigation path: Foreign Student Main Menu > View Application Status and signed in the presence of ICA officer.</p> <p>Please note that you will need to provide the application ID, e.g. IHL-2020-APP-XXXXXXXX in the space provided on Para 7 of the first page. In addition, students will need to provide the following information on the last page of the Terms and Conditions:</p> <ul style="list-style-type: none"> (i) Singapore Residential Address If unavailable at the point of submission to ICA, please indicate the address of the interim NUS hostel or other interim accommodation under the Residential Address field. (ii) Contact Number If unavailable, please provide instead the email address which you frequently check under the Contact Number field.
ADVISORY: As ICA will be enrolling applicants' iris images, please do not wear coloured, patterned or cosmetic contact lenses. Students are required to remove their glasses/spectacles before capturing of iris images.		

2.3 Medical Examination

All international students who applied for **Student's Pass beyond six months** would have to undergo and pass a medical examination conducted by a qualified medical practitioner either in Singapore or in your home country. You **must** have the completed test results of your medical check **before** you can complete your Student's Pass formalities at ICA.

You are required to bring along ICA's prescribed medical report form (Download from ICA SOLAR system (eservices.ica.gov.sg/solar/index.xhtml) under navigation path: Foreign Student Main Menu > View Application Status) to the medical examination. The endorsed form must be submitted with the relevant laboratory reports. *An official translation of the laboratory reports is required if it is not in the English language.* At the time of submission, the laboratory reports must not be more than three months from the date of issue.

You may also opt to have this medical examination done at the University Health Centre (UHC) (nus.edu.sg/uhc). If you choose to do this, you need to note that the results of the various laboratory tests will only be ready for collection after five working days. It will be your responsibility to plan the timing of your medical examination such as to have all necessary documents in good time for your appointment with ICA.

If you are residing in Singapore on any other long-term immigration passes currently, you are required to undergo the medical examination in Singapore, if the medical examination was done more than two years ago.

The issuance of the Student's Pass is subject to the outcome of a medical examination. Students who fail to fulfill the medical requirements will not be issued with a Student's Pass and your admission of offer will be withdrawn.

2.4 Enquiries

If you have any queries regarding immigration issues and Student's Pass matters, you may refer to ICA's FAQs (va.ecitizen.gov.sg/cfp/customerpages/ICA/explorefaq.aspx). Alternatively, you may write to ica_stp1@ica.gov.sg.

3. Housing

Matters relating to on-campus or off-campus housing can be obtained from the Office of Student Affairs (OSA) website (nus.edu.sg/osa/student-services/hostel-admission/non-graduating). If you have enquiries pertaining to housing, you may write to the Hostel Admission Services (nus.edu.sg/osa/contact).

Financial Matters**Payment of NUS Miscellaneous Student Fees and Tuition/Research Fees**

Fees can be paid online via the Education Records System (EduRec). For further instructions, refer to the guide (nus.edu.sg/registrar/docs/info/prospective-students--non-graduating/Instructions-for-epayment.pdf)

Both Exchange and Non-Exchange students are required to pay the Miscellaneous Student Fees (see table below for breakdown) which comprise the Student Services Fee and Health Service Fee.

Miscellaneous Student Fees help meet part of the costs incurred by the University in providing services to the student community. These services include healthcare for students; facilitating student cultural, social and recreational programmes; and maintaining the internal shuttle bus service, IT network and other campus-wide services.

Please note that rates shown here may be subject to changes from time to time.

Miscellaneous Student Fees (MSF) [MSF = SSF + HSF]	Amount payable (S\$ inclusive of GST)	
	1 Semester	2 Semesters
Student Services Fee (SSF) (Non-Exchange)	76.97	153.94
Student Services Fee (SSF) (Exchange)	63.11	126.22
Health Service Fee (HSF) <i>*SUSEP students are exempted.</i> For details, please refer to nus.edu.sg/uhc/general-health/billing-insurance/insurance-matters	68.35	136.70

If you are admitted as a Non-Exchange coursework student, you are advised to pay the tuition fees after you have confirmed your modules (where applicable) but before the payment due date. Please note that modules set to audit basis and modules dropped with 'W' or 'F' grade will be charged accordingly (see dates for dropping modules on [Page 8](#)).

If you are admitted as a self-funded Non-Exchange research student, you are required to pay the research fees together with the MSFs before completing Registration (Part Two).

The tuition fee and/or research fee are set out as follows:

Non-Exchange Coursework Student – Singapore Citizens or Singapore Permanent Residents (from overseas universities)

	Tuition fee (S\$) per module (per semester)	
	Singapore Citizens	Singapore Permanent Residents
For modules in the following Faculties:		
Arts and Social Sciences	820	1,150
Business	960	1,345
Computing	820	1,150
Design and Environment (Architecture)	885	1,240
Design and Environment (Industrial Design)	820	1,150
Design and Environment (Building, Real Estate)	820	1,150
Engineering	820	1,150
Law	1,265	1,770
Medicine (Nursing)	895	1,255
Music	1,395	2,025
Science (Pharmacy)	905	1,270
Science (except Pharmacy)	820	1,150

Non-Exchange Coursework Student – Other Nationalities

For modules in the following Faculties/Schools	Tuition fee (S\$) per module (per semester)
Arts & Social Sciences	2,985
Design and Environment (Building, Real Estate)	
Business (except MBA)	3,225
Computing	
Design and Environment (Industrial Design)	3,820
Engineering	
Science (except Pharmacy)	
Design and Environment (Architecture)	3,905
Law	3,830
Medicine	
Public Health (graduate modules only)	15,960
Music	12,155
Nursing	3,725
Public Policy	4,416
Science (Pharmacy)	3,810
For modules in the following Programmes/ Residential Colleges/ Teaching Units	Tuition fee (S\$) per module (per semester)
Centre for English Language Communication	2,985
Tembusu College	
Master of Business Administration (MBA)	4,000

Non-Exchange Research Student – All Nationalities

Research Project/Attachment	Research fee (S\$) (per semester or part thereof)
All nationalities	1,250

Fees are to be paid before the stipulated deadline, failing to do so will result in a late fee being imposed. Please refer to the Office of Finance website (nus.edu.sg/finance/students/student-finance-matters.html) for information on the payment deadline as well as modes of payment.

Border Control Measures Implemented in Response to COVID-19

For more information, please refer to the following websites/ pages:

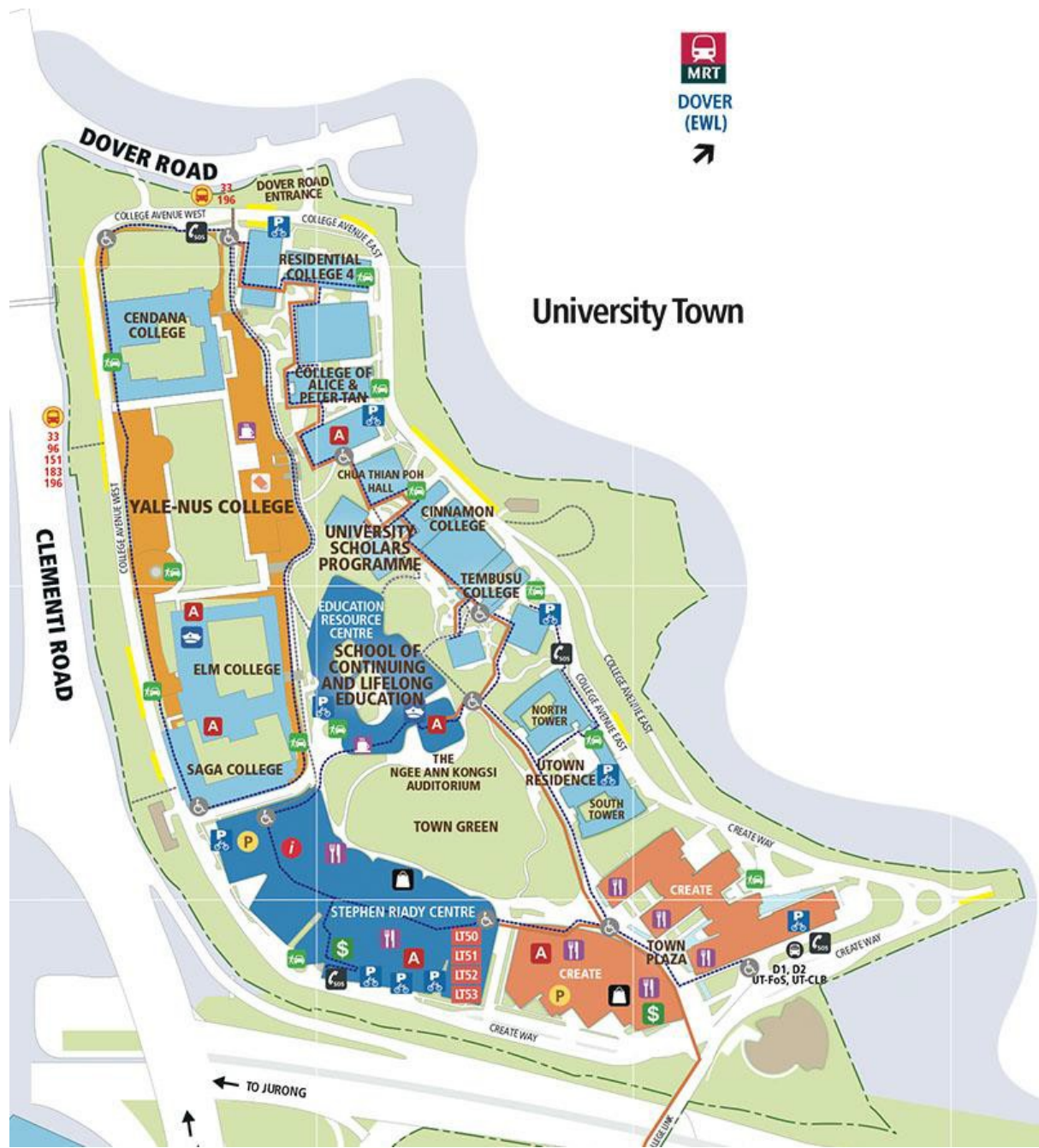
- [MOH Press Release on Updated Measures for Inbound Travellers](#)
- [MOH FAQs on COVID-19](#)
- [ICA's update on Border Control Measures in Response to COVID-19](#)
- [NUS Advisory on COVID-19](#)
- [FAQs on Entry Approval and SHN](#)

NUS Campus Map

The NUS campus map is available online at the NUS website (map.nus.edu.sg/index.php). The locations of the Registrar's Office, University Health Centre and Student Service Centre are indicated below:



Map of University Town



Registrar's Office
National University of Singapore
University Hall
Lee Kong Chian Wing
#UHL-04-01
21 Lower Kent Ridge Road
Singapore 119077

All information accurate as of October 2020