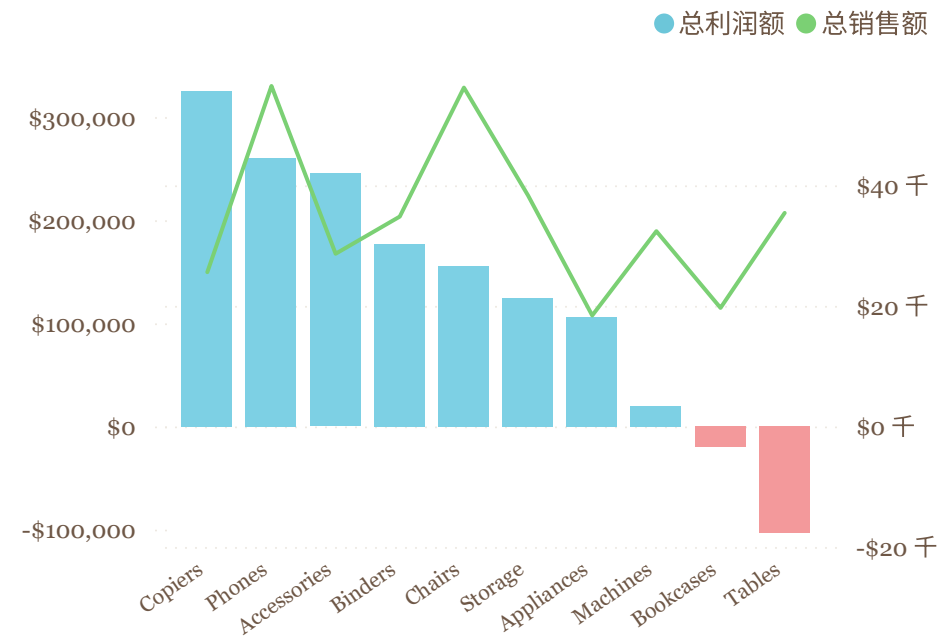
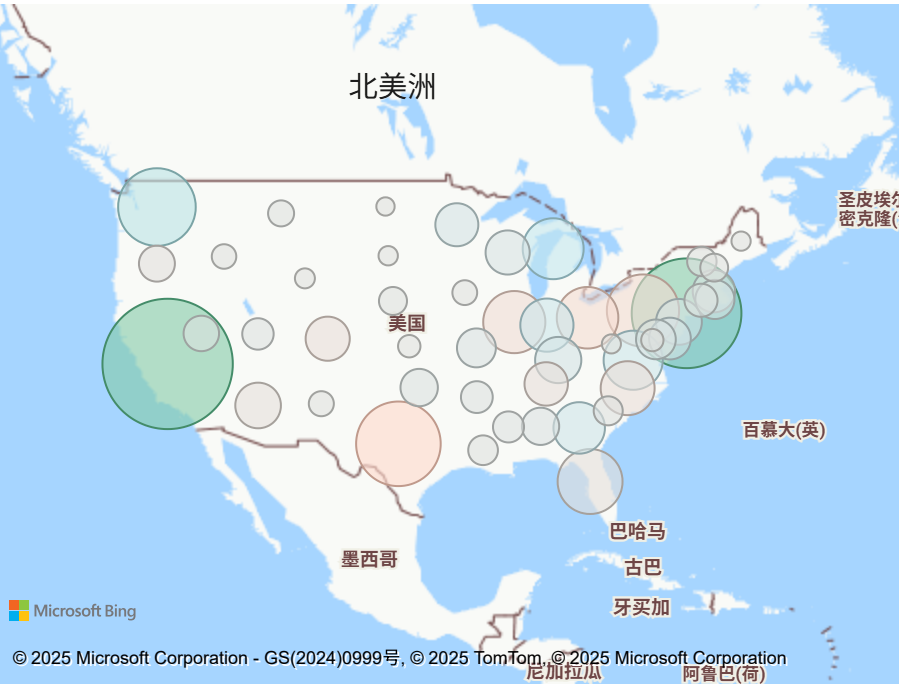


总销售额前10对应商品种类及总利润

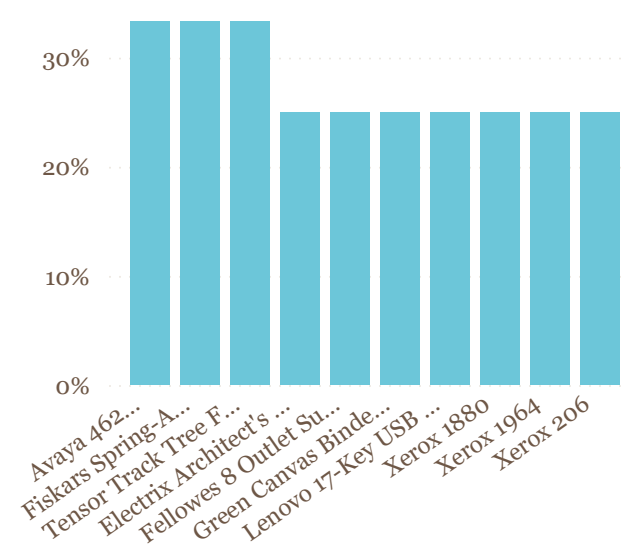


所有 年 所有 月

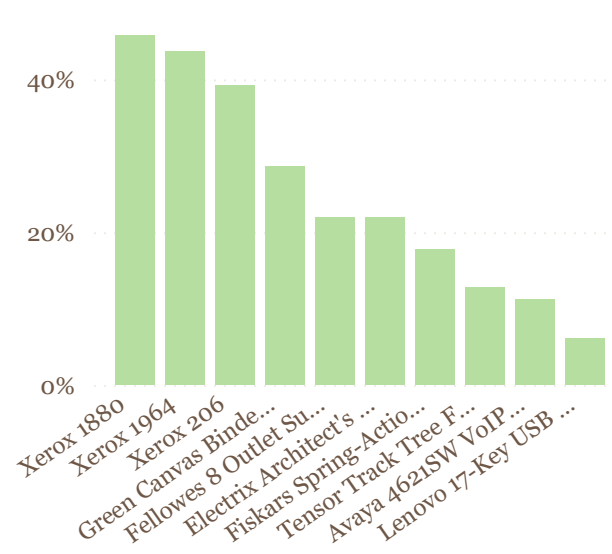
商品种类	总利润额	总销售额
Phones	\$44,516.19	\$330,007.10
Chairs	\$26,590.15	\$328,449.13
Storage	\$21,278.99	\$223,843.59
Tables	-\$17,725.59	\$206,965.68
Binders	\$30,221.64	\$203,412.77
Machines	\$3,384.73	\$189,238.68
Accessories	\$41,936.77	\$167,380.31
Copiers	\$55,617.90	\$149,528.01
Bookcases	-\$3,472.56	\$114,880.05
Appliances	\$18,138.06	\$107,532.14
总计	\$220,486.28	\$2,021,237.46



复购率前十的商品



利润率前十的商品



亏损率前十的商品

