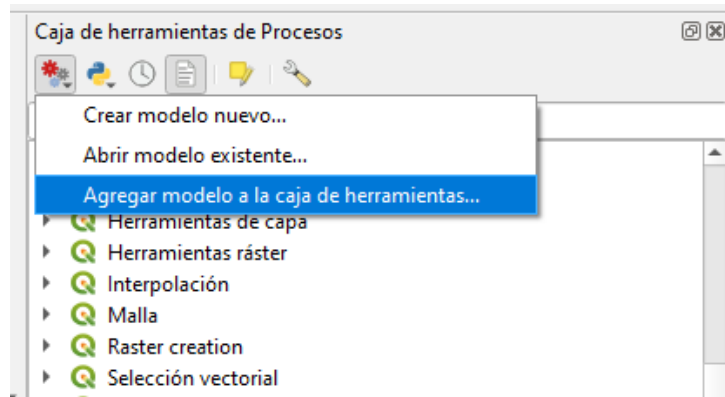
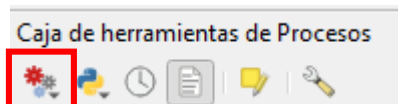
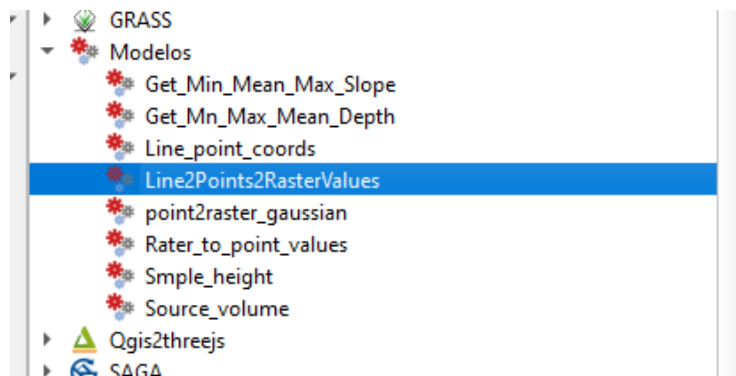


# Add Model to Process Toolbox

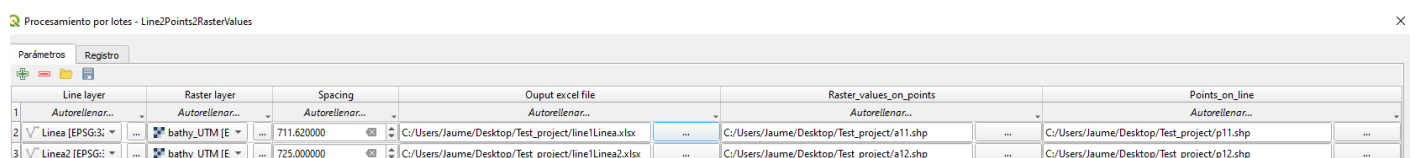
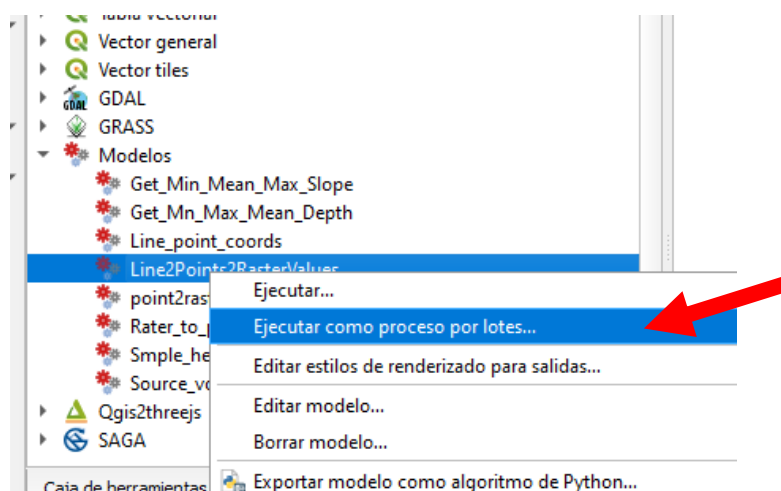


## Run Model

- One process



- Batch process



## Procesamiento por lotes - Line2Points2RasterValues

Parámetros

Registro

+

-

📁

💾

	Line layer		Raster layer	
1	Autorellenar...		Autorellenar...	
2	<div> <div>📄</div> <div>Linea [EPSG:31466]</div> <div>...</div> </div>		<div> <div>📄</div> <div>bathy_UTM [EPSG:31466]</div> <div>...</div> </div>	
3	<div> <div>📄</div> <div>Linea2 [EPSG:31466]</div> <div>...</div> </div>		<div> <div>📄</div> <div>bathy_UTM [EPSG:31466]</div> <div>...</div> </div>	

X

Output excel file					
Output excel file		Raster_values_on_points		Points_on_line	
Autorellenar...		Autorellenar...		Autorellenar...	
C:/Users/Jaume/Desktop/Test_project/line1Linea.xlsx	...	C:/Users/Jaume/Desktop/Test_project/a11.shp	...	C:/Users/Jaume/Desktop/Test_project/p11.shp	...
C:/Users/Jaume/Desktop/Test_project/line1Linea2.xlsx	...	C:/Users/Jaume/Desktop/Test_project/a12.shp	...	C:/Users/Jaume/Desktop/Test_project/p12.shp	...