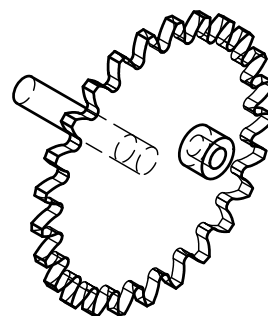
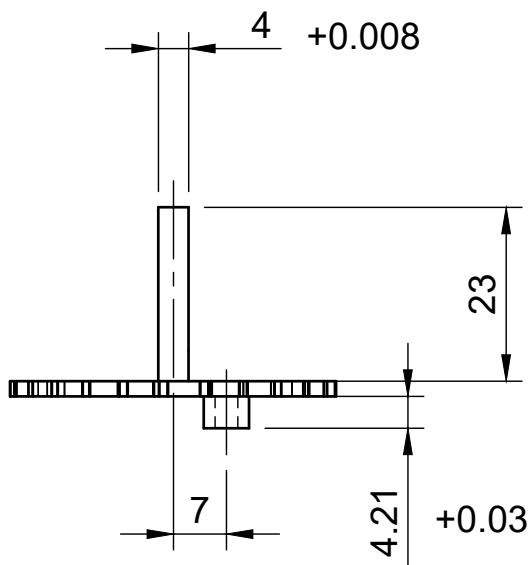
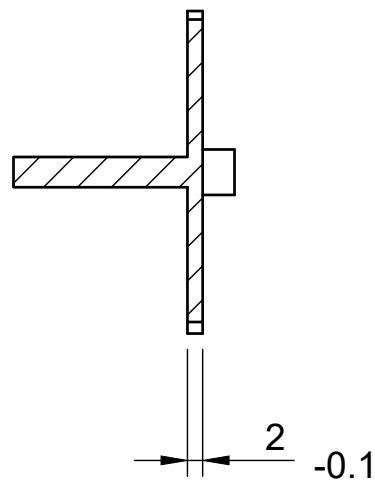


模数 1.6
齿数 25
偏心轴对
着凹陷中
心

A-A (1:1)



Dept.	Technical reference	Created by 勇杭 陈	2023/2/24	Approved by
		Document type	Document status	
		Title chilunzong	DWG No.	
		Rev.	Date of issue	Sheet 1/1