

Source 1

Source 2

IFCNN-MAX

SDNet



MFF-GAN

SwinFusion

U2Fusion

SwinMFF

Waffle house



PSNR=42.86

SSIM=0.99

MSE=3.37

PSNR=36.16

SSIM=0.89

MSE=15.74

PSNR=28.39

SSIM=0.77

MSE=94.20

PSNR=33.89

SSIM=0.82

MSE=26.52

PSNR=27.05

SSIM=0.76

MSE=128.22

PSNR=44.27

SSIM=0.99

MSE=2.43

Baseball



PSNR=38.93

SSIM=0.99

MSE=8.31

PSNR=36.44

SSIM=0.99

MSE=14.75

PSNR=32.99

SSIM=0.98

MSE=32.67

PSNR=34.08

SSIM=0.97

MSE=25.42

PSNR=29.34

SSIM=0.96





MSE=75.72

PSNR=40.33

SSIM=0.99

MSE=6.02

Tennis



PSNR=35.78

SSIM=0.99

MSE=17.17

PSNR=34.88

SSIM=0.98

MSE=21.15

PSNR=31.71

SSIM=0.97

MSE=43.82

PSNR=31.68

SSIM=0.95

MSE=44.07

PSNR=27.72

SSIM=0.92

MSE=109.99

PSNR=36.24

SSIM=0.99

MSE=15.46