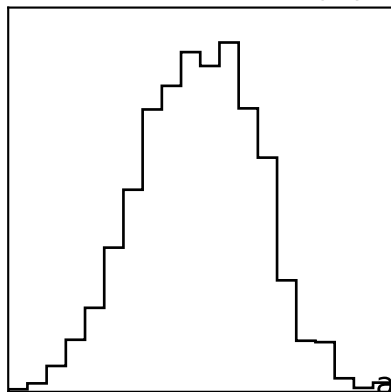
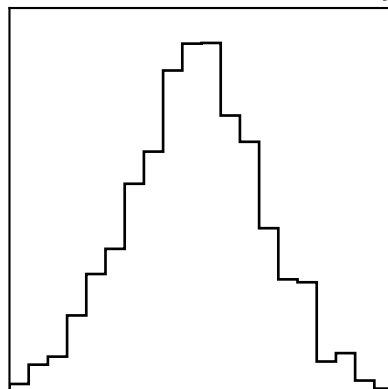
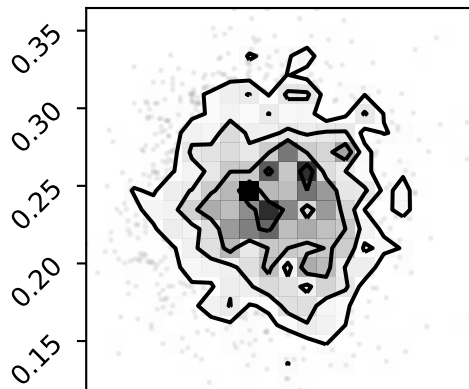


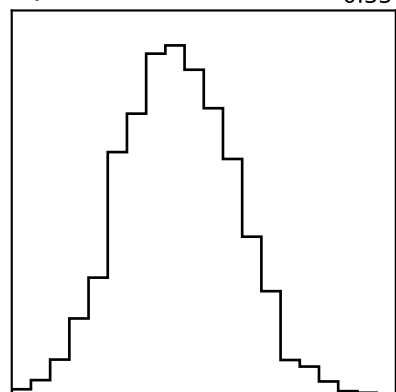
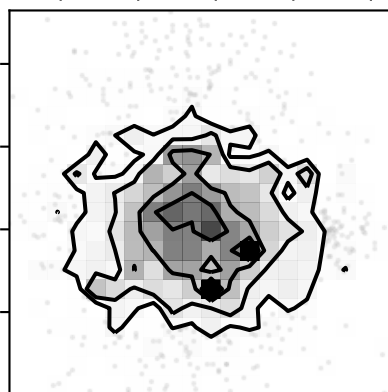
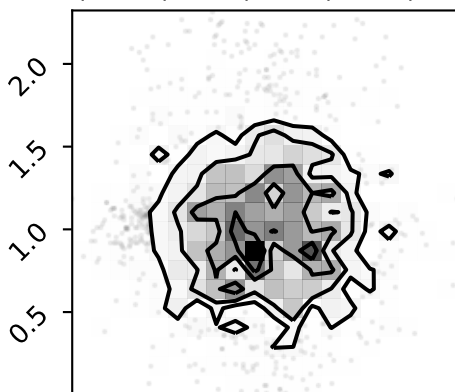
apec1.kT = $4.05^{+0.18}_{-0.19}$



apec1.Abundanc = $0.24^{+0.04}_{-0.04}$



apec1.norm = $1.00^{+0.35}_{-0.33}$



apec1.Abundanc

apec1.norm

3.50 3.75 4.00 4.25 4.50

0.15 0.20 0.25 0.30 0.35

0.5 1.0 1.5 2.0

apec1.kT

apec1.Abundanc

apec1.norm