

Customer Intelligence & Profitability Dashboard

6418

Total Customer

15M

Total Revenue

43K

Total Extra Charges

12K

Refund proceed

Churn_Category

All

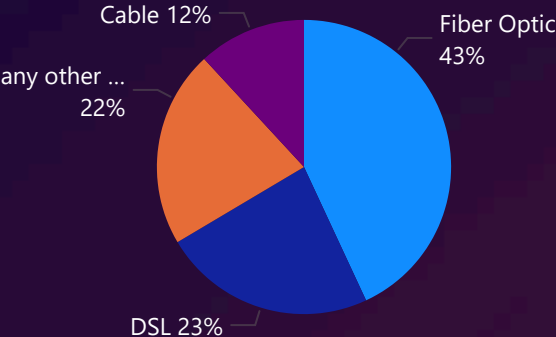
Internet_Type

All

Sum of Total_Charges by Customer_ID

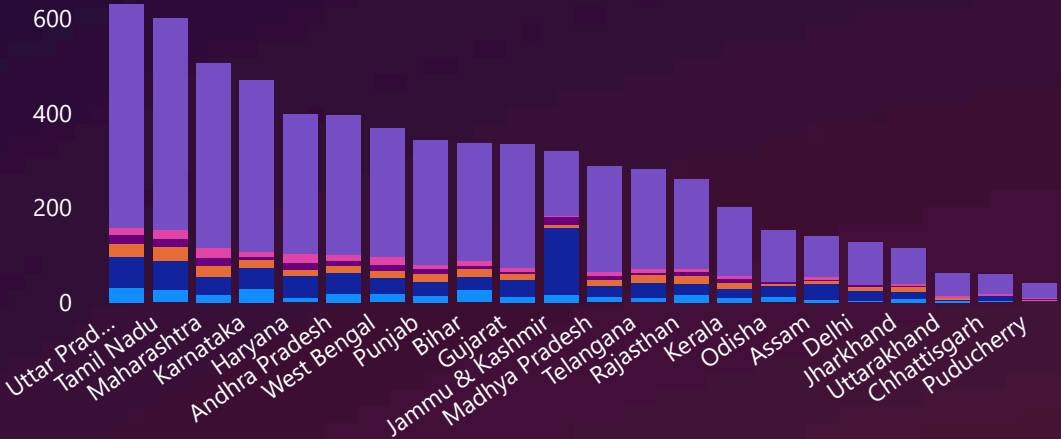


Count of Payment_Method by Internet_Type

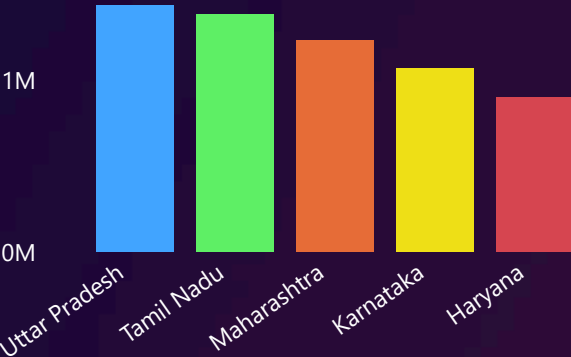


Count of Customer_ID by State and Churn_Category

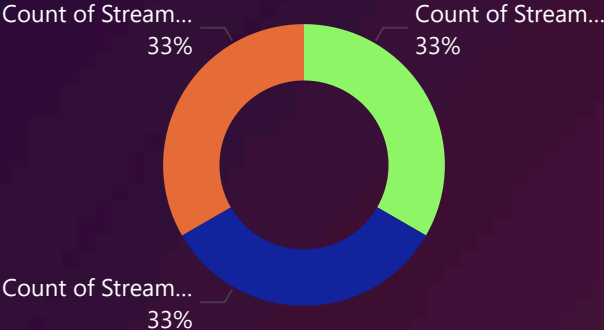
Churn_Category ● Attitude ● Competitor ● Dissatisfacti... ● Other ● Price ● Stayed/n...



Sum of Total_Charges by State



Count of Streaming_Movies, Count of Streaming_Music and Count of Streaming_TV



Count of Customer_ID by Internet_Type and Value_Deal

Value_Deal ● Deal 1 ● Deal 2 ● Deal 3 ● Deal 4 ● Deal 5 ● not mentioned

